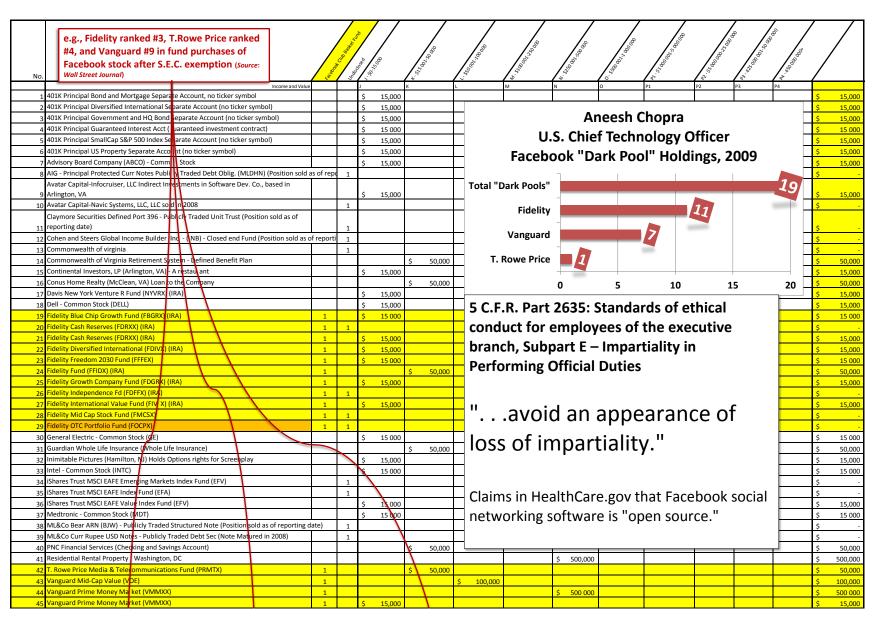
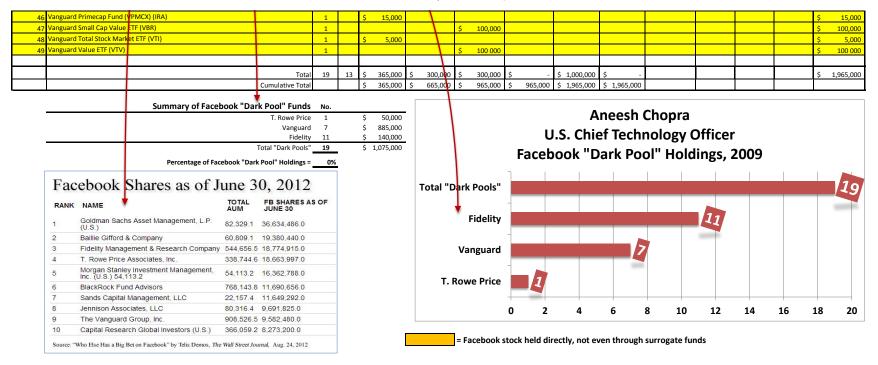
# Aneesh Chopra, U.S. Chief Technology Officer, Financial Disclosure, Facebook "dark pools," 2009

No. of Fund Entries: 19 Value/Income: ≤\$1.1M



# Aneesh Chopra, U.S. Chief Technology Officer, Financial Disclosure, Facebook "dark pools," 2009

No. of Fund Entries: 19 Value/Income: ≤ \$1.1M



# Funds that do not qualify under the "safe harbor" mutual fund exemption from disclosure rule include:

- (1) most IRAs;
- (2) funds that issue regular reports where the judge knows or should know the stocks in his portfolio;
- (3) funds with notoriously public activity (e.g., <u>T. Rowe</u> <u>Price</u> and <u>Fidelity</u> pre-IPO Facebook investing);
- (4) undisclosed purchases of "dark" instruments which conceal activity subject to transparency laws;
- (5) law firm 401(k) retirement accounts;
- (6) funds where stocks are held in the judge's (or spouse) name —"even one share"; and
- (7) funds where there is an appearance of impropriety.

#### **Sources:**

Guide to Judiciary Policy, Ethics & Judicial Conduct, Vol. 2B, Ch. 2, see esp. Section 106, U.S. Courts, United States Department of Justice <a href="http://www.uscourts.gov/uscourts/RulesAndPolicies/conduct/Vol02B-Ch02.pdf">http://www.uscourts.gov/uscourts/RulesAndPolicies/conduct/Vol02B-Ch02.pdf</a>;

#### See also

<a href="https://docs.google.com/file/d/0B2SfG2nEsMfqSVQ4dFUyWGNHS0E/edit">https://docs.google.com/file/d/0B2SfG2nEsMfqSVQ4dFUyWGNHS0E/edit</a> and <a href="http://www.scribd.com/doc/199638078/Guide-to-Judiciary-Policy-Vol-02-Ethics-and-Judicial-Conduct-Part-B-Ethics-Advisory-Opinions-Ch-02-Published-Advisory-Opinions-acesssed-Jan">https://www.scribd.com/doc/199638078/Guide-to-Judiciary-Policy-Vol-02-Ethics-and-Judicial-Conduct-Part-B-Ethics-Advisory-Opinions-Ch-02-Published-Advisory-Opinions-acesssed-Jan</a>.

Dow Jones Reprints: This copy is for your personal, non-commercial use only. To order presentation-ready copies for distribution to your colleagues, clients or customers, use the Order Reprints tool at the bottom of any article or visit www.djreprints.com

• See a sample reprint in PDF

Order a reprint of this article now

# THE WALL STREET JOURNAL.

**TECHNOLOGY** 

# T. Rowe Price Invests in Facebook

By MARY PILON

Updated April 16, 2011 12:01 a.m. ET

Mutual-fund company T. Rowe Price Group Inc. has invested in Facebook Inc., according to recently released filings, underscoring traditional investment vehicles' growing interest in hot technology companies.

T. Rowe invested a total of \$190.5 million in the social-networking giant, paying \$25 a share for stock it distributed across nearly 20 funds, according to the filings. It isn't immediately clear what value that puts on Facebook.

The Baltimore-based mutual-fund company also disclosed an investment of \$71.8 million in Zynga Inc. and a total stake of about \$35.4 million in Angie's List.

T. Rowe has been more aggressive than most of its mutual-fund peers in building exposure to young technology companies. The investments carry extra risk, because the shares aren't yet publicly traded and can be illiquid. Meanwhile, a rush of interest in the companies has pumped up the companies' valuations, even as they disclose little or no financial data.



T. Row e Price has invested millions in Facebook, underscoring traditional investment vehicles' growing interest in hot technology companies. Mary Plon joins digits to discuss.

The investments, however, are a drop in the bucket for T. Rowe, which is trying to manage that risk by keeping the investments to a small percentage of each fund's holdings. None of the funds has even a full percent of its holdings tied up in Facebook, for example. T. Rowe had \$482 billion in assets under management as of the end of 2010.

Investors have been scrambling for a stake in Facebook, which is just seven years old and doesn't publicly report its financial results. In January, Facebook was valued at \$50 billion in a deal that raised \$1.5 billion from investors such as Goldman Sachs Group Inc. and Russian investment firm

Digital Sky Technologies, as well as some of Goldman's non-U.S. clients.T. Rowe has long taken aim at new companies. Its New Horizons Fund, which doesn't currently have a stake in Facebook but has invested in companies like Twitter Inc. and Angie's List, is the third-oldest fund at the firm. Born in 1960, the fund is known for making longer-term investments in companies at their early stages, including early investments in Starbucks Corp. and Wal-Mart Stores Inc. Other T. Rowe funds were early investors in Google Inc. The fund has had a return of 34.67% in the 2010 calendar year, according to Morningstar Inc.

Recent trades on markets that allow investors to buy and sell shares in private companies have put a market value of around \$75 billion on the company.

The Facebook investment complements other tech holdings at the firm, including a 2009 stake in Twitter and an investment in Groupon Inc. made late last year. In 2007, T. Rowe made an initial investment in Ning and in 2010 invested in YouKu.com.

Among the T. Rowe funds now invested in Facebook are the Science & Technology Fund, New America Growth Fund, Media & Telecommunications Fund, as well as broader funds including the Balanced Fund, Global Stock Fund and the Blue Chip Growth Fund. T. Rowe's funds now have a total investment of \$86.8 million in Groupon, \$66.6 million in Twitter and \$114.7 million in YouKu.com, according to the filings.

T. Rowe declined to comment on how the Facebook shares were purchased. A Facebook spokesman declined to comment.

Geoffrey Fowler contributed to this article.

#### **Corrections & Amplifications**

An earlier version of this online article incorrectly said T. Rowe Price invested \$55.4 million in Facebook and \$22 million in Angie's List. The firm invested \$190.5 million and \$35.4 million, respectively, in the two companies.

Write to Mary Pilon at mary pilon@wsj.com

Copyright 2013 Dow Jones & Company, Inc. All Rights Reserved
This copy is for your personal, non-commercial use only. Distribution and use of this material are governed by our Subscriber Agreement and by copyright law. For non-personal use or to order multiple copies, please contact Dow Jones Reprints at 1-800-843-0008 or visit

www.direprints.com



**Business** 

#### Fidelity Invests \$74 Million in Facebook & \$82 Million in Zynga

<u>Gregory Gomer</u> Jun 2nd 2011 at 2:31 pm <u>Facebook</u>, <u>Zynga</u>, <u>Fidelity</u>



According to the <u>Boston Globe this morning</u>, Fidelity Investments made a few large investments in social media during the first quarter of this year. It is reported that William Danoff, the manager of Fidelity's Contrafund - it's biggest and very popular fund - has invested \$74 million in Facebook Class B common shares and \$82 million in Zynga

+1

convertible preferred stock. Danoff has managed the \$80 billion Fidelity Contrafund since September 1990.

In the <u>article</u>, "Vincent Loporchio, a spokesman for Fidelity, said more than 30 of its funds held Facebook shares as of April 30. No fund had more than 0.15 percent of its assets invested in Facebook, said Loporchio, who declined to comment further."

This is certainly no surprise as large funds have been dying to get their hands on the red hot shares of these social media companies, but it does mark a scary trend.

These secondary markets are not regulated at all by the SEC, and most funds have avoided these privately traded stocks for years. These markets can be extremely volatile and guess what is going to the be first to crash, once this said "bubble" we are in either pops or deflates?

I certainly like this move, historically these markets have proven to be extremely valuable leading up to the company's IPO's but again can be very risky. The fund also has a \$5.3 billion stake in Apple Inc. and \$3.8 billion in Google Inc.

Having that said, being a Fidelity alum I have money in the Contrafund and dig the investment.

#### **Related Posts**

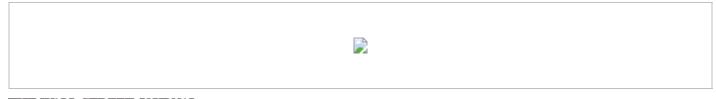


Fidelity Demands Resolution to Nasdaq Trading Glitch

Sam Dwyer

Cloudant Raises \$12 Million Series B for Database-as-a-Service

Walter Frick



#### THE WALL STREET JOURNAL.

WSJ.con

August 24, 2012, 2:18 PM ET

# Who Else Has a Big Bet on Facebook

ByTelis Demos

We <u>reported this morning about the concentration</u> of Facebook stock in the portfolio of one group of investors, several mutual funds operated by Morgan Stanley Asset Management. But that is not where the concentration of Facebook stock ends.



AFP/Getty Images

According to fresh data from Ipreo, which has tallied up the public filings by all investors, a relatively large chunk of Facebook stock just three months after its \$16 billion IPO in May is held by the company's 10 largest institutional investors (that excludes insiders, like CEO Mark Zuckerberg, and the early VC investors, like Accel Partners).

The top 10 "accounts," in banker-speak, represent about 50% of Facebook's institutional ownership, according to lpreo, the capital markets data firm. That tops the 42% concentration for the top 10 institutions for all second quarter tech IPOs three months after they went public. Across more comparable \$1 billion-plus IPOs since 2010, the concentration is even lighter: The top 10 institutional accounts held 32% of those companies' shares.

This data, keep in mind, does not tell us who bought the IPO. That's a closely guarded secret held by the lead underwriters. These figures are based on public disclosures as of June 30. They are at best a proxy for how the IPO was actually distributed.

So who are the biggest betters — by total number of shares, not necessarily by weighting within the fund — on Facebook? Morgan Stanley Asset Management is only the fifth largest holder by that measure, according to lpreo. Above them are Goldman Sachs Asset Management, Baillie Gifford & Company, Fidelity Investments, and T. Rowe Price Group Inc. Rounding out the top 10 are BlackRock Inc., Sands Capital Management LLC, Jennison Associates LLC, The Vanguard Group Inc. and Capital Research Global Advisors Inc.

Some of those investors were big pre-IPO holders. Goldman Sachs famously marketed a fund with pre-IPO Facebook stock to international investors, which accounts for a big chunk of its holdings. T. Rowe Price and Fidelity also bought in before the IPO. The point here is that they all may still be sitting on Facebook stock gains, depending on when exactly they got into the stock.

Others, however, appear to have gotten in primarily via the IPO, or after it began trading. That includes Baillie Gifford, an Edinburgh-based fund management giant that manages assets of £76.0 billion (\$120 billion). They are a sub-advisor to some large fund management families, like Vanguard, but also manage money on behalf of giant pension funds such as the California Public Employees' Retirement System (CALPERS), the New York City Police Pension Fund and the Korea National Pension Service, according to their website. The firm did not return requests for an interview.

Some of the big investors are also there just because they have to be. BlackRock and Vanguard operate many index funds that may have bought Facebook stock solely because it likely will be a member someday of indexes such as the S&P 500 and Nasdaq 100, and is already in indexes such as the Russell 1000.

What speaks loudly are the absences of firms that are typically very big holders of recently IPO'd companies. Citadel Advisors, which bought 17 other second-quarter IPOs according to Ipreo, owned just 167,164 Facebook shares at the end of June. Wellington Management Company LLP and Lord Abbett & Company LLC, which bought 11 second quarter IPOs, both held fewer than 1m shares. For context, Baillie Gifford reported holding 19 million shares.

1       Goldman Sachs Asset Management, L.P. (U.S.)       82,329.1       36,634,486.0         2       Baillie Gifford & Company       60,809.1       19,380,440.0         3       Fidelity Management & Research Company       544,656.5       18,774,915.0         4       T. Rowe Price Associates, Inc.       338,744.6       18,663,997.0         5       Morgan Stanley Investment Management, Inc. (U.S.) 54,113.2       54,113.2       16,362,788.0	NE 30
3 Fidelity Management & Research Company 544,656.5 18,774,915.0 4 T. Rowe Price Associates, Inc. 338,744.6 18,663,997.0	
4 T. Rowe Price Associates, Inc. 338,744.6 18,663,997.0	
5 Morgan Stanley Investment Management, Inc. (U.S.) 54,113.2 54,113.2 16,362,788.0	
6 BlackRock Fund Advisors 768,143.8 11,690,656.0	
7 Sands Capital Management, LLC 22,157.4 11,649,292.0	
8 Jennison Associates, LLC 80,316.4 9,691,825.0	
9 The Vanguard Group, Inc. 908,526.5 9,582,480.0	
10 Capital Research Global Investors (U.S.) 366,059.2 8,273,200.0	

Copyright 2014 Dow Jones & Company, Inc. All Rights Reserved

This copy is for your personal, non-commercial use only. Distr bution and use of this material are governed by our Subscriber Agreement and by copyright law. For non-personal use or to order multiple copies, please contact Dow Jones Reprints at 1-800-843-0008 or visit www.djreprints.com

# Bloomberg

# Fidelity's Danoff Bets on Facebook, Zynga

By Miles Weiss - Jun 1, 2011

William Danoff, the manager of Fidelity Investment's largest stock fund, established a toehold in the social-networking industry during the first quarter by acquiring shares of <u>Facebook</u> Inc. and Zynga Inc.

Danoff's Fidelity Contrafund invested \$74 million in Facebook Class B common shares and \$82 million in Zynga convertible preferred stock, according to a quarterly report the fund filed yesterday with the U.S. Securities and Exchange Commission. Danoff, 50, has managed the \$80 billion Fidelity Contrafund since September 1990.

Fidelity and rivals T. Rowe Price Group Inc. and Capital Group Cos. are snapping up stakes in social-networking companies before they go public, after the mutual-fund industry avoided privately traded stocks for years. Boston-based Fidelity and Baltimore's T. Rowe Price may recognize an opportunity as a growing percentage of clients access their fund holdings through Facebook, said <u>Geoff Bobroff</u>, a fund consultant in <u>East Greenwich</u>, <u>Rhode Island</u>.

"We are seeing more of these fund companies embrace and adopt social media as something they are providing to their shareholders," Bobroff said today in an interview. "It's somewhat logical they would think there is value."

<u>Vincent Loporchio</u>, a spokesman for Fidelity, said more than 30 of its funds held Facebook shares as of April 30. No fund had more than 0.15 percent of its assets invested in Facebook, according to Loporchio, who declined to comment further.

#### T. Rowe, American

T. Rowe Price reported in April that 19 of its mutual funds invested at least \$191 million during the first quarter in Facebook, the <u>Palo Alto</u>, California-based owner of the world's most popular social-networking website. American Funds Growth Fund of America, a \$168 billion stock fund overseen by Los Angeles-based Capital Group, invested \$66.5 million on Feb. 18 in Zynga, the largest maker of games on Facebook, according to an April 29 filing.

Fidelity Contrafund (FCNTX) averaged annual gains of 7 percent over the past 10 years to beat 99

percent of its large-capitalization growth stock peers, according to Chicago-based research firm Morningstar Inc.

Danoft's fund aims to invest in stocks whose value hasn't been fully recognized by the public. At the end of last year, it had about 33 percent of net assets in information technology shares, including a \$5.3 billion stake in Apple Inc. (AAPL) and \$3.8 billion in Google Inc.

The fund acquired 2.97 million Facebook shares during the first quarter for about \$25 each, the same price T. Rowe Price reported paying, according to yesterday's filing. Facebook in January said it had raised \$1.5 billion from investors led by <u>Goldman Sachs Group Inc. (GS)</u>, placing a \$50 billion valuation on the closely held business at the time.

Convertible Preferred Shares

Fidelity Contrafund also bought its Zynga convertible preferred stock on Feb. 18, according to yesterday's filing. Zynga held talks in February with T. Rowe Price and Fidelity about selling shares at a price that implied the company's market value was close to \$10 billion, two people familiar with the situation said at the time.

Facebook and Zynga last year laid the groundwork for initial public offerings by imposing fees on employees who sell their shares. Zynga may file for an IPO by the end of June, a person familiar with the plans said last week.

To contact the reporter on this story: Miles Weiss in Washington at <a href="mweiss@bloomberg.net">mweiss@bloomberg.net</a>

To contact the editor responsible for this story: Christian Baumgaertel at cbaumgaertel@bloomberg.net

®2014 BLOOMBERG L.P. ALL RIGHTS RESERVED.



About Us Social Responsibility Customer Service

Mv Accounts

**Mutual Funds** 

Retirement | Planning & Research

Products & Services

Search T. Rowe Price

Specialist

Search

Home / Mutual Funds

#### **Mutual Fund Prospectuses & Shareholder Reports**





#### ▶ Open an Account

800-638-5660

Call an Investment Guidance

Find a Form

Download a Prospectus

Visit an Investor Center

**Mutual Funds** 

Prospectuses & Reports Portfolio Holdings Proxy Voting Records Money Funds Monthly

Portfolio Holdings

All T. Rowe Price mutual funds are offered by prospectus only. Mutual fund prospectuses include investment objectives, risks, fees, expenses, and other information that you should read and consider carefully before investing

T. Rowe Price mutual funds issue a report every six months according to its fiscal-year schedule. In each mutual fund report, the fund manager discusses the general market environment, explains the investment decisions made during the reporting period, and presents an outlook for the economy and the financial markets. These reports are intended for shareholders and others who have reviewed the mutual fund's prospectus.

You can also obtain a free copy of the prospectus or the mutual fund report by calling us toll free at 1-800-541-8803.

Expand all / Collapse all

**Domestic Stock Fund Prospectuses & Reports** T

**International Fund Prospectuses & Reports** 4

**Domestic Bond Fund Prospectuses & Reports** -

Money Market Fund Prospectuses & Reports ⋾

Asset Allocation Fund Prospectuses & Reports •

Each of the investment products (including the T. Rowe Price mutual funds) or services referred to in the T. Rowe Price Web site may be offered only to persons in the United States. This Web site should not be considered a solicitation or offering of any investment products or services to investors residing outside the United States.

Site Map Privacy Policy Terms of Use Legal Information Other T. Rowe Price Sites [+] Feedback [ > You Tube Copyright 2014, T. Rowe Price Investment Services, Inc., Distributor. All rights reserved.



Invest With Confidence®

Print Fidelity.com

#### Mutual Funds and Taxes

Distributions from mutual funds occur for several different reasons and are subject to differing tax rates. Many mutual funds bundle most of their payouts into single, net distributions at the end of each year.

Whenever a mutual fund company passes earnings and other payouts to shareholders, it's known as a distribution. The major distribution for most funds comes at the end of each year, when net amounts are calculated—capital gains and other earnings minus the expenses of running the funds.

It's up to you to report mutual fund transactions on your tax return, as well as pay the appropriate taxes on each type of fund income.

#### Distributions and your taxes

If you hold shares in a taxable account, you are required to pay taxes on mutual fund distributions, whether the distributions are paid out in cash or reinvested in additional shares. The funds report distributions to shareholders on IRS Form 1099-DIV after the end of each calendar year.

For any time during the year you bought or sold shares in a mutual fund, you must report the transaction on your tax return and pay tax on any gains and dividends. Additionally, as an owner of the shares in the fund, you must report and potentially pay taxes on transactions conducted by the fund, that is, whenever the fund sells securities.

If you move between mutual funds at the same company, it may not feel like you received your money back and then reinvested it; however, the transactions are treated like any other sales and purchases, and so you must report them and pay taxes on any gains.

For federal tax purposes, ordinary income is generally taxed at higher rates than qualified dividends and long-term capital gains. The chart below illustrates how each type of mutual fund income is taxed.

## Mutual funds in retirement and college savings accounts

Certain accounts, such as individual retirement and college savings accounts, are tax-advantaged. If you have mutual funds in these types of accounts, you pay taxes only when earnings or pre-tax contributions are withdrawn. This information will usually be reported on Form 1099-R.

Type of distribution	Definition	Federal income tax treatment
Long-term capital gains	Net gains from the sale of shares held for more than one year; may include some distributions received from investments held by the fund	Subject to the capital gains rates, usually lower than the ordinary income tax rates
Short-term capital gains	Net gains from the sale of shares held for one year or less	May be treated as ordinary dividends, thus taxable at ordinary income tax rates
Qualified dividends	Dividends from common stock of domestic corporations and qualifying foreign corporations	Normally taxed as long-term capital gains (subject to certain holding period and hedging restrictions)
Ordinary or non-qualified dividends	Investment income earned by the fund from interest and non-qualified dividends minus expenses; often used as a blanket term that includes all taxable income except long-term capital gains.	Taxable at ordinary income tax rates
Tax-exempt interest	Some or all interest on certain bonds, usually state or local municipal bonds, designated as tax-exempt	Not taxable for federal tax purposes; may be subject to state and/or local taxes, depending on your resident state and the type of bonds purchased
Taxable interest	Interest on fixed-income securities	Taxable at ordinary income tax rates
Federal interest	Interest on federal debt instruments	Taxable at ordinary federal income tax rates, but exempt from state income tax
Required distributions	Non-investment income required to be distributed by the fund (such as foreign currency gains that are taxed as ordinary income when distributed)	Taxed as ordinary income
Return of capital	A portion of your invested principal returned to you	Not taxable

#### When there is no distribution

If a mutual fund does not have any capital gains, dividends, or other payouts, no distribution may occur. There may also be a non-taxable distribution. Shareholders will not be required to pay taxes if the fund

"My funds are doing great—I must owe a lot in taxes."

1 of 3 1/14/2014 9:59 AM

SF278 (Rev. 03/2000)

5 C.F.R Part 2634

#### Executive Branch Personnel PUBLIC FINANCIAL DISCLOSURE REPORT

Form Approved: OMB No. 3209-6001

U.S. Office of Government Ethics Date of Appointment, Candidacy, Election Reporting Status. Calendar Year Termination Date (If Appli-Fee for Late Filing cable | (Month, Day, Year). or Nomination (Month, Day, Year) Incumbent Covered by Report New Entrant, Nominee. Termination Any individual who is required to Check x or Candidate Filer file this report and does so more than appropriate boxes) 30 days after the date the report is Last Name First Name and Middle Initial required to be filed, or, if an extension-Reporting Individual's Name is granted, more than 30 days after the Chopra Aneesh last day of the filing extension period Title of Position Department-or-Agency (If Applicable) shall be subject to a \$200 fee. Chief Technology Officer (Associate Director for Position for Which Filing Office of Science and Technology Policy Technology) Reporting Periods Address (Number, Street, City, State, and ZIP Code) Telephone No. (Include Area Code) Incumbents: The reporting period is Location of Present Office the preceding calendar year except 804-692-2557 1111 East Broad Street #4076, Richmond, VA 23219 (or forwarding address) Part II of Schedule C and Part I of Schedule D where you must also Position(s) Held with the Federal True of Position(s) and Date(s) Held include the filing year up to the date Government During the Preceding . . you file Part II of Schedule D is not 12 Months (If Not Same as Above) applicable. Termination Filers: The reporting Name of Congressional Committee Considering Nomington Do You Intend to Create a Qualified Diversified Trust?: • Presidential Nominees Subject to period begins at the end of the period Senate Confirmation covered by your previous filing and ends Commerce, Science & Transportation at the date of termination. Part II Committee . of Schedule D is not applicable. Cerulication Date (Moulh, Day, Year) Signature of Reporting Individual CERTIFY that the statements I have Nominees, New Entrants and made on this form and all attached Candidates for President and Vice schedules are true, complete and correct President: to the best of my knowledge. Schedule A .- The reporting period for Signature of Other Reviewer income (BLOCK C) is the preceding Date (Month, Day, Year calendar year and the current calendar Other Review year up to the date of filing. Value (If desired by assets as of any date you choose that is within 31 days of the date of filing. agency) Signature of Designated Agency Ethics Official/Reviewing Official Agency Ethics Official's Opinion Date (Month, Day, Year) Schedule B-Not applicable. On the basis of information contained in this report. I conclude that the filer is Schedule C. Part I (Liabilities)in compliance with applicable laws and The reporting period is the preceding regulations (subject to any comments calendar year and the current calendar in the box below). year up to any date you choose that is within 31 days of the date of filing. Signature Office of Government Ethics-Use Only Schedule C. Part II (Agreements or Arrangements) - Show any agreements Comments of Reviewing Officials (If additional space is required use the reverse side of this sheet or arrangements as of the date of filing. (Check box if filing extension granted & indicate number of days Schedule D-The reporting period is the preceding two calendar years and the current calendar year up to the date of filing. Agency Use Only OCE Use Only (Check box if comments are continued on the reverse side) 4 2009

SF278 (Rev.	03/2000)
SCER Part	2634

U.S. Office of Government Ethics Reporting Individual's Name Page Number SCHEDULE A 2 Aneesh Chopra Assets and Income Valuation of Assets Income: type and amount. If "None (or less than \$201)" is checked, no at close of other entry is needed in Block C for that item. reporting period - BLOCK B BLOCK A BLOCK C For you, your spease, and dependent children, Amount Type report each asset held for investment or the production of income which had a fair market value exceeding \$1,000 at the close of the reporting period, or which generated more than \$200 Other Date Excepted investment Fund in income during the reporting period, together Income (Mo., Day. \$1,000,001 - \$ 5,000,000 with such income. Yr.) \$1,000,001 - \$5,000,000 (Specify \$100,000.51.000,000 Type & \$250,001 - \$500,000 Rent and Royalnes For yourself, also report the source and actual \$50,001 - \$100,000 Only if Actual Over \$50,000,000 None (or less than \$50,001 - \$100,000 Over \$1,000,000\* \$15,000 Over \$1,000.000 amount of earned income exceeding \$200 (other Excepted Trust Amount) Honoraria. Oualified Trust Capital Gams Over \$5,000,000 \$2.501 - \$5,000 \$1,001 - \$2,500 than from the U.S. Government). For your spouse, \$201 - \$1,000\$5,000,001 report the source but not the amount of carned Dividends income of more than \$1,000 (except report the actual acount of any honoraria over \$200 of your spouse). None Central Airlines Common Examples Doe Jones & Smith, Hometown, State Kempstone Equity Fund IRA: Heartland 500 Index Fund Vanguard Prime Money Market (VMMXX) X Vanguard Total Stock Market ETF (VTI) Х Vanguard Value ETF (VTV) Avatar Capital-Navic Systems, LLC X LLC Sold in 2008 Vanguard Mid-Cap Value (VOE) X Vanguard Small Cap Value ETF (VBR) Х This category applies only if the asset/income is solely that of the filer's spouse or dependent children. If the asset/income is either that of the filer or jointly held by the filer with the spouse or dependent.

children, mark the other higher categories of value, as appropriate.

SF278 (Rev. 03/2000)	
5 C.F.R Part 2634	

TIC	Office	of Cons	eminen!	Grant Contract

Reporting Individual's Name  Aneesh Chopra		DULE A continued	Page Number
Paris Communication Communicat	7-11:	Jse only if needed)	<u> </u>
Assets and Income	Valuation of Assets at close of reporting period BLOCK B	Income: type and amount. If "None (or less than \$201) other entry is needed in Block C for that item.  BLOCK C	
None	\$15,001 - \$15,000 \$15,001 - \$15,000 \$250,001 - \$100,000 \$250,001 - \$260,000 \$250,001 - \$500,000 \$250,001 - \$500,000 \$250,001 - \$500,000 \$1,000,001 - \$25,000,000 \$5,000,001 - \$25,000,000 \$5,000,001 - \$25,000,000	Excepted Trust  Qualified Trust  Qualified Trust  Dividends.  Reni and Royalites  Reni and Royalites  Reni and Royalites  Reni and Royalites  S201. \$1,000  \$2,501. \$2,500  \$2,501. \$2,500  \$2,501. \$2,500  \$2,501. \$1,000,000  \$1,000,001. \$1,000,000  \$1,000,001. \$1,000,000  \$1,000,001. \$1,000,000	Other Date Income (Mo Day (Specify Yr.) Type & Actual Only if Amount) Honoraris
Corus Home Realty (McLean, VA) Loan to the Company	X 17 17 17 17 17 17 17 17 17 17 17 17 17	X	
PNC Financial Services (Checking, Savings Account)	X	X	
Residential Rental Property - Washington, DC	X		
TRowePrice Media & Telecommuni- -cations Fund (PRMTX)	×	X X X	
IRA: Fidelity Fund (FFIDX)	×	X X X	
Guardian Whole Life Insurance (Whole Life Insurance)	×	x	
7 Inimitable Pictures (Hamilton, NJ) Holds Options rights for Screenplay	X	X	
IRA: Fidelity Freedom 2030 Fund (FFFEX)	X	X X X	
IRA: Fidelity Growth Company Fund (FDGRX)	X	X	

Prior Editions Cannot be Used.

mark the other higher categories of value, as appropriate.

SF278 (Rev. 03/2000) 5 C.F.R Part 2634

11	5	Office of Government Fiblics	

л

Rep	porting Individual's Name						,				•	3/17		וחי	m i	<u> </u>	۸ ۸	on	H~,		1.										Page Number		
An	eesh Chopra	•		. ?							Ċ	<b>3</b> C)						ede		- '							·		-	. * •		4	
	1000				-	,						-	-(0	73C	OIII.	y II	·	CUC	<u>u)</u>	_							_		·	7			
																П.					_		_							_			ar II
٠.	Assets and Income				. 1	/ali			of A		S																	han	\$20	1)"	is checked, no	٠.	
									se of g peri						:	-19	othe	ren	try is	0.000	edec	d in B	lock	C to	or th	tal it	: <b>ח</b> ז.					-	٠.
	-BLOCK A	-	-	٠.	n s	10			g peri CK B	uu .		· ·	-			-  -								51.4	001/								
	-BBOCK A -	-	200	-	1000	- 16	155	LUC.	CO A	Zie.	et.	95500		2021	. 16	Slar		T	_	11	-		_	_	OCK						<del></del>	<del></del>	
_		- 50	100	.		1000					8			1	1000	羉	- 1	Typ	e	STR.	183	123	16250		MAIN!	ount	1484	-	16022	4	·. ·	┨.	, 1 to 4 j
		090		5						300			1.6	65-165 50-166	1. 10	羅		STATE OF	1935				KC200									- 17	
		200	1	5	THE P	1		-		: 500	1		- :	層					- 18	(2)		-	题			100					Other		Date
-		3548	6			Peth St		- 1			0	00		H					- 18	器		100				- 100		:		1	income		(Mo., Day,
:	w.c**	1000	2	-	2000	- 1			9	1	8	0,0	2				1			42017	3 8							-47	00		(Specify	-1	(r.)
		- 000	\$ 1			0	90	8	ě,	19	- \$25,000,000	0.0	0	ner	- 1 m			les	- 1	4	2					0	8		0,0	1.	Type & Actual	: 1:	Λ-Ι
٠.		8098		8	0	0,0	20	9	8	3	25	\$5	8	esto	ist	St		18				0	0	8	8	8	8	8	5,00	8	Amount)		Only if Honoraria
		- 60	None (or less than \$1,001)	\$1,001 - \$15,000	\$15,001 - \$50,000	\$50,001:-\$100,000	\$100,001 - \$250,000	\$250,001 - \$500,000	\$500,001-\$1,000,000	Cyer \$1,000,000 T.	-	\$25,000,001 - \$50,000,000	Over \$50,000,000	Excepted Investment Fund	Excepted Trust	Qualified Trust	-	Rent and Roya	100	Vora (or locathers	3 15	\$1,001 - \$2,500	\$2,501 \$5,000	\$5,001 - \$15,000	\$15,001 \$50,000	\$50,001 - \$100,000	\$100,001 - \$1,000,000	Over \$1,000,000*	\$1,000,001 - \$5,000,000	Over \$5,000,000	-	1	
-		9-900	NO.	8			0	11		5 1	\$5,000,001	00	50,0	ed	ਰ	8	Dividends	DO.	. 3		trone (or ress	\$2	\$5	\$1	5	57		8	Ę	8		. 1	
•		THEY	e e	100	8	8	0,0	0,0	0,	1 5	00	8	₩.	ept	ept		de	13	Interest	B .		5	100	0.1	00	100	8	*	00	4		+	
	1.		S .	51,0	15	920	210	25	8	5	55.0	25	Ove	5xc	Exc	ğ	Div	Sen	P P	3	5	0,1	2,5	5,0	5,	50	8	ve	0,	76			
	None	- 2						*			100				7					1	100	9	4	49	4	· 65	*	0	9	.0			
		CODE	题·		100	-		- 20		122	-	翻		题		홿	-	經路	- 100	4	- 2	Si	腦	1	200	3					102114	1	
1	IDA EU-lie I	9,000	题.		1	100	A310 253	1		277				쮎	NA.			PENERAL SERVICES	300 300 90		2333		题	1		8250	<b>33</b>		繼				
	IRA: Fidelity International Value Func (FIVLX)	962698		X		200	鬱	13	<b>E</b>	155				X	9007	變			100	麗 /			22	3		1						1	
2	(FIVA)	9.0	992 778	- 1	SEAR.	-1	5000 5000	-6	(1)(2) (2)(2)	187	3	HARRY MARKET	-	地 他 也也	- 5	96	-	CORE	23	版	- 27	班	500 400	15	PARTY.	- 1	2010 2010 2010		個学化 校社会	-	-	+	
7.0	IRA: Sparian US Equity Index	2080		X		100		1000				が終		Х	85		X			×		X		1		75.91							
	Investor Class Fund (FUSEX)	9041	2010	Target.		100				900 1500 1500				臟	2	*			景		ŝ	瀬		245		1000			聯				
3		0.000	200	Children		20		2648		100 100 100		- 14 TO		鼮	1000				1000			5	STATE OF		T-1/17	Ce St	础				Passive	$\neg$	
	Continental Investors, LP (Arlington, V	A)	題	X		200	00112 00112 00113	200.00		懸	Di di	70724		200	100									100		2000					income		
_	- A restaurant	2	NAME OF THE PERSON	- 1	10000	2	(C)	-	STATE OF THE PARTY	400	61	MEH		480	- 9	250	-	255	自	(0)	300	127	EEOE	-	強調	- 1		-	(525g)	_	\$3,500.00	-	
4	iShares Trust MSCI EAFE Index Fund	1000	Y	1		6		A CORD			4			X	25/92		x		100			X		1									
	(EFA)	29992				0,000				题					2019		^									100							
5		400	震	-	350		110			372	25	HT.GVR			199	爾			9	HAT.	麗	10	1			120	100		1000	_	,	_	
	iShares Trust MSCI Emerging Markets	5 99	X	9				100		器				X	25,52	疆	X		100	#		X	1			100							
-	Index Fund (EEM)	97.0	46	- 1	1772	3	NO.C.	9	200	200 200 200 200 200 200 200 200 200 200	5		Н		381		_		- 8	(13) (4)			発数	-	翻	100	349					_	
ß	IShares Trust MSCI EAFE Value Index	3530		1000	ESC.	0240		10.43							1950		x		100					1		24/0		-	#E				
	Index (EFV)	, and the		E.		1430		1						^			^		200		8			1000		3500							
7		0000			Siri-Siri	6		- 5		950	2	1544		数据	59		-	用经	90	端	100	- Mil.	5150 5150 5150			3	ADMAN TO THE PERSON NAMED IN COLUMN	-		-		$\dashv$	
	Advisory Board Company (ABCO)	0.00		X		100		247		222		Print in		200	No.				100	1	图			6160		949			場は				
	-Common stock	2502	100	-				101	100	577		073		700	100	腦			100	1	907 100	33	激發	1		1	變		野	_			
ġ	IDA Vanayard Bair - Maray	ANGE A	器.	,		1		STATE	27	# CO.	100			X	2884				3335	1			(B)	1		777			D.Y			T	
	RA: Vanguard Prime Money Market Fund (VMMXX)	99206	2	X		7557		1000		1000	1898			X	2000				1000	<b>a</b> >	1	111	200	1	74	N.C. STATE	(H)						
9	INTERNET FUND (AINTMAN)	29	218	- 13		9	2000) 2000)	_B	2023 2023	130	3	ARREST A	-	的数 经验	18	2527A	-	1000 1000 1000 1000 1000 1000 1000 100	345 198	133	10	(CA)	AGE S	- 2	ARREST MILITAR	51	2000 2000	-	(\$400) 8550#			+	
*	IRA: Fidelity Cash Reserves(FDRXX)	2	X	1		5775	201	200	1	1172	25.5			X	19500	1			225		( )			100		2550			然語				
		orapo		1	72	100		1	44.4	類	100			地路	1,000	100 100 100 100 100 100 100 100 100 100		200 to	が	120	器	新	272	-		100							
4	This category applies only if the asset/incom	ne is so	iely I	thai	of the	he fi	ler's	spo	use o	r dep	ende	nt ch	ildre	n. If	the a	ssei	/inc	ome i	is eit	her t	hat	of the	filer	or jo	intiy	held	by t	he fi	ler v	vith	the spouse or dep	ende	nt children,

Prior Editions Cannot be Used.

mark the other higher categories of value, as appropriate.

SF278 (Rev. 03/2000) S C F R Part 2634

, B

> /	"L'K!	JUL 40.	34	
110	non	** **	Assemman!	Ella Cont

Re	porting Individual's Name										S	CF	414	וכו:	UL.	E,	Αd	on:	tin	ne	ď											P	age Number			_
Ar	eesh Chopra			-	٠.						•				onl						· <del>-</del> ,													5		
		7 2	0.0	. 5.	1. 9	٠,		_			(1)	_	-1		Ų.Z							ĮŽ.												_		_
	Assets and Income					a repo	tion t clo riing BLOC	se o g pe	riod	-		-							e: ty itry i						C fo		at i			1 \$21	01)"	" is	checked, no			
H		231	Ė	- Care		10.00					17.4							Ty	pe	Т					The Real Property lies	_	oup	t				-		**(		_
	None	None (or less than \$1,001)	\$1,001 - \$15,000	\$15,001 - \$50,000	\$50,001 - \$100,000	\$100,001 - \$250,000	\$250,001 - \$500,000	\$500,001 - \$1,000,000	Over \$1,000.000 *	\$1,000,001 - \$15,000,000	\$5,000,001 - \$25,000,000	\$25,000,001 - \$50,000,000	Over \$50,000,000	Excepted Investment Fund	Excepted Trust	Qualified Trust	Dividends	Rent and Royalties			None (or less than \$201)	\$201-\$1,000	\$1,001 - \$2,500	\$2,501 \$5,000	AND STATES OF STATES OF STATES	\$15,001 - \$50,000		\$100,001 - \$1,000,000	Over \$1,000,000*	\$1,000.001 - \$5,000.000	Over \$5,000,000	200000000000000000000000000000000000000	Other Income (Specify Type & Actual Amount)		Date (Mo. Day, Yr.) Only if Honoraria	
1	  RA: IShares Trust MSCI EAFE Value   Index Fund (EFV)		x											X			x		TOTAL STREET	X	500000000000000000000000000000000000000	X	240000		NASCHER !					が開発			·			
2	Avatar Capital-Infocrulser, LLC indirect investment in Software Dev. Co., based in Arlington, VA		х																XIII, SACOR		X		S4367979686		0.0000000000000000000000000000000000000											
3	Avatar Capital-eLaunchpad, LLC indirect investment in Tech incubator based in Atlanta, Georgia	-1	x	1000															3656416531	HINE THE	X		Contractoria	<b>海藤藤</b>	THE PROPERTY.								÷			
4	IRA: Fidelity Blue Chip Growth Fund (FBGRX)		×	STATE OF STA										×					SANGE CONTRACTOR	Katalan	X		Sections		CITY SPECIAL						200200000000000000000000000000000000000					
5	401K: Principal Bond and Mortgage Separate Account - (No ticker Symbol)		x											×					711712		X		の子を含みを行る		ACCOUNTS CONTRACT						100000000000000000000000000000000000000					
S	(guaranteed investment contract)	CI.	×	SECTION.															the state of the s		X		97555555		Property Care						100 Table 100					
7 S			x	******										×		1249			100 Carlotte		X		TO STORY THE ST		House States											
ُنْ ا	(NYVRX)		x	<b>基度</b>										×							X		Salandarata)		Phenomenon										_	
S	symbol)		×				100000							×					04454049		X	The state of the s	N. W. Charles Co.		N. S.						100000000000000000000000000000000000000					
	This category applies only if the asset/income rk the other higher categories of value, as app			at of	the	filer'	s spo	suse	or de	epen	den	chi	ldre	n. I	fthe	2226	ะปาก	оте	is ci	her	that	of t	ne fi	ler o	r joi	intly	helo	l by	the f	iler	with	the	e spouse or de	pend	lent children.	١,

SF278 (Rav. 03/2000	7
5 C.F.R Part 2634	

110	DIETAL	Covernment	Cablas

Re	porting Individual's Name								-		S	CE	Œ	DI	JL.	E	A c	on	tin	ue	ď											Page	e Nur	nieu:	6			
An	neesh Chopra		- ,							٠.			·(U	se	onl	y ii	f ne	ede	d)										_	÷					v			
·	A A A A A A A A A A A A A A A A A A A	-	-							- 1						_			<del>-</del> 1	,	VI.					1						- 17	r , red	4: +2-	w., .			
はなっている。	Assets and Income					ıs ogs	noi clos ring	se of	f	ets									e: ry itry i					ck (		tha	t ite		an.	\$20	1)"	is cl	ieck	ed, r	10			200
	, None	None (or less than \$1,001)	\$1,001 - \$15,000	\$15,001 - \$50,000	\$50,001 - \$100,000	\$100,001-\$250,000	\$250,001 - \$500,000	\$500,001:\$1,000,000	Over \$1,000.000 *	\$1,000,001 - \$.5,000,000	\$5,000,001 - \$25,000,000	\$25,000,001 - \$50,000,000	Over \$50,000,000	Excepted Investment Fund	Excepted Trust	Qualified Trust	Dividends	Rent and Royalties	NOTES STORY OF STREET	15	None (or less than \$201)	000 14 100 to	\$1,001 - \$2,000	\$5.001 615.000		231	000,000 t- \$100,000	2100,000,1-8-1,000,000	Over \$1,000,000*	\$1,000,001 - \$5,000,000	Over \$5,000,000		Inc (Sp T)	Other come secify roc & chial nount)	-	(M	Date to: Day, Yr.) Only if lonoraria	•
1 S	401K: Principal SmallCap S&P 600		X		-	944	TO THE PERSON NAMED IN		Contract section (Contract)		- Control Control			×		1					×		CHARLES AND			が確認なる	HIS PARKETS											-
2			x	5 2 2			The Street and The		0.0000000000000000000000000000000000000		SCHOOL STATE			X					SECEL \$ 15.00 FE		x		NEWSKIE	TOTAL STATE OF	中华 经共和								,					_
3 S	401K; Principal Diversified International Separate Account - (no ticker symbol)		x				100000000000000000000000000000000000000		The state of the s		No. of Control of Cont			X					334256253	Helical	X		No. of the last	経過など			25 CONTRACTOR OF THE PERSON NAMED AND ADDRESS OF THE PERSON NA											
4	IRA: Fidelity Diversified International Fund (FDIVX)		x				The second second		STATE		A PROCESSION AND A PROPERTY OF			X					The Control of the Co		×		対数数数	33559999		100	知此民							2 (274 D) (174 D) (174 D)			202	
5	Deil - Common Stock (DELL)		x						Collegement	经验证	- Charleston				10.000	telos para			はははない	経過に	X	2000年	<b>建始结排</b>	をはんの活用			2000年度											
6	General Electric - Common Stock (GE)	2000年	х				VIANCETYPE		Acres 20 400		TOTAL PROPERTY.					A.740.			APPROVED TO	経過の	X		HERESTERN IN	FIRSTER	100 March 1970		は別を収め								•			
7	Intel - Common Stock (INTC)	翻提	x				OCCUPATION OF		Digital dispersion		603050000000000000000000000000000000000			155 C. T.		4			NACOUSTINE STATE		X		<b>通過時間</b>		SECTION AND ADDRESS.		37.013.014											
8	IRA: Fidelity Mid Cap Stock Fund (FMCSX)	X		超過			The second second		N. P. S.		BOSDBOOK SON			X					100000000000000000000000000000000000000		X		FEST NOT BE		September 1	SEC. 1997	対は経済											
8	IRA: Fidelity Independence Fd (FDFFX)	X					Section Control		Artelion, months		Shrahmashra			X		1			1255000000	÷ Contraction	X		1986	1000000	\$14.00 Mg		完成などは											
*	This category applies only if the asset/income is	solei	y tha	at of	the f	filer's	s spo	use c	or de	pen	den i	chil	drer	1. 11	<b>T</b> the	2566	Vinc	ome	is ei	her	that	of th	e fil	er or	Join	tly h	cld t	by th	e fi	er w	vith (	the s	pous	e 01 /	depen	dent	children	_

SP278 (Rov. 03/2000)

5 C.P.R Part 2634 U.S. Office of Government States Reporting Individual's Name Page Number SCHEDULE A continued 7 Aneesh Choora (Use only if needed) Valuation of Assets Income: type and amount. If "None (or less than \$201)" is checked, no Assets and Income at close of other entry is needed in Block C for that item. reporting period BLOCK A BLOCK B BLOCK C Amount Other Date \$25,000,000 - \$50,000 000 Income (Mo., Day. \$5,000,001 - \$25,000,000 (Specify Yr.) Typa & \$100,001 \$250,000 \$250,001 - \$500,000 \$100,001 - \$1,000,0 Over \$1,000 000 P None (or less than Actual Only if \$50,001 - \$100,000 \$15,001 SSU,000 Over \$1,000,000\* \$1,001 - \$15,000 Excepted Trust Capital Gains \$5,001 - \$15,000 Over \$5,000,000 Amount) Honoraria \$1,001 - \$2,500 None Meditronic - Common Stock (MDT) X IRA: Fidelity OTC Portfolio Fund (FOCPX) IRA: Fidality Cash Reserv. (FDRXX) X 4 Claymore Securities Defined Port 398 -Publiciv Traded Unit Trust (Position sold as of Reporting date) 5 Cohen and Steers Global income Bullder, inc. - (INB) - Closed end Fund (Position sold as of Reporting date) 6 AIG - Principal Protected Curr Notes Publicly Traded Debt Oblig. (MLDHN) (Position Sold as of reporting date) 7 ML&Co Curr Hupse USD Notes - Publicly Traded Debt Sec (Note Matured In 2008) 8 ML&Co Bear ARN (BJW) Publicly Traded Structured Note Position sold as of reporting date) Salary Commonwealth of Virginia Through 04/09 8201.080.00 This category applies only if the asset/income is solely that of the filer's spouse or dependent children. If the asset/income is either that of the filer or jointly held by the filer with the spouse or dependent children,

Prio. Editions Cannot be Used.

mark the other higher dategories of value, as appropriate.

SF278 (Rev. 03/2000) 5 C.F.R Part 2634

114	Office	A DE CO	NUMBER OF	ant Eth	dee

Reporting Individual's Name	SCHEDULE A continued	Page Number
Aneesh Chopra	(Use only if needed)	
per process and		
Assets and Income	Valuation of Assets at close of reporting period  Lincome: type and amount. If "None (or less than \$201)" other entry is needed in Block C for that item.	is checked, no
BLOCK A	BLOCK B BLOCK C Type Amount	
None	\$1,001 - \$15,000 \$1,001 - \$15,000 \$1,001 - \$15,000 \$250,001 - \$100,000 \$250,001 - \$100,000 \$250,001 - \$100,000 \$250,001 - \$1,000,000 \$250,001 - \$1,000,000 \$250,001 - \$1,000,000 \$250,000,001 - \$25,000,000 \$25,000,001 - \$25,000,000 \$25,000,001 - \$25,000,000 \$25,000,001 - \$25,000 \$25,001 - \$15,000 \$2,500 - \$15,000 \$2,500 - \$15,000 \$2,500 - \$15,000 \$2,500 - \$15,000 \$2,500 - \$15,000 \$2,500 - \$15,000 \$2,500 - \$15,000 \$2,500 - \$15,000 \$2,500 - \$15,000,000 \$2,500 - \$15,000,000 \$2,500 - \$15,000,000 \$2,500 - \$15,000,000 \$2,500 - \$15,000,000 \$2,500 - \$15,000,000 \$2,500 - \$15,000,000 \$2,500 - \$15,000,000 \$2,500 - \$15,000,000 \$2,500 - \$15,000,000 \$2,500 - \$15,000,000 \$2,500 - \$15,000,000 \$2,500 - \$15,000,000 \$2,500 - \$1,000,000	Other Income (Mo., Day, Yr.) Type & Actual Amount)  Other Date (Mo., Day, Yr.)  Type & Only if Honoraria
Commonwealth of Virginia Retirement     System - Defined Benefit Plan	X Z X	
2		
3		
4		
5		
8		
7		
9		
* This category applies only if the asset/income is mark the other higher categories of value, as appro	solely that of the filer's spouse or dependent children. If the asset/income is either that of the filer or jointly held by the filer with trials.	the spouse or dependent children,

SP 278 (Rev. 03/2000)

- 5 C.F.R Part 2634

LLS Office of Foregramms Februs

Π

Do not Complete Schedule B if you are a new entrant, nominee, Vice Presidential or Presidential Candidate

Reporting Individual's Name  SCHEDULE.	<b>B</b>			g Sabari Paga Sa Baran	721				Page Num	ber	•	
Part I: Transactions					None			信告性.			1 1 1 1 2 2 2 2 2 2 2 2 2 2 2 2 2 2 2 2	
Report any purchase, sale, or exchange by you, your spouse, or dependent children during the reporting period of any real personal residence; or a transaction solely between you.		Transaction.		ir.	S	Amount of Transaction (x)						
property, stocks, bonds, commodity futures, and other securities when the amount of the transaction exceeded \$1,000. Include transactions that resulted in a loss. Do not certificate of divestiture from OOE.	Purchase		Exchange	Date (Mo. Day, Yr.)	1	\$15,001 -	\$50,001	\$250,000	000,000	000,000	000,000	ificate of stiture
Identification of Assets	- B	Salo	, and		\$15	\$15	\$10	S S S S	15 0 15	85,68	3 9 8	diye.
Example: Centrol Alchines Common	X	$\vdash$		2/1/99	100		(X)		-0/55	20.5	20-7	95112
	1		47		- A		4.7			Y = 14		
2	- 4				71		i int	**** ( F		50.5	9/2	
3					47		Q.		44.0	No.	100	
4	1		in.		12.3		194	6.73	15-14	Jaio A	7	
5	107 10		-1.		4.7.		- 1	2	No.	2		
Part II: Gifts, Reimbursements, and Travel Expenses  For you, your spouse and dependent children, report the source; a brief description, and the value of. (1) gifts (such as tangible items, transportation, lodging, food, or entertainment) received from one source totaling more than \$260; and (2) travel-related cash reimbursements received from one source totaling more than \$260. For conflicts analysis, it is helpful to indicate a basis for receipt, such as personal friend, agency approval under 5 U.S.C. § 4:11 or other statutory authority; etc. Por travel-related gifts and reimbursements, include travel innerary, dates, and the nature of expenses provided: Exclude anything given to you by  Source (Name and Address)  Examples: Natl Assa. of Rock Collectors, NY, NY  Airline ticket, hotel room & meals incident to national conference 6/1:  Frank Jones, San Francisco, CA  Leather briefcase (personal friend)	recei inder the d total for o Bri 5/99 (pe	ved fi cende onor: value ther e	rom ton	clatives; in their relations. All dences All dences All dences are sources as a second sions.	eccive ionshi so, for ce, ex	ed by y ip to y purpo clude	your sp ou; or isses of items v	ouse or depe provided as aggregating	on with officendent child personal hos gifts to deteor less. See	totally pitality at mine the	as	
2 3					-							
5												

Prior Editions Cannot Be Used.

SF 278 (Rev. 03/2000) 5 C.F.R Part 2634 U.S. Office of Government Ethics

Reporting Individual's Name	AND THE PROPERTY OF THE PROPER	1911 - N. 11 11 11 11 11 11 11 11 11 11 11 11 11	(Secretar)	÷ 7	5.2.25	7-17	HS.		ç		Page N	השמחוו	_		
Aneesh Chopra	SCHED	ULE C			¥1.45					1.1	99554		9		
										5,	100	Secretifica:		· ·	300
Part I: Liabilities	igusta julija i sama kaju iz jedana sa sama		54.5		377	and the	G.A.,			1.54	4.1			11	
Report liabilities over \$10,000 owed to any one creditor			No	ne .		1,540	SERVE .	Catego	rv of A	mount	or Yah	ie (x)	4-15	, R	
any time during the reporting period by you, your spous			C 2 TeSS		10,500				7	0.54	4 976		702 2	- 1	990
or dependent children: Check the highest amount owed during the reporting period. Exclude a mortgage on you		Date	Interest	Term if	1.			- 0	- 6	. 00	8	58	9 8	000	- 8
		Incurred	Rate	appli-	8 8	\$15,001	\$100,001	\$250,000	\$500,000	500,000	000	8.8	8 8	8 8	00
Creditors (Name and Address)	Type of Liability	122		Laore	\$15,000	\$15	\$10	\$10	22 23	\$1,0	51,0	\$5,0	88,0	83.03	Ove \$50
Framples: First District Bank, Washington, DC	Mortgage on rental property, Delaware	1991	8%	. 25 yrs.			×_				- 1		. in		-
John Jones, 123 J St., Washington, DC  Suntrust Mortgage	Promissory note	2005	5.75%	30 yrs	4.		1279	10	X	-		1.42.4	. 4.32.1		-
1 Sunrost Mortgage	imortgage on remai property, oc	2005	3.7576	50 913					^						
2 Suntrust Mongage	co-signer on sister's rental property, DC	2004	4.75%	30 yrs					X						
3	5) =				-		_					$\vdash$	$\dashv$	$\vdash$	$\vdash$
					ļ	·								<u> </u>	ļ
4				ļ									- 1		
5							_								┢
		4.1.51		6.1. 51	1	l		1	_	Ĺ					
with the spouse or dependent children, mark the other h	of the filer's spouse or dependent children. If the liability is that of	rine merora jo	int habing	y or the Ther			6								
Part II: Agreements or Arrangements for contemployee benefit plan (e.g. 401k, deferred compensyment by a former employer (including severan	inuing participation in an hadion; (2) continuation	of absen of negot	ce; and (	4) future er or any of the	nployr ese arr	nent.	See in neats	struct or ben	ions r lefits		ing th	e repr	orting		
	ms of any Agreement or Amangement	- 14 <b>5</b> -5			75 8	4.9.	-	Parties		11.0	out.or	de l	4,1		) AIC
Example: Pursuant to permenship agreement, will receive calculated on service performed through 1/00.	e lump sum payment of capital account & partnership share	14/1	4	Do:	e Jones	& Smith	h, Hom	clown,	State						/8.5
Participates in a defined benefit plan (since Jai existing IRA account at the termination of employers)	n 2006) that is estimated to be worth \$24k, which will be roll	ed over to an		Co	mmon	wealth	n of Vi	irginia	, Rich	mond	, VA			1/	/Õ6
2	Oynear														
												—		├	
3				Į											
4															_
										_				<u></u>	
5															
6															_
	· · · · · · · · · · · · · · · · · · ·														

Prior Editions Cannot Be Used.

SF 278 (Rev. 03/2000) 5 C.F.R Part 2634 U.S. Office of Government Ethics

Reporting Individual's Name		. 1 2 2 2 2 2 2 2	TO THE RESERVE TO THE PARTY OF	Page Number	
Aneesh Chopra	3.5.42.5	SCHEDULE D		1	0
	<u> </u>		3:	<u>'</u>	
Part I: Positions Held Or	itside U.S. Government	• -			STIME DU
	e applicable reporting period, whether	consultant of any corporation, firm, o	partnership, or other business enterprise or an	ıΥ	
compensated or not. Positions incl	ude but are not limited to those of an officer.	non-profit organization or educations	al institution. Exclude positions with religiou	18,	12 July 18 18 18 18 18 18 18 18 18 18 18 18 18
director, trústee, general partner, pr	oprietor, representative, employee, or	social, fratemal, or political entities a	ind those solely of an honorary nature.	None	
	ganization (Name and Address)	Type of Organization	Position Hele	From (Mo., Yr.)	To (Mo., Yr.)
		Non-profit education	President	6/92	Present
Examples: Narl Assn. of Rock Collections & Smith, Home	town, State	Law firm	Partner	7/85	1/00
1 Commonwealth of Virginia,	Richmond, VA	State Government	Secretary of Technology	1/06	4/09
(see appendix at p. 13 for ex					
2 Northern Virginia Conservat	ion Trust, Arlington, VA	Non-profit land conservation	Board Member (Unpaid)	12/04	Present
					_
3					
-					
*					
5					
li .				*	
6					
			-		
Report sources of more than \$5,000 business affiliation for services pro	n Excess Of \$5,000 Paid by One S Decompensation received by you or your wided directly by you during any one year of the names of clients and customers of any	corporation, firm, partnership, or other organization when you directly provi	er business enterprise, or any other non-profit ded the services generating a fee or payment eport the U.S. Government as a source-	it if you are an Termination Vice Preside	ential ial Candidate
Source (Name and Address	5)		Brief Description of Duties	V <sub>1</sub> <del>v -</del> 1	
Examples: Doe Jones & Smith, Home		Legal services			
Metro University (client of a Commonwealth of Virginia,	Doe Jones & Smith), Moneytown, State	Legal services in connection with universal and appropriate to the control of the	ersity construction		· · · · · · · · · · · · · · · · · · ·
1 Commonwealth of Virginia,	Richmond, VA	state government			
2					
3					_
4	•				
5					
6	•	<del></del>			

Prior Editions Cannot Be Used.

## APPENDIX to SCHEDULE D, PART I

## Ex officio positions held through service as Secretary of Technology, Commonwealth of Virginia

Organization	Туре	Position Held	From	To
Information Technology Investment Board	State Government	Board Member (Unpaid)	1/06	4/09
Innovative Technology Authority/Center for Innovative Technology Board of Directors	State Government	Board Member (Unpaid)	1/06	4/09
Virginia Health Information Technology Council	State Government	Co-chair (unpaid)	7/06	4/09
Secure Commonwealth Panel	State Government	Panel Member (Unpaid)	1/06	4/09
Virginia Geographic Information Network Advisory Board	State Government	Board Member (Unpaid)	1/06	4/09
Virginia Wireless E-911 Services Board	State Government	Board Member (Unpaid)	1/06	4/09
Virginia Research and Technology Advisory Commission	State Government	Commission Member (Unpaid)	1/06	4/09
Modeling and Simulation Advisory Council	State Government	Council Member (Unpaid)	7/07	4/09
Council on Technology Services	State Government	Council Member (Unpaid)	1/06	7/08
State Interoperability Executive Committee	State Government	Committee Member (Unpaid)	1/06	4/09
Virginia Philpott Manufacturing Extension Partnership	State Government	Board Member (Unpaid)	1/06	4/09
Public-Private Partnership Advisory Commission	State Government	Commission Member (Unpaid)	1/06	4/09
Advisory Council on Career and Technical Education	State Government	Council Member (Unpald)	1/06	4/09
Productivity Investment Fund Oversight Board	State Government	Chair (Unpaid)	10/06	4/09
Governor's Energy Policy Advisory Council	State Government	Council Member (unpaid)	12/07	4/09
Chesapeake Crescent Initiative Steering Committee	Non-Profit Economic Development	Committee Member (Unpaid)	2/08	4/09
Council on Virginia's Future	State Government	Board Member (Unpaid)	1/06	4/09
Carespark	Non-profit Health Information	Ex-Officio Board Member	7/06	4/09
Aerospace Advisory Council	State Government	Council Member (Unpaid)	7/07	4/09

Source: The Wall Street Journal Online

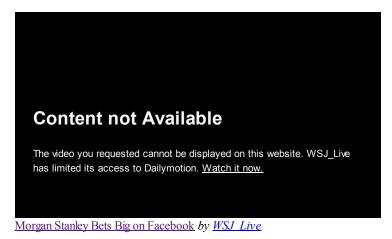
## THE WALL STREET JOURNAL. ■ MARKETS

MARKETS

# Morgan Stanley Funds in Big Facebook Bet

By Aaron Lucchetti and Telis Demos Updated Aug. 24, 2012 11:57 a.m. ET

U.S. mutual funds run by Morgan Stanley, MS -0.12% the lead underwriter in Facebook Inc. FB \$16 billion initial public offering, have disproportionately high investments in the social-media company, leaving fund shareholders exposed to the stock's big drop since its May 18 IPO.



New data show that eight of the top nine U.S. mutual funds with Facebook shares as a percentage of total assets are run by Morgan Stanley's asset-management arm, according to fund tracker Morningstar Inc.

Morgan Stanley had a crucial role in lining up orders for Facebook as the social-media company prepared to go public. It helped advise Facebook executives to increase the size and price of the IPO, despite warnings the company was making about its profit outlook. The New York securities firm, which declined to comment, took in \$200 million in underwriting fees and trading profits,

according to regulatory filings and people involved in the deal.

The Morgan Stanley funds that have Facebook shares got many of them before the IPO at prices well below the \$38 offering price.

That means that fund shareholders may still have paper gains on their Facebook purchases, depending on when the fund bought their original stake. It also means the funds have been unable to sell any of their pre-IPO holdings.

The company's mutual funds have made large bets on other big-name technology companies in recent years, including bets on <a href="Apple">Apple</a> Inc., AAPL +1.48% <a href="Amazon.com">Amazon.com</a> Inc.AMZN -1.06% and <a href="LinkedIn">LinkedIn</a> Corp. LNKD +0.14% whose values have all surged this year.

#### The Funds That Own Facebook

Hundreds of mutual funds have stakes in the social media company. See a list and sort by percentage of fund assets devoted to Facebook, and by absolute and relative performance.

Click here for an Excel file containing all four sections of the table below: GoogleDocs | XLS file

August 24, 2012

The Funds That Own Facebook

Hundreds of mutual funds have stakes in the social media company. Click column headers to sort by percentage of fund assets devoted to Facebook and by absolute relative performance.

<< first < prev 1 2 (#) 3 (#) 4 (#) next > (#) last >> (#)

2014		Morgan Stanl	ey Funds in Big Fa	cebookBet - ˈ	THE WALL STRE	ET JOURNA	.L, Aug. 24, 2012 11	:57 a.m. ET	
Fund Name (yui- dt0-href-col 0)	Ticker (yui- dt0- href- col 1)	Total Facebook Weight (yui-dt0- href- col 2)	Total Investment as of portfolio date (yui-dt0- href-col 3)	July 2012 Return (yui-dt0- href- col 4)	July % rank against similar funds (yui-dt0-href- col 5)	Year-to- date Return (yui-dt0- href- col 6)	Year-to-date % rank against like funds (yui- dt0-href- col 7)	One- year return (yui-dt0- href- col 8)	One-year % rank against like funds (yui dt0-href- col 9)
Morgan Stanley Inst Focus Growth I	MSAGX	7.77%	\$28,777,414	-2.98%	98%	9.64%	90%	8 33%	99%
Morgan Stanley Focus Growth B	AMOBX	7.72%	\$1,586,239,713	-3.08%	98%	8.63%	94%	7 06%	99%
Morgan Stanley Inst Opportunity H	MEGHX	7.39%	\$244,919,024	-3.91%	99%	6.71%	98%	10.10%	98%
Morgan Stanley Inst Advantage H	MAPHX	6.71%	\$12,159,351	-1.57%	96%	11 96%	71%	21.88%	77%
Morgan Stanley Institutional Growth	MSEQX	6.63%	\$847,917,689	-2.33%	97%	11 34%	78%	12.88%	97%
Transamerica Capital Growth A	IALAX	6.58%	\$746,167,025	-2.39%	98%	10 35%	85%	11.62%	97%
Morgan Stanley Multi Cap Grow th B	CPOBX	6.42%	\$313,515,817	-2.33%	97%	7.93%	96%	8 32%	99%
Morgan Stanley Inst Global Opportunity I	MGGIX	6.42%	\$15,221,935	-3.96%	98%	4.98%	93%	3.77%	93%
Morgan Stanley Inst Glbl Advantage I	MIGIX	5.19%	\$2,513,921	-0.36%	86%	13 94%	10%	19.13%	9%
Turner Concentrated Gr	TTOPX	5.00%	\$35,255,772	-4.20%	99%	9.28%	92%	14.60%	96%
Morgan Stanley Inst Glbl Discovery I	MLDIX	4.79%	\$5,032,255	-1.53%	93%	11 60%	29%	15.92%	31%
Goldman Sachs Technology Tollkeeper A	GITAX	2.85%	\$358,167,660	-2.66%	92%	17 63%	26%	28.63%	29%
Turner Global Opportunities Instl	TGLBX	2.32%	\$1,420,185	-1.11%	91%	9.89%	52%	16.77%	23%
Chesapeake Core Grow th	CHCGX	2.23%	\$31,550,392	0.20%	66%	16 83%	12%	28.85%	19%
Chesapeake Growth Instl	CHESX	2.15%	\$10,660,814	-1.39%	70%	15 84%	2%	23.82%	46%
Saratoga Large Capitalization Grow th I	SLCGX	1.73%	\$20,539,302	0.63%	46%	12.43%	65%	26.38%	40%
Lord Abbett Grow th Leaders A	LGLAX	1.67%	\$23,284,142	-0.78%	90%	10 58%	84%	22.02%	76%
Tocqueville Opportunity	TOPPX	1.61%	\$68,606,152	-2.15%	77%	12.18%	25%	25.75%	45%
Goldman Sachs Concentrated Growth A	GCGAX	1.60%	\$176,037,973	1.77%	7%	17 33%	9%	28.74%	20%
American Independence Large Cap Grow th I	A FLX	1.59%	\$5,723,812	-3.24%	99%	1.67%	99%	10.15%	98%
Eagle Capital Appreciation A	HRCPX	1.58%	\$312,936,069	1.75%	8%	17 64%	7%	27.76%	26%
Loomis Sayles Growth Y	LSGRX	1.58%	\$137,102,956	1.09%	27%	13 02%	59%	26.08%	42%
Sands Capital Global Growth Inst	SCMGX	1.55%	\$26,411,222	-0.16%	84%	12 51%	18%	18.99%	10%
Firsthand Technology Opportunities	TEFQX	1.52%	\$83,809,180	2.91%	1%	17.78%	24%	15.43%	93%
Touchstone Sands Capital Select Grow th Z	PTSGX	1.51%	\$2,650,677,414	0.34%	61%	20 80%	3%	34.98%	2%
Touchstone Sands Capital Inst Gr	CISGX	1.50%	\$1,879,329,652	0.36%	60%	21.45%	2%	35.72%	2%
Turner Large Growth Institutional	TTMEX	1.36%	\$254,252,990	-0.57%	86%	11.79%	73%	21.25%	80%
Columbia Global Extended Alpha A	RTAAX	1.36%	\$18,990,332	1.43%	34%	8.50%	73%	13.66%	59%
Invesco Leisure	FLISX	1.25%	\$362,284,050	-2.50%	83%	18 34%	12%	29.20%	79%
Invesco Technology Sector B	FOBX	1.19%	\$103,441,217	-1.45%	81%	12 59%	67%	28.04%	34%
AllianceBern Global Thematic Gr A	ALTFX	1.17%	\$830,246,855	-3.98%	99%	5.56%	91%	-0.55%	95%
Invesco Technology	FTCHX	1.17%	\$709 896 602	-1.29%	71%	12 27%	69%	25.97%	44%

/2014		worgan Star	liey runus in big ra	cebook bet -	I II E WALL S	IKEET JOOKINA	AL, Aug. 24, 201	2 11.5/ a.III. ⊑1	
Investor	. 5.5.	~	Ψ 00,000,00=	,	,,,		55,0		, ,
Artisan Global Opportunities Inv	ARTRX	1.15%	\$238,682,629	2.30%	12%	22.11%	1%	26.59%	1%
Baron Global Advantage Institutional	BGAIX	1.11%	\$2,313,424	-1.64%	94%	N/A	N/A	N/A	N/A
PL Large-Cap Grow th P	N/A	1.08%	\$125,638,896	-0.21%	80%	16.11%	19%	27.24%	31%
Invesco Van Kampen American Franchise A	VAFAX	1.04%	\$5,607,536,462	-0.25%	81%	12 63%	62%	19.20%	89%
Invesco Constellation A	CSTGX	1.04%	\$2,462,252,859	-0.22%	80%	11 61%	75%	17.55%	93%
Invesco Van Kampen Mid Cap Gr A	VGRAX	1.04%	\$1,891,989,133	-1.72%	78%	8.66%	75%	19.77%	74%
Invesco Dynamics Inv	FIDYX	1.02%	\$821,481,822	-1.76%	80%	9.18%	70%	21.21%	68%
T. Row e Price Global Stock	PRGSX	1.00%	\$513,696,057	0.12%	78%	9.77%	54%	11.82%	68%
JHancock US Global Leaders Gr A	USGLX	0.99%	\$570,665,220	0.38%	59%	16 58%	14%	33.99%	3%
T. Row e Price Media & Telecommunications	PRMTX	0.97%	\$2,176,042,473	1.34%	75%	20 59%	12%	28.47%	12%
Hodges Pure Contrarian Retl	HDPCX	0.95%	\$6,538,442	-0.27%	28%	19 01%	2%	20.88%	77%
T. Row e Price Science & Tech	PRSCX	0.93%	\$2,691,539,999	-3.08%	96%	7.42%	93%	15.44%	92%
VALIC Company I Science & Technology	VCSTX	0.93%	\$239,494,861	-0.85%	51%	13 67%	58%	21.83%	64%
Hartford Growth Opportunities B	HGOBX	0.91%	\$1,878,737,839	0.00%	74%	20 86%	3%	25.27%	48%
Oppenheimer Main Street A	MSIGX	0.90%	\$5,199,383,488	2.20%	7%	14.49%	16%	30.19%	6%
Hartford Growth Opportunities HLS A	HAGOX	0.89%	\$1,068,479,670	0.14%	69%	21 83%	2%	26.91%	35%
MassMutual Premier	MSSAX	0.87%	\$150 288 656	2 21%	7%	14 20%	18%	20 78%	7%

Still, the Morgan Stanley funds' large stakes raise questions about whether the firm's role as lead underwriter influenced decisions.

A large investment bank that simultaneously buys and sells shares in any company "is in this conflicted position," said Frank Partnoy, a law professor at the University of San Diego who worked for Morgan Stanley in the 1990s. "This time it didn't work out."

The funds span the \$1.6 billion Focus Growth fund to the \$2.5 million Institutional Global Advantage fund.

Morgan Stanley's funds don't appear to have violated Securities and Exchange Commission rules limiting investments in offerings underwritten by an affiliate. SEC rules allow bank-affiliated mutual funds to participate in offerings in which the bank's investment bankers are advising the company, as long as the fund managers don't buy more than 25% of the deal and they buy the shares from a different bank.

The concentration of Morgan Stanley's funds stands out when compared with funds operated by other large institutional holders of Facebook stock.

Morgan Stanley Focus Growth Portfolio had 5.7% of its assets in Facebook shares as of July 31, according to Morgan Stanley's website, while Morgan Stanley Institutional Opportunity Portfolio had 5.5% and Morgan Stanley Institutional Growth Portfolio had 4.8%. Others among the eight Morgan Stanley mutual funds range between 3.6% and 4.6%. Those proportions ranged between 5% and 7.8% on June 30, according to the most recent Morningstar data that included other fund families.

"It's surprising that so many Morgan Stanley affiliated funds out of the thousands of mutual funds show up as having

extremely big weights," said Jay Ritter, a professor of finance at the University Florida.

Morgan Stanley isn't the largest institutional holder of Facebook.

Larger holders by dollar value include Fidelity Investments, <u>T. Rowe Price Group</u>Inc. TROW -0.79% and Goldman Sachs Asset Management, a unit of underwriter <u>Goldman Sachs Group</u> Inc. GS -0.24% Goldman also owned Facebook shares before its IPO

Goldman's most concentrated mutual fund position in Facebook was the Technology Tollkeeper fund, with Facebook making up 2.85% of its portfolio as of the end of June.

No mutual funds operated by Fidelity or T. Rowe Price, two other large institutional holders, publicly reported holding more than 1% of their portfolios in Facebook through June.

Many of the Morgan Stanley funds are sold to institutions only, and require a \$5 million minimum investment.

Morgan Stanley Multicap Growth Fund—one fund open to retail investors, including Morgan Stanley Smith Barney brokers—had a stake in Facebook as early as November 2010, when Facebook shares were valued at about \$13. They closed Thursday at \$19.44, down 49% since the IPO.

In June, a commentary on Morgan Stanley's fund website noted that Facebook and other technology stocks were "the leading detractor in the portfolio this quarter," attributing the decline in Facebook shares "to post-IPO volatility."

Under SEC rules, mutual fund managers also are bound by fiduciary duties to look out for their investors' interests over their own.

#### **Read More**

- Deal Journal: Who Else Has a Big Bet on Facebook?
- Nasdaq's Facebook Plan Under Fire

There's no sign that fund managers at Morgan Stanley bought Facebook shares because of the firm's underwriting relationship with Facebook, or to help curry favor with Facebook executives who chose Morgan Stanley for a key underwriting assignment in the spring IPO.

Mr. Ritter cited "psychological factors" as a possible explanation for the large investments, driven by the fact that many of the funds owned a big chunk of Facebook shares before the company sold shares to the public.


"There's a tendency to fall in love with what you've got rather than stepping back," said Mr. Ritter. Many Morgan Stanley funds added to their pre-public stakes during the month of the IPO—a sign, he said, that "they were drinking the Kool-Aid and became true believers."

Morgan Stanley has streamlined its mutual fund business under Gregory Fleming, who runs both the firm's asset management and wealth management units. Morgan Stanley's asset management at the end of June managed \$311 billion and produced \$456 million in revenues.

Morgan Stanley funds with the strongest liking for Facebook are overseen by Dennis Lynch, the firm's head of growth investing. A Morgan Stanley spokesman declined to comment on behalf of Mr. Lynch.

Write to Aaron Lucchetti at <a href="mailto:aaron.lucchetti@wsj.com">aaron.lucchetti@wsj.com</a> and Telis Demos at <a href="mailto:Telis.Demos@wsj.com">Telis.Demos@wsj.com</a>

Source: The Wall Street Journal Online



#### THE WALL STREET JOURNAL.

WSJ.con

August 24, 2012, 2:18 PM ET

# Who Else Has a Big Bet on Facebook

ByTelis Demos

We <u>reported this morning about the concentration</u> of Facebook stock in the portfolio of one group of investors, several mutual funds operated by Morgan Stanley Asset Management. But that is not where the concentration of Facebook stock ends.



AFP/Getty Images

According to fresh data from Ipreo, which has tallied up the public filings by all investors, a relatively large chunk of Facebook stock just three months after its \$16 billion IPO in May is held by the company's 10 largest institutional investors (that excludes insiders, like CEO Mark Zuckerberg, and the early VC investors, like Accel Partners).

The top 10 "accounts," in banker-speak, represent about 50% of Facebook's institutional ownership, according to lpreo, the capital markets data firm. That tops the 42% concentration for the top 10 institutions for all second quarter tech IPOs three months after they went public. Across more comparable \$1 billion-plus IPOs since 2010, the concentration is even lighter: The top 10 institutional accounts held 32% of those companies' shares.

This data, keep in mind, does not tell us who bought the IPO. That's a closely guarded secret held by the lead underwriters. These figures are based on public disclosures as of June 30. They are at best a proxy for how the IPO was actually distributed.

So who are the biggest betters — by total number of shares, not necessarily by weighting within the fund — on Facebook? Morgan Stanley Asset Management is only the fifth largest holder by that measure, according to lpreo. Above them are Goldman Sachs Asset Management, Baillie Gifford & Company, Fidelity Investments, and T. Rowe Price Group Inc. Rounding out the top 10 are BlackRock Inc., Sands Capital Management LLC, Jennison Associates LLC, The Vanguard Group Inc. and Capital Research Global Advisors Inc.

Some of those investors were big pre-IPO holders. Goldman Sachs famously marketed a fund with pre-IPO Facebook stock to international investors, which accounts for a big chunk of its holdings. T. Rowe Price and Fidelity also bought in before the IPO. The point here is that they all may still be sitting on Facebook stock gains, depending on when exactly they got into the stock.

Others, however, appear to have gotten in primarily via the IPO, or after it began trading. That includes Baillie Gifford, an Edinburgh-based fund management giant that manages assets of £76.0 billion (\$120 billion). They are a sub-advisor to some large fund management families, like Vanguard, but also manage money on behalf of giant pension funds such as the California Public Employees' Retirement System (CALPERS), the New York City Police Pension Fund and the Korea National Pension Service, according to their website. The firm did not return requests for an interview.

Some of the big investors are also there just because they have to be. BlackRock and Vanguard operate many index funds that may have bought Facebook stock solely because it likely will be a member someday of indexes such as the S&P 500 and Nasdaq 100, and is already in indexes such as the Russell 1000.

What speaks loudly are the absences of firms that are typically very big holders of recently IPO'd companies. Citadel Advisors, which bought 17 other second-quarter IPOs according to Ipreo, owned just 167,164 Facebook shares at the end of June. Wellington Management Company LLP and Lord Abbett & Company LLC, which bought 11 second quarter IPOs, both held fewer than 1m shares. For context, Baillie Gifford reported holding 19 million shares.

RANK	NAME	TOTAL AUM	FB SHARES AS OF JUNE 30
1	Goldman Sachs Asset Management, L.P. (U.S.)	82,329.1	36,634,486.0
2	Baillie Gifford & Company	60,809.1	19,380,440.0
3	Fidelity Management & Research Company	544,656.5	18,774,915.0
4	T. Rowe Price Associates, Inc.	338,744.6	18,663,997.0
5	Morgan Stanley Investment Management, Inc. (U.S.) 54,113.2	54,113.2	16,362,788.0
6	BlackRock Fund Advisors	768,143.8	11,690,656.0
7	Sands Capital Management, LLC	22,157.4	11,649,292.0
8	Jennison Associates, LLC	80,316.4	9,691,825.0
9	The Vanguard Group, Inc.	908,526.5	9,582,480.0
10	Capital Research Global Investors (U.S.)	366,059.2	8,273,200.0

Copyright 2014 Dow Jones & Company, Inc. All Rights Reserved

This copy is for your personal, non-commercial use only. Distr bution and use of this material are governed by our Subscriber Agreement and by copyright law. For non-personal use or to order multiple copies, please contact Dow Jones Reprints at 1-800-843-0008 or visit www.djreprints.com

Ms. Rachael Leonard
Acting General Counsel and
Alternate Designated Agency Ethics Official
Office of Science and Technology Policy
5<sup>th</sup> Floor, Room 5236
New Executive Office Building
725 17<sup>th</sup> Street, N.W.
Washington, DC 20502-0001

Dear Ms. Leonard:

The purpose of this letter is to describe the steps that I will take to avoid any actual or apparent conflict of interest in the event that I am confirmed for the position of Associate Director of the Office of Science and Technology Policy.

As required by 18 U.S.C. § 208(a), I will not participate personally and substantially in any particular matter that has a direct and predictable effect on my financial interests or those of any person whose interests are imputed to me, unless I first obtain a written waiver, pursuant to 18 U.S.C. § 208(b)(1), or qualify for a regulatory exemption, pursuant to 18 U.S.C. § 208(b)(2). I understand that the interests of the following persons are imputed to me: any spouse or minor child of mine; any general partner of a partnership in which I am a limited or general partner; any organization in which I serve as officer, director, trustee, general partner or employee; and any person or organization with which I am negotiating or have an arrangement concerning prospective employment.

I have resigned from my position as the Secretary of Technology with the Commonwealth of Virginia and, as a consequence, terminated service on a number of boards that I held in my ex officio capacity. For a period of one year after my resignation, I will not participate personally and substantially in any particular matter involving specific parties in which the Commonwealth of Virginia is a party or represents a party, unless I am first authorized to participate, pursuant to 5 C.F.R. § 2635.502(d). I currently participate in the Commonwealth of Virginia's defined benefit plan. Within 90 days of confirmation, I will roll over these funds into an existing IRA.

Upon confirmation, I will resign from my positions with the Northern Virginia Conservation Trust Board and the Blue Dominion Majority PAC. Additionally, I will resign my membership with the Indian CEO Council/The Indus Entrepreneurs - Washington, DC Chapter and Leadership Arlington.

Within 90 days of my confirmation, I will divest my interests in the entities listed on Attachment A. With regard to each of these entities, I will not participate personally and substantially in any particular matter that has a direct and predictable effect on the

financial interests of the entity until I have divested it, unless I first obtain a written waiver, pursuant to 18 U.S.C. § 208(b)(1), or qualify for a regulatory exemption, pursuant to 18 U.S.C. § 208(b)(2).

I currently hold options for rights to a screenplay through Inimitable Pictures. I will continue to have a financial interest in this entity, but I will not manage it or provide any other services to it. Instead, I will receive only passive investment income from it. I will not participate personally and substantially in any particular matter that has a direct and predictable effect on the financial interests of Inimitable Pictures, unless I first obtain a written waiver, pursuant to 18 U.S.C. § 208(b)(1), or qualify for a regulatory exemption, pursuant to 18 U.S.C. § 208(b)(2).

Finally, I understand that as an appointee I am required to sign the Ethics Pledge (Exec. Order No. 13490) and that I will be bound by the requirements and restrictions therein in addition to the commitments that I have made in this or any other ethics agreement.

Aneesh Chopra

#### Attachment A

Advisory Board Company
Dell
General Electric
Intel
Medtronic
T Rowe Price Media & Telecommunications Fund
Avatar Capital – Infocruiser, LLC
Avatar Capital – eLaunchpad, LLC
Fidelity OTC Portfolio Fund