Kimberly A. Moore, Federal Circuit, Leader v. Facebook, Financial Disclosure, 2011

No. of Fund Entries: 16 Value/Income: ≤ \$2.9 million

Alpha N	e.g., Fidelity bought \$74 million Facebook Class B shares on Jun. 1, 2011 after S.E.C. exemption (<i>Source</i> : S-1)		And the second s	4. 100 100	1.00 M	and the second s	1.0	100012000	N N N N N N N N N N N N N N N N N N N	00000000000000000000000000000000000000	P1	aboji (2 2 2 2 2 2 2 2 2 2 2 2 2 2 2 2 2 2 2	and	St COL
	Income and Value	Ĺ	1	ĸ		L	M	ĺ	N	0	P1	P2	P3 P4	É	
1	Alitel Corp Notes (IRA) (AT			\$	50,000								Ш	\$	50,000
2	Annheuser Busch Bonds (I A) (ADR)					\$ 100,000								\$	100,000
3	Berkshire Life Insurance		\$ 15,000											\$	15,000
4	Charles Schwab Stable Value Select									\$ 1,000,000				\$	1,000,000
5	Charles Schwab Stable Value Select								\$ 500,000					\$	500,000
6	Charles Schwab Stable Value Select						\$	250,000						\$	250,000
7	Charles Schwab Stable Value Select		\$ 15,000											\$	15,000
8	Charles Schwab Stable Value Select		\$ 15,000											\$	15,000
9	Charles Schwab Stable Value Select		\$ 15,000									Τ	\square	\$	15,000
10	Charles Schwab Stable Value Select		\$ 15,000									Τ	\square	\$	15,000
11	Charles Schwab Value Insti III									\$ 1,000,000			Π	\$	1,000,000
12	Charles Schwab Value Ins <mark>ti III</mark>		\$ 15,000										Ц	\$	15,000
13	Charles Schwab Value Insti III		\$ 15,000						- Kimbe	rly A. Moore, I Leader v. Fac		uit	F	\$	15,000
14	Charles Schwab Value In ti III		\$ 15,000						Financial Disclosure, 2011 \$ 15,000 Facebook "Dark Pools" Holdings \$ 15,000						
15	Charles Schwab Value Insti III		\$ 15,000												
16	Chevy Chase Bank Checking Account						\$	250,000	1				F	\$	250,000
17	Citibank		\$ 15,000						1				F	\$	15,000
18	Fidelity Capital & Income (FAGIX) (IRA)	1					s	250,000						s	250,000
19	Fidelity Capital & Income (FAGIX) (IRA)	1	\$ 15,000						Total "Dark					s	15,000
	Fidelity Contrafund (FCNTX) (IRA)	1	. ,	s	50,000				Pools"		4	16		s	50,000
21	Fidelity Contrafund K RA) (FCNKX)	1		•		\$ 100,000			-					s	100,000
22	Fidelity Low PR STK (IRA) (FLPSX)	1		s	50,000	•,								5	50,000
	Fidelity Low PR STK K (IRA) (FLPKX)	1	\$ 15,000	Ŷ	50,000				-					s	15,000
23	Fidelity US BD Index (IRA) (FBIDX)	1	1,000				s	250,000	Vanguard	7				s	250,000
	Fidelity US Gov't Res (IRA) (FGRXX)	1					s	250,000	-					s	250,000
25	Fidelity US Gov't Res (IRA) (FGRXX)	1					s	250,000						s	250,000
26	Ingersoll-RND (RA) (IR)	1				\$ 100,000	3	230,000	-				-	s s	100,000
27	Ingersoli-KND (IR) Northwestern Mutual Life Insurance	-	\$ \$5,000			\$ 100,000	-		Fidelity		9		┝	\$ \$	100,000
L		-					-		-		7		-	<u> </u>	
29	Northwestern Mutual Life Insurance	-	\$ 15,000				-		Н				-	\$	15,000
30		┣	\$ 15,000		\rightarrow		-		4	0 5	10 15	20	• -	\$	15,000
31	Proshares Ultra Financial (IRA) (UYG)	┣		\$	50,000		-					-	-	\$	50,000
32	Proshares Ultra Short (IRA) (DXD)			\$	50,000	\setminus	_					+	\square	\$	50,000
33	Rental Property (2008 \$2,211,554.00)	┞				\rightarrow	<u> </u>				\$ 2,211,55	4	\square	\$	2,211,554
34	Smith Baney Retirement Account						\$	250,000				\perp	\square	\$	250,000
35	United Health Bonds (IRA) (UNH)			\$	50,000								\square	\$	50,000

Funds that do not qualify under the "safe harbor" mutual fund exemption from disclosure rule include:

(1) most IRAs;
(2) funds that issue regular reports where the judge knows or should know the stocks in his portfolio;
(3) funds with notorious activity (like T.RowePrice and Fidelity pre-IPO Facebook investing);
(4) undisclosed purchases of "dark" instruments which conceal activity subject to transparency laws;
(5) law firm 401(k) retirement accounts;
(6) funds where stocks are held in the judge's (or spouse) name — "even one share"; and

(7) funds where there is an appearance of impropriety.

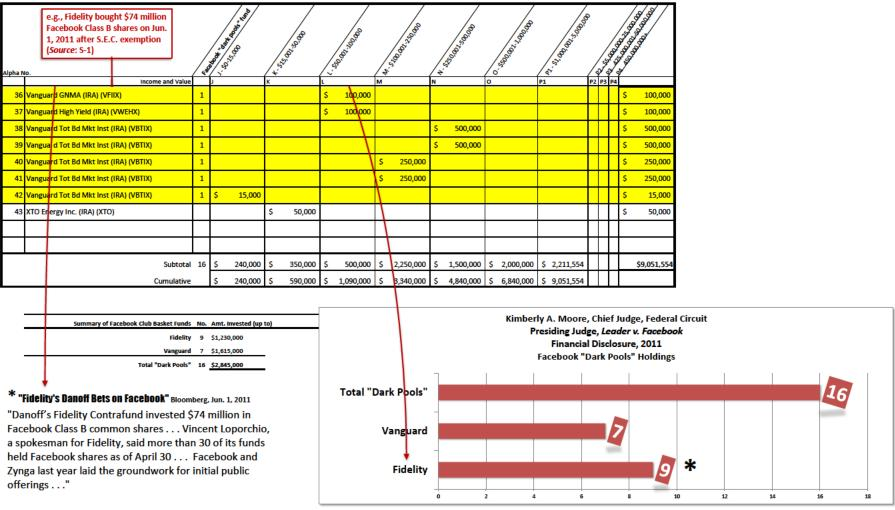
Guide to Judiciary Policy, Ethics & Judicial Conduct, Vol. 2B, Ch. 2, esp. see Section 106. http://www.uscourts.gov/uscourts/RulesAnd

Policies/conduct/Vol02B-Ch02.pdf

Note: Charles Schwab may also be a Facebook "dark pools" participant (given the investing patterns emerging from these funds,) but those Moore funds have not been counted in this analysis. This would add 12 funds to these holdings.

Kimberly A. Moore, Federal Circuit, Leader v. Facebook, Financial Disclosure, 2011

No. of Fund Entries: 16 Value/Income: ≤ \$2.9 million



NOTORIOUSLY PUBLIC INVESTMENTS REQUIRING DISCLOSURE:

T.Rowe Price Fidelity: 'T. Rowe Price Invests in Facebook'' by Mary Pilon, The Wall Street Journal, Apr. 16, 2011 'Fidelity's Danoff Bets on Facebook, Zynga'' by Miles Weiss, Bloomberg, Jun. 1, 2011 http://online.wsj.com/news/articles/S810001424052748704495004576264730149910442 http://www.bloomberg.com/news/2011-06-01/fidelity-s-danoff-bets-on-facebook-zynga.html

Funds that do not qualify under the

"safe harbor" mutual fund exemption

from disclosure rule include:

- (1) most IRAs;
- (2) funds that issue regular reports where the judge knows or should know the stocks in his portfolio;
- (3) funds with notoriously public activity (e.g., <u>T. Rowe</u>
 <u>Price</u> and <u>Fidelity</u> pre-IPO Facebook investing);
- (4) undisclosed purchases of "dark" instruments which conceal activity subject to transparency laws;
- (5) law firm 401(k) retirement accounts;
- (6) funds where stocks are held in the judge's (or spouse) name "even one share"; and
- (7) funds where there is an appearance of impropriety.

Sources:

Guide to Judiciary Policy, Ethics & Judicial Conduct, Vol. 2B, Ch. 2, see esp. Section 106, U.S. Courts , United States Department of Justice <<u>http://www.uscourts.gov/uscourts/RulesAndPolicies/conduct/Vol02B-</u> <u>Ch02.pdf</u>>;

See also

<<u>https://docs.google.com/file/d/0B2SfG2nEsMfqSVQ4dFUyWGNHS0E/edit</u>> and <<u>http://www.scribd.com/doc/199638078/Guide-to-Judiciary-Policy-Vol-</u> 02-Ethics-and-Judicial-Conduct-Part-B-Ethics-Advisory-Opinions-Ch-02-Published-Advisory-Opinions-acesssed-Jan>.

Bloomberg

Fidelity's Danoff Bets on Facebook, Zynga

By Miles Weiss - Jun 1, 2011

William Danoff, the manager of Fidelity Investment's largest stock fund, established a toehold in the social-networking industry during the first quarter by acquiring shares of <u>Facebook</u> Inc. and Zynga Inc.

Danoff's Fidelity Contrafund invested \$74 million in Facebook Class B common shares and \$82 million in Zynga convertible preferred stock, according to a quarterly report the fund filed yesterday with the U.S. Securities and Exchange Commission. Danoff, 50, has managed the \$80 billion Fidelity Contrafund since September 1990.

Fidelity and rivals T. Rowe Price Group Inc. and Capital Group Cos. are snapping up stakes in socialnetworking companies before they go public, after the mutual-fund industry avoided privately traded stocks for years. Boston-based Fidelity and Baltimore's T. Rowe Price may recognize an opportunity as a growing percentage of clients access their fund holdings through Facebook, said <u>Geoff Bobroff</u>, a fund consultant in <u>East Greenwich</u>, <u>Rhode Island</u>.

"We are seeing more of these fund companies embrace and adopt social media as something they are providing to their shareholders," Bobroff said today in an interview. "It's somewhat logical they would think there is value."

<u>Vincent Loporchio</u>, a spokesman for Fidelity, said more than 30 of its funds held Facebook shares as of April 30. No fund had more than 0.15 percent of its assets invested in Facebook, according to Loporchio, who declined to comment further.

T. Rowe, American

T. Rowe Price reported in April that 19 of its mutual funds invested at least \$191 million during the first quarter in Facebook, the <u>Palo Alto</u>, California-based owner of the world's most popular social-networking website. American Funds Growth Fund of America, a \$168 billion stock fund overseen by Los Angeles-based Capital Group, invested \$66.5 million on Feb. 18 in Zynga, the largest maker of games on Facebook, according to an April 29 filing.

Fidelity Contrafund (FCNTX) averaged annual gains of 7 percent over the past 10 years to beat 99

percent of its large-capitalization growth stock peers, according to Chicago-based research firm Morningstar Inc.

Danoff's fund aims to invest in stocks whose value hasn't been fully recognized by the public. At the end of last year, it had about 33 percent of net assets in information technology shares, including a \$5.3 billion stake in <u>Apple Inc. (AAPL)</u> and \$3.8 billion in Google Inc.

The fund acquired 2.97 million Facebook shares during the first quarter for about \$25 each, the same price T. Rowe Price reported paying, according to yesterday's filing. Facebook in January said it had raised \$1.5 billion from investors led by <u>Goldman Sachs Group Inc. (GS)</u>, placing a \$50 billion valuation on the closely held business at the time.

Convertible Preferred Shares

Fidelity Contrafund also bought its Zynga convertible preferred stock on Feb. 18, according to yesterday's filing. Zynga held talks in February with T. Rowe Price and Fidelity about selling shares at a price that implied the company's market value was close to \$10 billion, two people familiar with the situation said at the time.

Facebook and Zynga last year laid the groundwork for initial public offerings by imposing fees on employees who sell their shares. Zynga may file for an IPO by the end of June, a person familiar with the plans said last week.

To contact the reporter on this story: Miles Weiss in Washington at mweiss@bloomberg.net

To contact the editor responsible for this story: Christian Baumgaertel at cbaumgaertel@bloomberg.net

@2014 BLOOMBERG L.P. ALL RIGHTS RESERVED.



Business

Fidelity Invests \$74 Million in Facebook & \$82 Million in Zynga

<u>Gregory Gomer</u> Jun 2nd 2011 at 2:31 pm <u>Facebook</u>, <u>Zynga</u>, <u>Fidelity</u>



According to the <u>Boston Globe this morning</u>, Fidelity Investments made a few large investments in social media during the first quarter of this year. It is reported that William Danoff, the manager of Fidelity's Contrafund - it's biggest and very popular fund - has invested \$74 million in Facebook Class B common shares and \$82 million in Zynga

+1

convertible preferred stock. Danoff has managed the \$80 billion Fidelity Contrafund since September 1990.

In the <u>article</u>, "Vincent Loporchio, a spokesman for Fidelity, said more than 30 of its funds held Facebook shares as of April 30. No fund had more than 0.15 percent of its assets invested in Facebook, said Loporchio, who declined to comment further."

This is certainly no surprise as large funds have been dying to get their hands on the red hot shares of these social media companies, but it does mark a scary trend.

These secondary markets are not regulated at all by the SEC, and most funds have avoided these privately traded stocks for years. These markets can be extremely volatile and guess what is going to the be first to crash, once this said "bubble" we are in either pops or deflates?

I certainly like this move, historically these markets have proven to be extremely valuable leading up to the company's IPO's but again can be very risky. The fund also has a \$5.3 billion stake in Apple Inc. and \$3.8 billion in Google Inc.

Having that said, being a Fidelity alum I have money in the Contrafund and dig the investment.

Related Posts



Fidelity Demands Resolution to Nasdaq Trading Glitch

Sam Dwyer

Cloudant Raises \$12 Million Series B for Database-as-a-Service

Walter Frick

format

Dow Jones Reprints: This copy is for your personal, non-commercial use only. To order presentation-ready copies for distribution to your colleagues, clients or customers, use the Order Reprints tool at the bottom of any article or visit www.djreprints.com

See a sample reprint in PDF
 Order a reprint of this article now

THE WALL STREET JOURNAL. TECHNOLOGY T. Rowe Price Invests in Facebook

By MARY PILON Updated April 16, 2011 12:01 a.m. ET

Mutual-fund company T. Rowe Price Group Inc. has invested in Facebook Inc., according to recently released filings, underscoring traditional investment vehicles' growing interest in hot technology companies.

T. Rowe invested a total of \$190.5 million in the socialnetworking giant, paying \$25 a share for stock it distributed across nearly 20 funds, according to the filings. It isn't immediately clear what value that puts on Facebook.

The Baltimore-based mutual-fund company also disclosed an investment of \$71.8 million in Zynga Inc. and a total stake of about \$35.4 million in Angie's List.

T. Rowe has been more aggressive than most of its mutual-fund peers in building exposure to young technology companies. The investments carry extra risk, because the shares aren't yet publicly traded and can be illiquid. Meanwhile, a rush of interest in the companies has pumped up the companies' valuations, even as they disclose little or no financial data.



T. Row e Price has invested millions in Facebook, underscoring traditional investment vehicles' growing interest in hot technology companies. Mary Pilon joins digits to discuss.

The investments, however, are a drop in the bucket for T. Rowe, which is trying to manage that risk by keeping the investments to a small percentage of each fund's holdings. None of the funds has even a full percent of its holdings tied up in Facebook, for example. T. Rowe had \$482 billion in assets under management as of the end of 2010.

Investors have been scrambling for a stake in Facebook, which is just seven years old and doesn't publicly report its financial results. In January, Facebook was valued at \$50 billion in a deal that raised \$1.5 billion from investors such as <u>Goldman Sachs</u> Group Inc. and Russian investment firm

Digital Sky Technologies, as well as some of Goldman's non-U.S. clients.T. Rowe has long taken aim at new companies. Its New Horizons Fund, which doesn't currently have a stake in Facebook but has invested in companies like Twitter Inc. and Angie's List, is the third-oldest fund at the firm. Born in 1960, the fund is known for making longer-term investments in companies at their early stages, including early investments in Starbucks Corp. and Wal-Mart Stores Inc. Other T. Rowe funds were early investors in Google Inc. The fund has had a return of 34.67% in the 2010 calendar year, according to Morningstar Inc.



THE WALL STREET JOURNAL.

WSJ.com

August 24, 2012, 2:18 PM ET Who Else Has a Big Bet on Facebook

ByTelis Demos

We <u>reported this morning about the concentration of Facebook stock in the portfolio of one group of</u> investors, several mutual funds operated by Morgan Stanley Asset Management. But that is not where the concentration of Facebook stock ends.



AFP/Getty Images

According to fresh data from Ipreo, which has tallied up the public filings by all investors, a relatively large chunk of Facebook stock just three months after its \$16 billion IPO in May is held by the company's 10 largest institutional investors (that excludes insiders, like CEO Mark Zuckerberg, and the early VC investors, like Accel Partners).

The top 10 "accounts," in banker-speak, represent about 50% of Facebook's institutional ownership, according to lpreo, the capital markets data firm. That tops the 42% concentration for the top 10 institutions for all second quarter tech IPOs three months after they went public. Across more comparable \$1 billion-plus IPOs since 2010, the concentration is even lighter: The top 10 institutional accounts held 32% of those companies' shares.

This data, keep in mind, does not tell us who bought the IPO. That's a closely guarded secret held by the lead underwriters. These figures are based on public disclosures as of June 30. They are at best a proxy for how the IPO was actually distributed.

So who are the biggest betters — by total number of shares, not necessarily by weighting within the fund – on Facebook? Morgan Stanley Asset Management is only the fifth largest holder by that measure, according to lpreo. Above them are Goldman Sachs Asset Management, Baillie Gifford & Company, Fidelity Investments, and T. Rowe Price Group Inc. Rounding out the top 10 are BlackRock Inc., Sands Capital Management LLC, Jennison Associates LLC, The Vanguard Group Inc. and Capital Research Global Advisors Inc.

Who Else Has a Big Bet on Facebook - Deal Journal - WSJ

Some of those investors were big pre-IPO holders. Goldman Sachs famously marketed a fund with pre-IPO Facebook stock to international investors, which accounts for a big chunk of its holdings. T. Rowe Price and Fidelity also bought in before the IPO. The point here is that they all may still be sitting on Facebook stock gains, depending on when exactly they got into the stock.

Others, however, appear to have gotten in primarily via the IPO, or after it began trading. That includes Baillie Gifford, an Edinburgh-based fund management giant that manages assets of £76.0 billion (\$120 billion). They are a sub-advisor to some large fund management families, like Vanguard, but also manage money on behalf of giant pension funds such as the California Public Employees' Retirement System (CALPERS), the New York City Police Pension Fund and the Korea National Pension Service, according to their website. The firm did not return requests for an interview.

Some of the big investors are also there just because they have to be. BlackRock and Vanguard operate many index funds that may have bought Facebook stock solely because it likely will be a member someday of indexes such as the S&P 500 and Nasdaq 100, and is already in indexes such as the Russell 1000.

What speaks loudly are the absences of firms that are typically very big holders of recently IPO'd companies. Citadel Advisors, which bought 17 other second-quarter IPOs according to Ipreo, owned just 167,164 Facebook shares at the end of June. Wellington Management Company LLP and Lord Abbett & Company LLC, which bought 11 second quarter IPOs, both held fewer than 1m shares. For context, Baillie Gifford reported holding 19 million shares.

RANK	NAME	TOTAL AUM	FB SHARES AS OF JUNE 30
1	Goldman Sachs Asset Management, L.P. (U.S.)	82,329.1	36,634,486.0
2	Baillie Gifford & Company	60,809.1	19,380,440.0
3	Fidelity Management & Research Company	544,656.5	18,774,915.0
4	T. Rowe Price Associates, Inc.	338,744.6	18,663,997.0
5	Morgan Stanley Investment Management, Inc. (U.S.) 54,113.2	54,113.2	16,362,788.0
6	BlackRock Fund Advisors	768,143.8	11,690,656.0
7	Sands Capital Management, LLC	22,157.4	11,649,292.0
8	Jennison Associates, LLC	80,316.4	9,691,825.0
9	The Vanguard Group, Inc.	908,526.5	9,582,480.0
10	Capital Research Global Investors (U.S.)	366,059.2	8,273,200.0

Copyright 2014 Dow Jones & Company, Inc. All Rights Reserved

This copy is for your personal, non-commercial use only. Distr bution and use of this material are governed by our Subscriber Agreement and by copyright law. For non-personal use or to order multiple copies, please contact Dow Jones Reprints at 1-800-843-0008 or visit w w w.djreprints.com

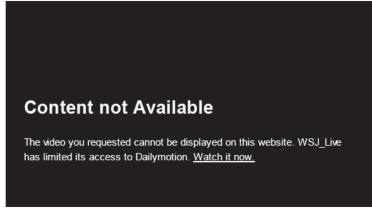
Source: The Wall Street Journal Online

THE WALL STREET JOURNAL.

Morgan Stanley Funds in Big Facebook Bet

By Aaron Lucchetti and Telis Demos Updated Aug. 24, 2012 11:57 a.m. ET

U.S. mutual funds run by <u>Morgan Stanley</u>, <u>MS -0.12%</u> the lead underwriter in Facebook Inc. FB \$16 billion initial public offering, have disproportionately high investments in the social-media company, leaving fund shareholders exposed to the stock's big drop since its May 18 IPO.



Morgan Stanley Bets Big on Facebook by WSJ Live

New data show that eight of the top nine U.S. mutual funds with Facebook shares as a percentage of total assets are run by Morgan Stanley's asset-management arm, according to fund tracker Morningstar Inc.

Morgan Stanley had a crucial role in lining up orders for Facebook as the social-media company prepared to go public. It helped advise Facebook executives to increase the size and price of the IPO, despite warnings the company was making about its profit outlook. The New York securities firm, which declined to comment, took in \$200 million in underwriting fees and trading profits,

according to regulatory filings and people involved in the deal.

The Morgan Stanley funds that have Facebook shares got many of them before the IPO at prices well below the \$38 offering price.

That means that fund shareholders may still have paper gains on their Facebook purchases, depending on when the fund bought their original stake. It also means the funds have been unable to sell any of their pre-IPO holdings.

The company's mutual funds have made large bets on other big-name technology companies in recent years, including bets on <u>Apple</u> Inc., AAPL +1.48% <u>Amazon.com</u> Inc.AMZN -1.06% and <u>LinkedIn</u> Corp. LNKD +0.14% whose values have all surged this year.

The Funds That Own Facebook

Hundreds of mutual funds have stakes in the social media company. See a list and sort by percentage of fund assets devoted to Facebook, and by absolute and relative performance.

Click here for an Excel file containing all four sections of the table below: <u>GoogleDocs</u> | XLS file

August 24, 2012 The Funds That Own Facebook

Hundreds of mutual funds have stakes in the social media company. Click column headers to sort by percentage of fund assets devoted to Facebook and by absolute relative performance.

<< first < prev 1 2 (#) 3 (#) 4 (#) next > (#) last >> (#)

http://www.fbcoverup.com/docs/Morgan-Stanley-Funds-In-Big-Facebook-Bet-WALL-STREET-JOURNAL-Aug-24-2012.html

1/22/2014

Morgan Stanley Funds in Big Facebook Bet - THE WALL STREET JOURNAL, Aug. 24, 2012 11:57 a.m. ET

Fund Name (yui- dt0-href-col 0)	Ticker (yui- dt0- href- col 1)	Total Facebook Weight (yui-dt0- href- col 2)	Total Investment as of portfolio date (yui-dt0- href-col 3)	July 2012 Return (yui-dt0- href- col 4)	July % rank against similar funds (yui-dt0-href- col 5)	Year-to- date Return (yui-dt0- href- col 6)	Year-to-date % rank against like funds (yui- dt0-href- col 7)	One- year return (yui-dt0- href- col 8)	One-year % rank against like funds (yui dt0-href- col 9)
Morgan Stanley Inst Focus Grow th I	MSAGX	7.77%	\$28,777,414	-2.98%	98%	9.64%	90%	8 33%	99%
Morgan Stanley Focus Grow th B	AMOBX	7.72%	\$1,586,239,713	-3.08%	98%	8.63%	94%	7 06%	99%
Morgan Stanley Inst Opportunity H	MEGHX	7.39%	\$244,919,024	-3.91%	99%	6.71%	98%	10.10%	98%
Morgan Stanley Inst Advantage H	MAPHX	6.71%	\$12,159,351	-1.57%	96%	11 96%	71%	21.88%	77%
Morgan Stanley Institutional Grow th I	MSEQX	6.63%	\$847,917,689	-2.33%	97%	11 34%	78%	12.88%	97%
Transamerica Capital Grow th A	IALAX	6.58%	\$746,167,025	-2.39%	98%	10 35%	85%	11.62%	97%
Morgan Stanley Multi Cap Grow th B	CPOBX	6.42%	\$313,515,817	-2.33%	97%	7.93%	96%	8 32%	99%
Morgan Stanley Inst Global Opportunity I	MGGIX	6.42%	\$15,221,935	-3.96%	98%	4.98%	93%	3.77%	93%
Morgan Stanley Inst Glbl Advantage I	MIGIX	5.19%	\$2,513,921	-0.36%	86%	13 94%	10%	19.13%	9%
Turner Concentrated Gr Investor	TTOPX	5.00%	\$35,255,772	-4.20%	99%	9.28%	92%	14.60%	96%
Morgan Stanley Inst Glbl Discovery I	MLDIX	4.79%	\$5,032,255	-1.53%	93%	11 60%	29%	15.92%	31%
Goldman Sachs Technology Tollkeeper A	GITAX	2.85%	\$358,167,660	-2.66%	92%	17 63%	26%	28.63%	29%
Turner Global Opportunities Instl	TGLBX	2.32%	\$1,420,185	-1.11%	91%	9.89%	52%	16.77%	23%
Chesapeake Core Grow th	CHCGX	2.23%	\$31,550,392	0.20%	66%	16 83%	12%	28.85%	19%
Chesapeake Grow th Instl	CHESX	2.15%	\$10,660,814	-1.39%	70%	15 84%	2%	23.82%	46%
Saratoga Large Capitalization Grow th I	SLCGX	1.73%	\$20,539,302	0.63%	46%	12.43%	65%	26.38%	40%
Lord Abbett Grow th Leaders A	LGLAX	1.67%	\$23,284,142	-0.78%	90%	10 58%	84%	22.02%	76%
Tocqueville Opportunity	TOPPX	1.61%	\$68,606,152	-2.15%	77%	12.18%	25%	25.75%	45%
Goldman Sachs Concentrated Grow th A	GCGAX	1.60%	\$176,037,973	1.77%	7%	17 33%	9%	28.74%	20%
American Independence Large Cap Grow th I	A FLX	1.59%	\$5,723,812	-3.24%	99%	1.67%	99%	10.15%	98%
Eagle Capital Appreciation A	HRCPX	1.58%	\$312,936,069	1.75%	8%	17 64%	7%	27.76%	26%
Loomis Sayles Grow th Y	LSGRX	1.58%	\$137,102,956	1.09%	27%	13 02%	59%	26.08%	42%
Sands Capital Global Grow th Inst	SCMGX	1.55%	\$26,411,222	-0.16%	84%	12 51%	18%	18.99%	10%
Firsthand Technology Opportunities	TEFQX	1.52%	\$83,809,180	2.91%	1%	17.78%	24%	15.43%	93%
Touchstone Sands Capital Select Grow th Z	PTSGX	1.51%	\$2,650,677,414	0.34%	61%	20 80%	3%	34.98%	2%
Touchstone Sands Capital Inst Gr	CISGX	1.50%	\$1,879,329,652	0.36%	60%	21.45%	2%	35.72%	2%
Turner Large Grow th Institutional	TTMEX	1.36%	\$254,252,990	-0.57%	86%	11.79%	73%	21.25%	80%
Columbia Global Extended Alpha A	RTAAX	1.36%	\$18,990,332	1.43%	34%	8.50%	73%	13.66%	59%
Invesco Leisure Investor	FLISX	1.25%	\$362,284,050	-2.50%	83%	18 34%	12%	29.20%	79%
Invesco Technology Sector B	FOBX	1.19%	\$103,441,217	-1.45%	81%	12 59%	67%	28.04%	34%
AllianceBern Global Thematic Gr A	ALTFX	1.17%	\$830,246,855	-3.98%	99%	5.56%	91%	-0.55%	95%

2014		Morgan Star	nley Funds in Big Fa	cebook Bet -	THE WALL ST	FREET JOURNA	AL, Aug. 24, 201	12 11:57 a.m. ET	
Investor			• •••,••••,•••=			/*			
Artisan Global Opportunities Inv	ARTRX	1.15%	\$238,682,629	2.30%	12%	22.11%	1%	26.59%	1%
Baron Global Advantage Institutional	BGAIX	1.11%	\$2,313,424	-1.64%	94%	N/A	N/A	N/A	N/A
PL Large-Cap Grow th P	N/A	1.08%	\$125,638,896	-0.21%	80%	16.11%	19%	27.24%	31%
Invesco Van Kampen American Franchise A	VAFAX	1.04%	\$5,607,536,462	-0.25%	81%	12 63%	62%	19.20%	89%
Invesco Constellation A	CSTGX	1.04%	\$2,462,252,859	-0.22%	80%	11 61%	75%	17.55%	93%
Invesco Van Kampen Mid Cap Gr A	VGRAX	1.04%	\$1,891,989,133	-1.72%	78%	8.66%	75%	19.77%	74%
Invesco Dynamics Inv	FIDYX	1.02%	\$821,481,822	-1.76%	80%	9.18%	70%	21.21%	68%
T. Row e Price Global Stock	PRGSX	1.00%	\$513,696,057	0.12%	78%	9.77%	54%	11.82%	68%
JHancock US Global Leaders Gr A	USGLX	0.99%	\$570,665,220	0.38%	59%	16 58%	14%	33.99%	3%
T. Row e Price Media & Telecommunications	PRMTX	0.97%	\$2,176,042,473	1.34%	75%	20 59%	12%	28.47%	12%
Hodges Pure Contrarian Retl	HDPCX	0.95%	\$6,538,442	-0.27%	28%	19 01%	2%	20.88%	77%
T. Row e Price Science & Tech	PRSCX	0.93%	\$2,691,539,999	-3.08%	96%	7.42%	93%	15.44%	92%
VALIC Company I Science & Technology	VCSTX	0.93%	\$239,494,861	-0.85%	51%	13 67%	58%	21.83%	64%
Hartford Grow th Opportunities B	HGOBX	0.91%	\$1,878,737,839	0.00%	74%	20 86%	3%	25.27%	48%
Oppenheimer Main Street A	MSIGX	0.90%	\$5,199,383,488	2.20%	7%	14.49%	16%	30.19%	6%
Hartford Grow th Opportunities HLS IA	HAGOX	0.89%	\$1,068,479,670	0.14%	69%	21 83%	2%	26.91%	35%
MassMutual Premier	MSSAX	0.87%	\$159 288 656	2 21%	7%	14 29%	18%	29 78%	7%

Still, the Morgan Stanley funds' large stakes raise questions about whether the firm's role as lead underwriter influenced decisions.

A large investment bank that simultaneously buys and sells shares in any company "is in this conflicted position," said Frank Partnoy, a law professor at the University of San Diego who worked for Morgan Stanley in the 1990s. "This time it didn't work out."

The funds span the \$1.6 billion Focus Growth fund to the \$2.5 million Institutional Global Advantage fund.

Morgan Stanley's funds don't appear to have violated Securities and Exchange Commission rules limiting investments in offerings underwritten by an affiliate. SEC rules allow bank-affiliated mutual funds to participate in offerings in which the bank's investment bankers are advising the company, as long as the fund managers don't buy more than 25% of the deal and they buy the shares from a different bank.

The concentration of Morgan Stanley's funds stands out when compared with funds operated by other large institutional holders of Facebook stock.

Morgan Stanley Focus Growth Portfolio had 5.7% of its assets in Facebook shares as of July 31, according to Morgan Stanley's website, while Morgan Stanley Institutional Opportunity Portfolio had 5.5% and Morgan Stanley Institutional Growth Portfolio had 4.8%. Others among the eight Morgan Stanley mutual funds range between 3.6% and 4.6%. Those proportions ranged between 5% and 7.8% on June 30, according to the most recent Morningstar data that included other fund families.

"It's surprising that so many Morgan Stanley affiliated funds out of the thousands of mutual funds show up as having http://www.fbcoverup.com/docs/Morgan-Stanley-Funds-In-Big-Facebook-Bet-WALL-STREET-JOURNAL-Aug-24-2012.html

extremely big weights," said Jay Ritter, a professor of finance at the University Florida.

Morgan Stanley isn't the largest institutional holder of Facebook.

Larger holders by dollar value include Fidelity Investments, <u>T. Rowe Price Group</u>Inc. TROW -0.79% and Goldman Sachs Asset Management, a unit of underwriter <u>Goldman Sachs Group</u> Inc. GS -0.24% Goldman also owned Facebook shares before its IPO

Goldman's most concentrated mutual fund position in Facebook was the Technology Tollkeeper fund, with Facebook making up 2.85% of its portfolio as of the end of June.

No mutual funds operated by Fidelity or T. Rowe Price, two other large institutional holders, publicly reported holding more than 1% of their portfolios in Facebook through June.

Many of the Morgan Stanley funds are sold to institutions only, and require a \$5 million minimum investment.

Morgan Stanley Multicap Growth Fund—one fund open to retail investors, including Morgan Stanley Smith Barney brokers—had a stake in Facebook as early as November 2010, when Facebook shares were valued at about \$13. They closed Thursday at \$19.44, down 49% since the IPO.

In June, a commentary on Morgan Stanley's fund website noted that Facebook and other technology stocks were "the leading detractor in the portfolio this quarter," attributing the decline in Facebook shares "to post-IPO volatility."

Under SEC rules, mutual fund managers also are bound by fiduciary duties to look out for their investors' interests over their own.

Read More

- Deal Journal: Who Else Has a Big Bet on Facebook?
- <u>Nasdaq's Facebook Plan Under Fire</u>

There's no sign that fund managers at Morgan Stanley bought Facebook shares because of the firm's underwriting relationship with Facebook, or to help curry favor with Facebook executives who chose Morgan Stanley for a key underwriting assignment in the spring IPO.

Mr. Ritter cited "psychological factors" as a possible explanation for the large

investments, driven by the fact that many of the funds owned a big chunk of Facebook shares before the company sold shares to the public.

"There's a tendency to fall in love with what you've got rather than stepping back," said Mr. Ritter. Many Morgan Stanley funds added to their pre-public stakes during the month of the IPO—a sign, he said, that "they were drinking the Kool-Aid and became true believers."

Morgan Stanley has streamlined its mutual fund business under Gregory Fleming, who runs both the firm's asset management and wealth management units. Morgan Stanley's asset management at the end of June managed \$311 billion and produced \$456 million in revenues.

Morgan Stanley funds with the strongest liking for Facebook are overseen by Dennis Lynch, the firm's head of growth investing. A Morgan Stanley spokesman declined to comment on behalf of Mr. Lynch.

Write to Aaron Lucchetti at aaron.lucchetti@wsj.com and Telis Demos at Telis.Demos@wsj.com

Source: The Wall Street Journal Online

Recent trades on markets that allow investors to buy and sell shares in private companies have put a market value of around \$75 billion on the company.

The Facebook investment complements other tech holdings at the firm, including a 2009 stake in Twitter and an investment in Groupon Inc. made late last year. In 2007, T. Rowe made an initial investment in Ning and in 2010 invested in YouKu.com.

Among the T. Rowe funds now invested in Facebook are the Science & Technology Fund, New America Growth Fund, Media & Telecommunications Fund, as well as broader funds including the Balanced Fund, Global Stock Fund and the Blue Chip Growth Fund. T. Rowe's funds now have a total investment of \$86.8 million in Groupon, \$66.6 million in Twitter and \$114.7 million in YouKu.com, according to the filings.

T. Rowe declined to comment on how the Facebook shares were purchased. A Facebook spokesman declined to comment.

Geoffrey Fowler contributed to this article.

Corrections & Amplifications

An earlier version of this online article incorrectly said T. Rowe Price invested \$55.4 million in Facebook and \$22 million in Angie's List. The firm invested \$190.5 million and \$35.4 million, respectively, in the two companies.

Write to Mary Pilon at mary.pilon@wsj.com

Copyright 2013 Dow Jones & Company, Inc. All Rights Reserved

This copy is for your personal, non-commercial use only. Distribution and use of this material are governed by our Subscriber Agreement and by copyright law. For non-personal use or to order multiple copies, please contact Dow Jones Reprints at 1-800-843-0008 or visit www.djreprints.com

Print

Fidelity.com

Mutual Funds and Taxes

Distributions from mutual funds occur for several different reasons and are subject to differing tax rates. Many mutual funds bundle most of their payouts into single, net distributions at the end of each year.

Whenever a mutual fund company passes earnings and other payouts to shareholders, it's known as a distribution. The major distribution for most funds comes at the end of each year, when net amounts are calculated—capital gains and other earnings minus the expenses of running the funds.

It's up to you to report mutual fund transactions on your tax return, as well as pay the appropriate taxes on each type of fund income.

Distributions and your taxes

If you hold shares in a taxable account, you are required to pay taxes on mutual fund distributions, whether the distributions are paid out in cash or reinvested in additional shares. The funds report distributions to shareholders on IRS Form 1099-DIV after the end of each calendar year.

For any time during the year you bought or sold shares in a mutual fund, you must report the transaction on your tax return and pay tax on any gains and dividends. Additionally, as an owner of the shares in the fund, you must report and potentially pay taxes on transactions conducted by the fund, that is, whenever the fund sells securities.

If you move between mutual funds at the same company, it may not feel like you received your money back and then reinvested it; however, the transactions are treated like any other sales and purchases, and so you must report them and pay taxes on any gains.

For federal tax purposes, ordinary income is generally taxed at higher rates than qualified dividends and long-term capital gains. The chart below illustrates how each type of mutual fund income is taxed.

Mutual funds in retirement and college savings accounts

Certain accounts, such as individual retirement and college savings accounts, are tax-advantaged. If you have mutual funds in these types of accounts, you pay taxes only when earnings or pre-tax contributions are withdrawn. This information will usually be reported on Form 1099-R.

Type of distribution	Definition	Federal income tax treatment
Long-term capital gains	Net gains from the sale of shares held for more than one year; may include some distributions received from investments held by the fund	Subject to the capital gains rates, usually lower than the ordinary income tax rates
Short-term capital gains	Net gains from the sale of shares held for one year or less	May be treated as ordinary dividends, thus taxable at ordinary income tax rates
Qualified dividends	Dividends from common stock of domestic corporations and qualifying foreign corporations	Normally taxed as long-term capital gains (subject to certain holding period and hedging restrictions)
Ordinary or non-qualified dividends	Investment income earned by the fund from interest and non-qualified dividends minus expenses; often used as a blanket term that includes all taxable income except long-term capital gains.	Taxable at ordinary income tax rates
Tax-exempt interest	Some or all interest on certain bonds, usually state or local municipal bonds, designated as tax-exempt	Not taxable for federal tax purposes; may be subject to state and/or local taxes, depending on your resident state and the type of bonds purchased
Taxable interest	Interest on fixed-income securities	Taxable at ordinary income tax rates
Federal interest	Interest on federal debt instruments	Taxable at ordinary federal income tax rates, but exempt from state income tax
Required distributions	Non-investment income required to be distributed by the fund (such as foreign currency gains that are taxed as ordinary income when distributed)	Taxed as ordinary income
Return of capital	A portion of your invested principal returned to you	Not taxable

When there is no distribution

If a mutual fund does not have any capital gains, dividends, or other payouts, no distribution may occur. There may also be a non-taxable distribution. Shareholders will not be required to pay taxes if the fund

"My funds are doing great—I must owe a lot in taxes."

-	Contrafund 12-31-2012	Other Fidelity "dark pool" funds held by judges and Obama cabinet:
-	Contrafund K 12-31-2012	 Leonard P. Stark, Dist. Crt. Del. Stephen G. Breyer, Sup. Crt. Glarence Thomas, Sup. Crt.
FCNKX	FCNTX and/or FCNKX held by <i>Leader v. Facebook</i> judges & Obama administration officials: 1. John G. Roberts, Jr., Supreme Court 2. Kimberly A. Moore, Federal Circuit 3. Evan J. Wallach, Federal Circuit 4. Howard K. Koh, Health & Human Services 5. Eric H. Holder, Attorney General	 4> Rebecca M. Blank, Com. Sec., USPTO 5> Cameron F. Kerry, Com. GC, USPTO 6. Timothy Geitner, Treas. Sec. 7. Steven Chu, Energ. Sec. 8. David S. Kris, Just. 9. Donald M. Remy, Army 101 Obama Cabinet Members & 11 Federal
	 John J. Sullivan, Federal Election Commission Carmel M. Martin, Education Ivan K. Fong, Homeland Security Alison J. Nathan, White House Denis R. McDonough, White House 	Judges involved with <i>Leader v. Facebook</i> hold one or more Fidelity Funds. 30+ Fidelity Funds invested (via Fid. Central Fund) in Facebook pre-IPO dark pools.

Code of Conduct for United States Judges:

Yellow Highlight = Notorious Facebook collaborator

"Avoid even the appearance of impropriety."

<i>No</i> .	Conflict	Notorious Facebook collaborators in whom Fidelity Contrafund also holds shares and other rights	Shares	Value (000s)
1	Leader* patent theft	Accenture PLC Class A ^a	12,015,464	\$799,028
2	Leader patent theft	athenahealth, Inc. (a) ^b	1,371,392	100,729
3	Leader patent theft	Boston Scientific Corp. (a) ^c	956,300	5,480
4	FB Dark Pools	Charles Schwab ^d	997,500	14,324
5	Accel Partners	Dropbox, Inc. Series A (h) e	1,260,898	11,410
6	Accel Partners	Dropbox, Inc. (h) ^e	5,464,028	49,445
7	Microsoft	Expedia, Inc. (Microsoft) ^f	644,487	39,604
8	Patent Infringer	Facebook, Inc. Class A ^g	24,588,325	654,787
9	FB Dark Pools	Fidelity Cash Central Fund, 0.18% (b) h	1,072,093,617	1,072,094
10	FB Dark Pools	Fidelity National Information Services, Inc. ^h	4,527,299	157,595
11	FB Dark Pools	Fidelity Securities Lending Cash Central Fund, 0.18% (b)(c) ^h	218,692,235	218,692
12	FB Dark Pools	Goldman Sachs Group, Inc. ⁱ	347,800	44,365
13	Leader patent theft	IBM Corp. ^j	915,236	175,313
14	FB Dark Pools	JPMorgan Chase & Co. ^k	4,560,232	200,513
15	Leader patent theft	LinkedIn Corp. (a) ¹	2,244,889	257,758
16	FB Dark Pools	Morgan Stanley ^m	2,406,700	46,016
17	FB Dark Pools	State Street Corp. ⁿ	2,594,400	121,963
18	FB Dark Pools	T. Rowe Price Group, Inc. ^o	275,000	17,911
19	Leader patent theft	Tesla Motors, Inc. (a) ^p	1,968,741	66,681
20	Accel Partners	Wal-Mart Stores, Inc. ⁹	13,839,600	944,276
21	FB Dark Pools	Workday, Inc. ^r	1,037,800	56,560
22	FB Dark Pools	Workday, Inc. (h) ^r	1,223,783	60,027
		TOTAL		\$5,103,105

* Leader Technologies, Inc., Columbus, Ohio, U.S. Patent No. 7,139,761.

Fidelity	Со	ntrafund 12-31-2012	1	er Fidelity "dark pool" funds held by
-			jud	ges and Obama cabinet:
FCNTX			1>	Leonard P. Stark, Dist. Crt. Del.
Fidelity	Co	ntrafund K 12-31-2012	2.	<mark>Stephen G. Breyer</mark> , Sup. Crt.
-			3.	Clarence Thomas , Sup. Crt.
FCNKX	FCN	TX and/or FCNKX held by Leader v. Facebook judges &	4>	Rebecca M. Blank <mark>,</mark> Com. Sec., USPTO
	Oba	ma administration officials:	-5>	Cameron F. Kerry , Com. GC, USPTO
	1.	John G. Roberts, Jr., Supreme Court	6.	Timothy Geitner , Treas. Sec.
	2.	Kimberly A. Moore, Federal Circuit	7.	Steven Chu, Energ. Sec.
	3.	Evan J. Wallach, Federal Circuit	8.	David S. Kris, Just.
	4.	Howard K. Koh, Health & Human Services	9.	Donald M. Remy , Army
	5.	Eric H. Holder, Attorney General		·
	6.	John J. Sullivan, Federal Election Commission	101	Obama Cabinet Members & <mark>11 Federal</mark>
	7.	Carmel M. Martin, Education	Jud	Jes involved with <i>Leader v. Facebook</i>
	8.	Ivan K. Fong, Homeland Security	holo	d one or more Fidelity Funds. 30+
	9.	Alison J. Nathan, White House	Fide	elity Funds invested (via Fid. Central
	10.	Denis R. McDonough, White House	1	d) in Facebook pre-IPO dark pools.

Common Stocks - 98.7%

Common Stocks - 20.770		
	Shares	Value (000s
CONSUMER DISCRETIONARY - 20.0%		
Automobiles - 0 2%		
Hyundai Motor Co.	397,072	\$ 82,38
Tesla Motors, Inc. (a)	1,968,741	<u>66,681</u>
		149,06
Internet & Catalog Retail - 2.8%		
Amazon.com, Inc. (a)	5,901,237	1,482,03
Expedia, Inc.	644,487	39,604
Liberty Media Corp.:		
Interactive Series A (a)	2,547,100	50,12
CVS Caremark Corp.	10,048,00	485,82
Fresh Market, Inc. (a)	1,452,43	69,84
Wal-Mart Stores, Inc.	13,839,60	944,276
Whole Foods Market, Inc.	661,35	50 <u>60,40</u>
Health Care Equipment & Supplies - 1.0%		
Baxter International, Inc.		948,000 196,514
Boston Scientific Corp. (a)	9	956,300 5,480
CareFusion Corp. (a)	(521,900 17,774
FINANCIALS - continued		
Capital Markets - continued		
Charles Schwab Corp.		97,500 \$ 14,324
Goldman Sachs Group, Inc.		47,800 44,365
Morgan Stanley		06,700 46,016
State Street Corp.		94,400 121,963
T. Rowe Price Group, Inc.	2	75,000 <u>17,911</u>
		<u>261,84</u>
Diversified Financial Services - 0.5%	10/0 700	
Citigroup, Inc.	4,962,702	196,32
JPMorgan Chase & Co.	4,560,232	200,513
Kotak Mahindra Bank Ltd.	1,183,309	<u>14.14</u>
Health Care Technology - 0.7%		410,97
athenahealth, Inc. (a)	1,371,392	100,729

Cerner Corp. (a)

6,251,149

485,339

Fidelity Co	ontrafund 12-31-2012	Other Fidelity "dark pool" funds held by
-		judges and Obama cabinet:
FCNTX		1> Leonard P. Stark, Dist. Crt. Del.
Fidality C	ontrafund K 12-31-2012	2. Stephen G. Breyer, Sup. Crt.
Fluency Co		3. Clarence Thomas , Sup. Crt.
FCNKX FC	NTX and/or FCNKX held by Leader v. Facebook judges	4> Rebecca M. Blank, Com. Sec., USPTO
	pama administration officials:	5> Cameron F. Kerry, Com. GC, USPTO
1.	John G. Roberts, Jr., Supreme Court	6. Timothy Geitner , Treas. Sec.
2.	Kimberly A. Moore, Federal Circuit	7. Steven Chu, Energ. Sec.
3.	Evan J. Wallach, Federal Circuit	8. David S. Kris , Just.
4.	Howard K. Koh, Health & Human Services	9. Donald M. Remy , Army
5.	Eric H. Holder, Attorney General	
6.	John J. Sullivan, Federal Election Commission	101 Obama Cabinet Members & 11 Federal
7.	Carmel M. Martin, Education	Judges involved with Leader v. Facebook
8.	Ivan K. Fong, Homeland Security	hold one or more Fidelity Funds. 30+

- Alison J. Nathan, White House 9.
- 10. Denis R. McDonough, White House

k hold one or more Fidelity Funds. 30+ Fidelity Funds invested (via Fid. Central Fund) in Facebook pre-IPO dark pools.

Electronic Equipment & Components - 0.7%		
Amphenol Corp. Class A (e)	9,418,529	609,379
Internet Software & Services - 8.3%		
Akamai Technologies, Inc. (a)	876,731	35,867
Constant Contact, Inc. (a)(d)	1,038,840	14,762
Cornerstone OnDemand, Inc. (a)	1,906,002	56,284
Dropbox, Inc. (h)	5,464,028	49,445
eBay, Inc. (a)	16,805,428	857,413
Equinix, Inc. (a)	690,600	142,402
ExactTarget, Inc.	1,732,500	34,650
Facebook, Inc. Class A	24,588,325	<u>654,787</u>
Google, Inc. Class A (a)	6,291,877	4,463,269
LinkedIn Corp. (a)	2,244,889	257,758
MercadoLibre, Inc. (d)	479,359	37,663
Rackspace Hosting, Inc. (a)	916,400	68,061
Web.com Group, Inc. (a)	193,103	2,858
Yahoo!, Inc. (a)	17,717,200	352,572
		7,027,791

IT Services - 5.7%		
Accenture PLC Class A	12,015,464	799,028
Alliance Data Systems Corp. (a)(e)	2,731,011	395,341
Cognizant Technology Solutions Corp. Class A (a)	479,600	35,514
Fidelity National Information Services, Inc.	4,527,299	157,595
Fiserv, Inc. (a)	3,073,955	242,935
FleetCor Technologies, Inc. (a)	812,251	43,577
Gartner, Inc. Class A (a)	362,200	16,668
IBM Corp.	915,236	175,313
MasterCard, Inc. Class A	2,603,058	1,278,830
Paychex, Inc.	253,100	7,882
Syntel, Inc.	28,841	1,546
Vantiv, Inc.	132,971	2,715
Visa, Inc. Class A	10,661,179	1,616,022

4,772,966

Fidelity	Contrafund 12-31-2012	Other Fidelity "dark pool" funds held by judges and Obama cabinet:
-	Contrafund K 12-31-2012	 Stephen G. Breyer, Sup. Crt. Glarence Thomas, Sup. Crt.
FCNKX	FCNTX and/or FCNKX held by Leader v. Facebook judges & Obama administration officials:	4> Rebecca M. Blank, Com. Sec., USPTO 5> Cameron F. Kerry, Com. GC, USPTO
	 John G. Roberts, Jr., Supreme Court Kimberly A. Moore, Federal Circuit 	 Timothy Geitner, Treas. Sec. Steven Chu, Energ. Sec.
	 Evan J. Wallach, Federal Circuit Howard K. Koh, Health & Human Services 	 Bavid S. Kris, Just. Donald M. Remy, Army
	 Eric H. Holder, Attorney General John J. Sullivan, Federal Election Commission Garmel M. Martin, Education 	101 Obama Cabinet Members & <mark>11 Federal</mark> Judges involved with <i>Leader v. Facebook</i>

IVan K. Fong, Homeland Security

Alison J. Nathan, White House

10. Denis R. McDonough, White House

hold one or more Fidelity Funds. 30+

Fidelity Funds invested (via Fid. Central

Fund) in Facebook pre-IPO dark pools.

Software - 3.0%		
Splunk, Inc.	1,301,088	37,758
Symantec Corp. (a)	8,309,100	156,294
Trion World Network, Inc. warrants 8/10/17 (a)(h)	124,282	0*
Ultimate Software Group, Inc. (a)	614,846	58,048
VMware, Inc. Class A (a)	1,141,600	107,470
Workday, Inc.	1,037,800	56,560
Workday, Inc. (h)	1,223,783	60,027

INFORMATION TECHNOLOGY - 0.0%

8.

9.

Internet Software & Services - 0.0%		
Dropbox, Inc. Series A (h)	1,260,898	<u>11,410</u>

Other Affiliated Issuers

An affiliated company is a company in which the Fund has ownership of at least 5% of the voting securities. Fiscal year to date transactions with companies which are or were affiliates are as follows:

A CC11:-	4-
Апша	re

Affiliate (Amounts in thousands)	Value, beginning of period	Purchases	Sales Proceeds	Dividend Income	Value, end of period
Alliance Data Systems Corp.	\$ 156,000	\$ 152,954	\$ -	\$ -	\$ 395,341
Allot Communications Ltd. Amphenol Corp.	-	53,271	-	-	37,894
Class A	506,556	70,663	159,917	4,031	609,379
athenahealth, Inc.	45,749	131,579	81,322	-	-
Avion Gold Corp.	59,448	-	3,525	-	-
B2Gold Corp.	83,805	15,738	-	-	112,214
B2Gold Corp. (144A)	17,807	-	-	-	20,937



10. Denis R. McDonough, White House

Judges involved with *Leader v. Facebook* hold one or more Fidelity Funds. 30+ Fidelity Funds invested (via Fid. Central Fund) in Facebook pre-IPO dark pools.

Relationship to Facebook (Conflict of Interest):

No.	Entity/Person	Description of the relationship to Facebook principals
а.	Accenture Appointed to replace CGI Federal as contractor responsible for HealthCare. This appointment appears to be out of one Facebook cartel pocket (Michel Obama (CGI Federal), Todd Y. Park, Robert Kocher, Ann H. Lamont) and into another cartel participant. The site continues to make intimate use of Face and Leader Technologies' social networking invention, including the false of that the technology is "Open Source." "Accenture to Take Over Fixing HealthCare.gov Website" by Stephanie Arm The Wall Street Journal, Jan. 12, 2014 <http: articles="" news="" online.wsj.com="" sb1000142405270230381970457933<br="">287311118>.</http:>	
b.	athenahealth Inc.	Founded by Todd Y. Park, Barack Obama's current U.S. Chief Technology Officer, former chief technology officer at U.S. Health & Human Services, chief architect of HealthCare.gov. athenahealth [sic] makes claims that social networking technology is "open source" without justification. Robert Kocher MD, Pres. Obamacare architect and member of the National Economic Gouncil led by Lawrence "Larry" Summers is a director of U.S. CTO Todd Y. Park's Castlight Health. Park's bother David Y.Park is chief operating officer of athenahealth. Ann H. Lamont, Meritech Management, a large Facebook investor, is also a Castlight Health director. Obama's Chief Tech Officer Todd Y. Park Mired in Conflicts of Interest - Park misled the House Oversight Committee about his knowledge and role in HealthCare.gov" by Americans For Innovation, Nov. 15, 2013 < <u>http://americans4innovation.blogspot.com/2013/11/obamas-chief-tech-</u>

Fidelity FCNTX	Contrafund 12-31-2012	Other Fidelity "dark pool" funds held by judges and Obama cabinet: 1> Leonard P. Stark, Dist. Crt. Del.
-	Contrafund K 12-31-2012	 Stephen G. Breyer, Sup. Crt. Glarence Thomas, Sup. Crt.
FCNKX	FCNTX and/or FCNKX held by Leader v. Facebook judges & Obama administration officials: 1. John G. Roberts, Jr. , Supreme Court	 4> Rebecca M. Blank, Com. Sec., USPTO 5> Cameron F. Kerry, Com. GC, USPTO 6. Timothy Geitner, Treas. Sec.
	 Kimberly A. Moore, Federal Circuit Evan J. Wallach, Federal Circuit Howard K. Koh, Health & Human Services 	 Steven Chu, Energ. Sec. Bavid S. Kris, Just. Donald M. Remy, Army
	 Eric H. Holder, Attorney General John J. Sullivan, Federal Election Commission Carmel M. Martin, Education Ivan K. Fong, Homeland Security 	101 Obama Cabinet Members & <mark>11 Federal</mark> Judges involved with <i>Leader v. Facebook</i> hold one or more Fidelity Funds. 30+
	9. Alison J. Nathan, White House 10. Denis R. McDonough, White House	Fidelity Funds invested (via Fid. Central Fund) in Facebook pre-IPO dark pools.

		<u>officer-todd-y-park.html</u> >.
c.	C. Boston Scientific Site of a Leader Technologies beta testing site in the fall of 2003 for its in now called "social networking," where companies owned by Accel Partner elicited trade secrets information just a month before Mark Zuckerberg H into the Harvard House sites on Oct. 28, 2003. Several months later, Face was on the market, supported by Facebook's largest shareholder and dim Accel Partners, James W. Breyer, Managing Partner, along with Facebook director Reid Hoffman, also CEO of LinkedIn, and along with one of Faceb largest shareholders and director, Peter Thiel.	
		See Leader Technologies, Inc. v. Facebook, Inc., 08-cv-862-JJF-LPS (D.Del. 2008) Trial Transcripts; See also Leader v. Facebook FULL DOCKET Case 08-cv-862 JJF/LPS (D.Del. 2008) < <u>http://www.scribd.com/doc/61256189/Leader-v-</u> Facebook-FULL-DOCKET-Case-08-cv-862-JJF-LPS-D-Del-2008>.
d.	Charles Schwab	Given the number of funds (Fidelity, T.RowePrice, Blackrock, Goldman Sachs, Morgan Stanley, JPMorgan , etc.) in which Schwab invests co-terminously with various members of the Facebook cartel, a reasonable person will assume by inference that Schwab has inside knowledge of which funds would benefit disproportionately by the Facebook IPO et al.
e.	Dropbox, Inc.	This company is funded by Facebook's former director and largest shareholder James W. Breyer, Accel Partners LLP, and Goldman Sachs, among others. <u>http://www.crunchbase.com/company/dropbox</u>
f.	Expedia	Notoriously known to be owned by Microsoft , one of Facebook's largest shareholders. Microsoft is a "Leader" in the "Leaders Circle" at the Federal Circuit Bar Association . Microsoft was formerly represented by Thomas G . Hungar of Gibson Dunn LLP during the <i>Microsoft v. i4i</i> proceedings. Hungar also represented the Federal Circuit judges and the Federal Circuit Bar Association in a 2010 conflicts of interest matter, yet failed to disclose these conflicts of interest when the <i>Leader v. Facebook</i> matter came before the Federal Circuit.

CNTX	FCNTX and/or Obama admir 1. John G. R 2. Kimberly 3. Evan J. W 4. Howard I 5. Eric H. Ho 6. John J. Su 7. Carmel M 8. Ivan K. Fo 9. Alison J.	afund 12-31-2012 afund K 12-31-2012 FCNKX held by Leader v. Facebook judges & histration officials: Oberts, Jr., Supreme Court A Moore, Federal Circuit allach, Federal Circuit A Moore, Federal Circuit CKoh, Health & Human Services Obert, Attorney General Illivan, Federal Election Commission A. Martin, Education Mg, Homeland Security Nathan, White House McDonough, White House	Other Fidelity "dark pool" funds held by judges and Obama cabinet: 1 Leonard P. Stark, Dist. Crt. Del. 2. Stephen G. Breyer, Sup. Crt. 3. Clarence Thomas, Sup. Crt. 4 Rebecca M. Blank, Com. Sec., USPTO 5 Cameron F. Kerry, Com. GC, USPTO 6. Timothy Geitner, Treas. Sec. 7. Steven Chu, Energ. Sec. 8. David S. Kris, Just. 9. Donald M. Remy, Army 101 Obama Cabinet Members & 11 Federal Judges involved with Leader v. Facebook hold one or more Fidelity Funds. 30+ Fidelity Funds invested (via Fid. Central Fund) in Facebook pre-IPO dark pools.
g. Face	book	Microsoft. The Federal Circuit Bar Associa Accessed Sep. 30, 2012 < <u>http://www.scrit</u> Circuit-Bar-Association-Leaders-Circle-We On July 27, 2010, found guilty of infringin No. 7,139,761 on 11 of 11 claims. The verdit However, Facebook presented no hard eve well-settled tests, e.g. <i>Pfaff Electronics</i> ar Federal Circuit affirmed the lower court a arguments for on-sale bar and fabricating Facebook in the secrecy of chambers, witt Roberts refused to take Leader Technolog Tellingly, the judges in this case hold this Justice John G. Roberts, Federal Circuit Juc Circuit Judge Evan J. Wallach . It is notoriously known that during the per President Obama's political organization for America exploited over 47 million "lik technology, to raise money and influence Petition for Writ of Certiorari <i>Leader Tech</i> 617, Nov. 16, 2012 < <u>http://www.scribd.c</u> of-Certiorari-Leader-Technologies-Inc-v-F Court-Nov-16-212-clickable-citations>. Organizing for Action: Our Founding Mem 2013. Accessed by May 25, 2013 < <u>http:// members</u> >. Barack Obama. Facebook Fan Page. Acces < <u>https://www.facebook.com/barackoba</u>	bd.com/doc/108466240/The-Federal- abpage-Accessed-Sep-30-2012>. g Leader Technologies, Inc. U.S. Patent ct was split with a ruling of on-sale bar, ridence and failed to perform any of the d Group One v. Hallmark Cards. The fter rejecting the lower court's gnew evidence on argument for hout a hearing. Chief Justice John G. gies' Petition for Writ of Certiorari. Fidelity Contrafund stock, namely Chief dge Kimberly A. Moore and Federal andency of the Leader v. Facebook trial, via Obama for America and Organizing es' on Facebook, an infringed voters in the 2008 and 2012 elections. Inologies, Inc., v. Facebook, Inc. No. 12- om/doc/113545399/Petition-for-Writ- acebook-Inc-No-12-617-U-S-Supreme-

FC Fi	NTX	(lity	FCNTX and/or Obama admir 1. John G. R 2. Kimberly 3. Evan J. W 4. Howard I 5. Eric H. Ho 6. John J. Su 7. Carmel I 8. Ivan K. Fo 9. Alison J.	afund 12-31-2012 afund K 12-31-2012 FCNKX held by Leader v. Facebook judges & istration officials: oberts, Jr., Supreme Court A. Moore, Federal Circuit allach, Federal Circuit A. Moore, Federal Circuit CKoh, Health & Human Services older, Attorney General Illivan, Federal Election Commission Martin, Education Mg, Homeland Security Nathan, White House McDonough, White House	Other Fidelity "dark pool" funds held by judges and Obama cabinet: 1 Leonard P. Stark, Dist. Crt. Del. 2. Stephen G. Breyer, Sup. Crt. 3. Clarence Thomas, Sup. Crt. 4 Rebecca M. Blank, Com. Sec., USPTO 5 Cameron F. Kerry, Com. GC, USPTO 6. Timothy Geitner, Treas. Sec. 7. Steven Chu, Energ. Sec. 8. David S. Kris, Just. 9. Donald M. Remy, Army 101 Obama Cabinet Members & 11 Federal Judges involved with Leader v. Facebook hold one or more Fidelity Funds. 30+ Fidelity Funds invested (via Fid. Central Fund) in Facebook pre-IPO dark pools.
				Screen-Capture-Apr-16-2013-11-36am-AM Barack Obama Contributors, 2012 Federa Kronish LLP (Facebook attorneys; adviser appointments of Leonard P. Stark and Eva 12/31/2012 < <u>http://www.fec.gov/disclo</u>	l Election Cycle, Cooley Godward to Barack Obama on the judicial an J. Wallach) donors through
•	h.	Fidel	ity	Fund manager Robert C. Ketterson is a bu Facebook's largest shareholder and former Partners LLC . Breyer and Ketterson served Venture Capital Association which also in (now CFO of Accel Partners LLP) and Ann Park's companies athenaheaith and Gasti current Obamacare and HealthCare.gov s athenahealth and Castlight Health with R member of the National Economic Counce former director of the Council where he counce underwriters and large shareholders, Gold the direction of JPMorgan Ghase and Jam	er chairman, James W. Breyer, Accel d for years as director of the National acluded Vangaurd'S Anne Rockhold H. Lamont, director of U.S. CTO Todd Y. light Health which are embroiled in candals. Lamont serves as a director of Obert Kocher, Obamacare architect and il with Lawrence "Larry" Summers, oversaw the bailout of Facebook dman Sachs and Morgan Stanley under
	i.	Gold Sach		Facebook's underwriter and large investor received a \$13+ billion 2008 stimulus gran collaborator Lawrence "Larry" Summers , w hundreds of thousands in speaking stipen among other perks. Goldman is also noto business partner with Russian oligarchs A Milner is a World Bank protégé of Summe Sheryl K. Sandberg .	nt which was overseen by Facebook who had just recently received ids from Goldman earlier that year, riously known to be a Moscow, Russia lisher Usmanov and Yuri Milner . Yuri
				Briefing for Representative Jim Jordan (O American and Russian Opportunists Unde Corrupting U.S. Financial and Judicial Syst < <u>http://www.scribd.com/doc/110575673</u> Jordan-OH-HOUSE-OVERSIGHT-COMMIT	ermining U.S. Sovereignty and ems, Oct. 19, 2012 <u>/Briefing-for-Representative-Jim-</u>

Fidelity	Со	ntrafund 12-31-2012	Oth	er Fidelity "dark pool" funds held by
-			judę	ges and Obama cabinet:
FCNTX			1>	Leonard P. Stark , Dist. Crt. Del.
Fidelity	Co	ntrafund K 12-31-2012	2.	Stephen G. Breyer , Sup. Crt.
-			3.	Clarence Thomas, Sup. Crt.
FCNKX	FCN	TX and/or FCNKX held by Leader v. Facebook judges &	4>	Rebecca M. Blank, Com. Sec., USPTO
		ma administration officials:	-5>	Cameron F. Kerry , Com. GC, USPTO
	1.	John G. Roberts, Jr., Supreme Court	6.	Timothy Geitner , Treas. Sec.
	2.	Kimberly A. Moore, Federal Circuit	7.	Steven Chu, Energ. Sec.
	3.	Evan J. Wallach, Federal Circuit	8.	David S. Kris, Just.
	4.	Howard K. Koh, Health & Human Services	9.	Donald M. Remy , Army
	5.	Eric H. Holder, Attorney General		
	6.	John J. Sullivan, Federal Election Commission	101	Obama Cabinet Members & <mark>11 Federal</mark>
	7.	Carmel M. Martin, Education	Judg	Jes involved with <i>Leader v. Facebook</i>
	8.	Ivan K. Fong, Homeland Security	holo	d one or more Fidelity Funds. 30+
	9.	Alison J. Nathan, White House	Fide	lity Funds invested (via Fid. Central
	10.	D enis R. McDonough , White House		d) in Facebook pre-IPO dark pools.

		Opportunists-Undermining-U-S-Sovereignty-and-Corruptin>.
j.	IBM	IBM sold Facebook 750 patents during the pendency of Leader v. Facebook. The former Director of the U.S. Patent Office, David J. Kappos , systematically failed to disclose his bias toward Facebook's and IBM's interests regarding all matters related to Facebook's intellectual property claims; neither has USPTO staff. Additionally, Facebook's patent counsel in these IBM transactions is Fenwick & West LLP who has substantial conflicts of interest since the firm formerly represented Leader Technologies, Inc. in 2002-2003—the company whose social networking technology is being infringed by Facebook.
		Prior to leaving his post as Director of the Patent Office, David J. Kappos ordered an unprecedented third reexamination of Leader Technologies' U.S. Patent No. 7,139,761 using arguments identical to those that Facebook lost on at trial and in two previous reexaminations. Magically, the Examiner accepted ALL of Facebook's arguments the fourth time around and is attempting to invalidate the entire patent, even claims that were not asserted at trial.
		In addition, former IBMer David J. Kappos established a Patent Office Facebook page for over 10,000 employees during the pendency of the <i>Leader v. Facebook</i> case.
		Petition for Writ of Certiorari <i>Leader Technologies, Inc., v. Facebook, Inc.</i> No. 12- 617, Nov. 16, 2012 < <u>http://www.scribd.com/doc/113545399/Petition-for-Writ-of-Certiorari-Leader-Technologies-Inc-v-Facebook-Inc-No-12-617-U-S-Supreme-Court-Nov-16-212-clickable-citations</u> >; <i>See</i> also PATENT OFFICE REMOVES CRITICAL LEADER V. FACEBOOK DISCLOSURE ITEMS by Americans For Innovation, Aug. 15, 2013 < <u>http://americans4innovation.blogspot.com/2013/08/uspto-conduct-parallels-foia.html</u> >.
		"Patent Office Removes Critical <i>Leader v. Facebook</i> Disclosure Items" by <i>Americans For Innovation</i> , Aug. 15, 2013 < <u>http://americans4innovation.blogspot.com/2013/08/uspto-conduct-parallels-</u> <u>foia.html</u> >; <i>See</i> also Kathryn W. Siehndel, FOIA Deputy Counsel, U.S. Patent

FCNT)	(lity	FCNTX and/o Obama admi 1. John G. I 2. Kimberl 3. Evan J. V 4. Howard 5. Eric H. H 6. John J. S 7. Carmel 8. Ivan K. F 9. Alison J.	rafund 12-31-2012 afund K 12-31-2012 rfCNKX held by Leader v. Facebook judges & nistration officials: Roberts, Jr., Supreme Court y A. Moore, Federal Circuit Vallach, Federal Circuit Xallach, Federal Circuit K. Koh, Health & Human Services older, Attorney General ullivan, Federal Election Commission M. Martin, Education Ong, Homeland Security Nathan, White House McDonough, White House	Other Fidelity "dark pool" funds held by judges and Obama cabinet: 1 Leonard P. Stark, Dist. Crt. Del. 2. Stephen G. Breyer, Sup. Crt. 3. Clarence Thomas, Sup. Crt. 4 Rebecca M. Blank, Com. Sec., USPTO 5 Cameron F. Kerry, Com. GC, USPTO 6. Timothy Geitner, Treas. Sec. 7. Steven Chu, Energ. Sec. 8. David S. Kris, Just. 9. Donald M. Remy, Army 101 Obama Cabinet Members & 11 Federal Judges involved with Leader v. Facebook hold one or more Fidelity Funds. 30+ Fidelity Funds invested (via Fid. Central Fund) in Facebook pre-IPO dark pools.
			Office FOIA Response re. Leader v. Faceb < <u>http://www.scribd.com/doc/160572991</u> Leader-v-Facebook-F-13-00218-Aug-7-201 < <u>https://docs.google.com/file/d/0B25fG</u> aring> and < <u>http://www.leader.com/doc</u> Leader-v-Facebook-F-13-00218-Aug-7-201 U.S. PATENT OFFICE PRESS RELEASE ANNO 20, 2010: "US Patent Office Page on Faceb 2010 < <u>http://www.scribd.com/doc/1619</u> Facebook-USPTO-Press-Release-May-20-2 < <u>https://docs.google.com/file/d/0B25fG2</u> <u>haring</u> >.	I/Patent-Office-FOIA-Response-re- 3>; also available at 2nEsMfqSWQ5SLJkbERjN0U/edit?usp=sh ss/Patent-Office-FOIA-Response-re- 3.pdf>. DUNCING ITS FACEBOOK PAGE, MAY book." USPTO Press Release, May 20, 14552/US-Patent-Office-Page-on- 2010>; See also
k.	JPMc Chas	•	Notoriously known to be directing the inv Rowe Price, Goldman Sachs regarding all Dimon. Gastlight Health and athenahealth Edward "Ned" Lamont, grandson of the fou Castlight Health and athenahealth are em HealthCare.gov scandal. U.S. CTO Todd Y. and Castlight Health. Park's brother, Davi officer at athenahealth. Todd Y. Park has they are clear to make the claim that Hea despite the evident <i>Leader v. Facebook</i> fr substantial amounts of Goldman Sachs, J which benefited remarkably from Faceboo	things Facebook via Chairman Jamie In Director Ann H. Lamont is married to under of JPMorgan, Thomas W. Lamont . Ibroiled in the Obamacare and Park is founder of both athenahealth d Y. Park , is the current chief operating advised the Obama administration that IthCare.gov technology is open source, auds, among others. The Lamont's hold PMorgan and Morgan Stanley holdings

Ann Huntress Lamont (a.k.a. Ann H. Lamont) and Edward M. ("Ned") investments in Facebook Club Funds, invested by 2006, prepared Nov. 26, 2013 <<u>http://www.scribd.com/doc/187452662/Ann-Huntress-Lamont-a-k-a-Ann-H-Lamont-and-Edward-M-Ned-investments-in-Facebook-Club-Funds-invested-by-2006-prepared-Nov-26-2013>; *See* also <<u>https://docs.google.com/file/d/0B2SfG2nEsMfqckwwdGg2Yy10NWs/edit</u>>.</u>

Fidelity	Со	ntrafund 12-31-2012	1	er Fidelity "dark pool" funds held by
FCNTX				ges and Obama cabinet:
			1>	Leonard P. Stark , Dist. Crt. Del.
Fidelity	Co	ntrafund K 12-31-2012	2.	Stephen G. Breyer , Sup. Crt.
-			3.	Clarence Thomas , Sup. Crt.
FCNKX	FCN	TX and/or FCNKX held by Leader v. Facebook judges &	4>	Rebecca M. Blank, Com. Sec., USPTO
	Oba	ma administration officials:	-5>	Gameron F. Kerry , Com. GC, USPTO
	1.	John G. Roberts, Jr., Supreme Court	6.	Timothy Geitner , Treas. Sec.
	2.	Kimberly A. Moore, Federal Circuit	7.	Steven Chu, Energ. Sec.
	3.	<mark>Evan J. Wallach</mark> , Federal Circuit	8.	David S. Kris, Just.
	4.	Howard K. Koh, Health & Human Services	9.	Donald M. Remy , Army
	5.	Eric H. Holder, Attorney General		
	6.	John J. Sullivan, Federal Election Commission	<mark>101</mark>	Obama Cabinet Members & <mark>11 Federal</mark>
	7.	Carmel M. Martin, Education	Jud	Jes involved with <i>Leader v. Facebook</i>
	8.	Ivan K. Fong, Homeland Security	holo	d one or more Fidelity Funds. 30+
	9.	Alison J. Nathan, White House		elity Funds invested (via Fid. Central
	10.	Denis R. McDonough, White House		d) in Facebook pre-IPO dark pools.

I.	LinkedIn Corp.	Facebook director Reid Hoffman is the founder and CEO of LinkedIn. It now notoriously known that Hoffman provided business coaching and early financing to Mark Zuckerberg while he was still a student at Harvard in 2003. LinkedIn software mimics Facebook's functionality, perhaps this is no coincidence.
m.	Morgan Stanley	Facebook's underwriter and large investor, notoriously known. Morgan Stanley also received a \$13+ billion 2008 stimulus grant which was overseen by Facebook collaborator Lawrence "Larry" Summers , who had just recently received hundreds of thousands in speaking stipends from Morgan Stanley compatriots at Goldman Sachs earlier that year, among other perks. Summers counts Facebook COO Sheryi K. Sandberg as his protégé and former employee at the World Bank and U.S. Treasury .
n.	State Street Corporation	Fellow recipient with Goldman Sachs and Morgan Stanley of approximately \$33 billion (collectively) in 2008 stimulus funds overseen by Facebook collaborator Lawrence "Larry" Summers , who had just recently received hundreds of thousands in speaking stipends from Goldman earlier that year, among other perks.
0.	T. Rowe Price	Purchased a 5.2% stake in Facebook's private, pre-IPO "dark pools" stock, as notoriously disclosed in the Facebook S-1 Registration. Also heavily invested in U.S. CTO Todd Y. Park's companies athenahealth and Castlight Health , two companies closely associated with Obamacare and the current administration.
р.	Tesla Motors, Inc.	Michael G. Rhodes, Cooley Godward LLP, Facebook's litigator in <i>Leader</i> <i>Technologies, Inc. v. Facebook, Inc.</i> , cv-08-862-JJF-LPS (D. Del. 2008), was appointed Chief Counsel to Tesla Motors , five months before the trial. Tesla Motors received \$465 million in energy stimulus funds at the recommendation of McBee Strategic LLG and Michael Sheehy , former National Security Adviser for House Speaker Nancy Pelosi . Zusha Elinson. "Michael Rhodes (Cooley Godward LLP, Tesla Motors)." <i>The</i> <i>Recorder</i> , www.callaw.com, Feb. 22, 2010 < <u>http://www.cooley.com/files/Rhodes.The%20Recorder.2.22.10.pdf</u> >. See also <u><http: 144432049="" doc="" u="" www.scribd.com="" zusha-elinson-%e2%80%9cmichael-<=""></http:></u>

Fidelity	Contra	afund 12-31-2012		ner Fidelity "dark pool" funds held by ges and Obama cabinet:
FCNTX			-	Leonard P. Stark, Dist. Crt. Del.
Fidality	Contr	afund K 12-31-2012	2.	Stephen G. Breyer, Sup. Crt.
-	CONTR	aiuliu N 12-31-2012	3.	Clarence Thomas , Sup. Crt.
FCNKX	FCNTX and/or	FCNKX held by Leader v. Facebook judges &	4>	Rebecca M. Blank, Com. Sec., USPTO
		stration officials:	-5>	Cameron F. Kerry , Com. GC, USPTO
	1. John G. Ro	herts, Jr., Supreme Court	6.	Timothy Geitner, Treas. Sec.
	2. Kimberly	A. Moore, Federal Circuit	7.	<mark>Steven Chu</mark> , Energ. Sec.
		illach , Federal Circuit	8.	David S. Kris, Just.
		. K011 , Health & Human Services	9.	Donald M. Remy , Army
	5. Eric H. Ho	der , Attorney General		
	6. John J. Su	livan, Federal Election Commission	<mark>101</mark>	Obama Cabinet Members & <mark>11 Federal</mark>
	7. Carmel M	. Martin, Education	Jud	ges involved with <i>Leader v. Facebook</i>
	8. Ivan K. Fo	IIG , Homeland Security	hol	d one or more Fidelity Funds. 30+
	9. Alison J. N	athan , White House	Fid	elity Funds invested (via Fid. Central
	10. Denis R. M	ICDonough, White House		nd) in Facebook pre-IPO dark pools.
				, , ,
— — — — — — — — — — — — — — — — — — —				
		Rhodes-THE-RECORDER-Feb-22-2010-Acc	essed-	May-29-2013>.

		Rhodes-THE-RECORDER-Feb-22-2010-Accessed-May-29-2013>.
		Petition for Writ of Certiorari <i>Leader Technologies, Inc., v. Facebook, Inc.</i> No. 12- 617, Nov. 16, 2012 < <u>http://www.scribd.com/doc/113545399/Petition-for-Writ-of-Certiorari-Leader-Technologies-Inc-v-Facebook-Inc-No-12-617-U-S-Supreme-Court-Nov-16-212-clickable-citations</u> >
q.	Wal-Mart	Faceboook's largest investor and director, James W. Breyer , Accel Partners LLP , was also a director at Wal-Mart and was responsible for a deep embedding of Facebook technology in the Wal-Mart site. Breyer resigned as a long time director of Wal-Mart after the Mexican bribery scandal was uncovered. "Vast Mexico Bribery Case Hushed Up by Wal-Mart After Top-Level Struggle - Confronted with evidence of widespread corruption in Mexico, top Wal-Mart executives focused more on damage control than on rooting out wrongdoing, an examination by The New York Times found" by David Barstow, <i>The New York</i> <i>Times</i> , Apr. 21, 2012 < <u>http://www.nytimes.com/2012/04/22/business/at-wal-</u> <u>mart-in-mexico-a-bribe-inquiry-silenced.html?pagewanted=all& r=0</u> >.
r.	Workday Inc.	This company is financed by principal Facebook investors and underwriters, including T. Rowe Price and Morgan Stanley .
		http://www.crunchbase.com/company/workday



Evidence Resources:

- Conflicts Analysis: The most comprehensive archive of judicially recognizable source material and conflicts of interest analysis is accessible from the *Leader v. Facebook* investigative news reporting Google search tool at <u>http://americans4innovation.blogspot.com</u>.
- FCNTX Fidelity® Contrafund® Annual Report, December 31, 2012, Posted March 01, 2013, Fidelity, accessed Jan. 17, 2014 <<u>https://fundresearch.fidelity.com/mutual-funds/view-</u> <u>all/316071109#composition</u>> (Select "Prospectus & Reports," then select "Annual Report" tab).
- 3. FCNKX Fidelity Contrafund Class K Annual Report, December 31, 2012, Posted March 01, 2013 <<u>https://www.actionsxchangerepository.fidelity.com/ShowDocument/ComplianceEnvelope.htm</u> ? fax=-18%2342%23-61%23-110%23114%2378%23117%2320%23-1%2396%2339%23-62%23-21%2386%23-100%2337%2316%2335%23-68%2391%23-66%2354%23103%23-16%2369%23-30%2358%23-20%2376%23-84%23-11%23-87%230%23-50%23-20%23-92%23-98%23-116%23-28%2358%23-20%2376%23-84%23-11%23-87%230%23-50%23-20%23-92%23-98%23-116%23-28%2358%23-87%23104%2321%23-22%2311%23113%2329%2375%23-58%23126%2369%2339%23-94%2329%2339%23-65%2339%23-45%23-127%23-71%23101%23-100%23-56%23-33%2371%23107%23-82%23-3%23-86%23-27%23-57%23-125%2349%23-121%23-72%23-85%23-43%23-13%23-120%2388%23-41%23-122%2320%2389%2392%239%2377%23101%2359%236%23106%2330%2335%2358%23-105%23-42%2357%2363%2334%233%23102%2339%23-57%23107%23>; See also <<u>http://quote.morningstar.com/fund-filing/Annual-Report/2012/12/31/t.aspx?t=FCNKX&ft=N-CSR&d=5e15bb3e4140606d3b05b7aa21813c71></u>
- FCNTX Fidelity Contrafund, FCNKX Fidelity Contrafund Class K, U.S. Securities & Exchange Commission, EDGAR, accessed Jan. 17, 2014
 http://www.sec.gov/Archives/edgar/data/24238/000079542212000136/0000795422-12-000136-index.htm CIK <u>0000024238</u> | Series <u>S000006037</u> Fidelity Contrafund | Class/Contract <u>C000016601</u> FCNTX | Class K Class/Contract <u>C000064233</u> FCNKX.

FBIDX and Fidelity funds held by *Leader v. Facebook* judges & Obama administration officials:

 Kimberly A. Moore., Federal Circuit Court of Appeals (FBIDX)

101 Obama Cabinet Members & 11 Federal

Judges involved with *Leader v. Facebook* hold one or more Fidelity Funds. 30+ Fidelity Funds invested in Facebook pre-IPO dark pools.

Yellow Highlight = Notorious Facebook collaborator

Summary of Facebook conflicts of interests. Code of Conduct for United States Judges:

"Avoid even the appearance of impropriety."

No.	Conflict	Conflict Notorious Facebook collaborators in whom T. Rowe Price also holds shares and other rights.		
1	FB Dark Pools	Blackrock, Inc. (i)	See attached	\$ 10,354,000
2	FB Dark Pools	Goldman Sachs (GS) Mortgage Securities Trust (ii)	See attached	279,000
3	FB Dark Pools	Goldman Sachs Group, Inc. (ii)	See attached	12,407,000
4	Leader* patent theft	IBM Corp. (iii)	See attached	30,150,000
5	FB Dark Pools	JPMorgan Chase & Co. (iv)	See attached	4,082,00
6	FB Dark Pools	JPMorgan Chase Bank (iv)	See attached	8,377,000
7	FB Dark Pools	JPMorgan Chase Comm. Mort. Sec. Trust (vii)	See attached	32,776,000
8	Leader* patent theft	Microsoft Corp. (v)	See attached	8,313,000
9	FB Dark Pools	Morgan Stanley (vi)	See attached	88,998,000
10	FB Dark Pools	Morgan Stanley Capital I Trust (vi)	See attached	11,656,000
11	FB Dark Pools	State Street Corp. (vii)	See attached	3,562,000
12	FB Dark Pools	UBS AG Stamford Branch (viii)	See attached	5,427,000
13	Leader* patent theft	Wal-Mart Stores, Inc. (ix)	See attached	37,114
		TOTAL	N/A	\$ 212,336,114

* Leader Technologies, Inc. U.S. Patent No. 7,139,761 for social networking.

FBIDX and Fidelity funds held by *Leader v. Facebook* judges & Obama administration officials:

• **Kimberly A. Moore.**, Federal Circuit Court of Appeals (FBIDX)

101 Obama Cabinet Members & 11 Federal

Nonconvertible Bonds - continued						
		Principal Amount (000s)		Value (000s)		
CONSUMER STAPLES - continued						
Food & Staples Retailing - continued						
Safeway, Inc. 5% 8/15/19		\$ 1,000		\$ 1,092		
Wal-Mart Stores, Inc.:						
2.8% 4/15/16		6,700		7,133		
3.2% 5/15/14		10,000		10,342		
5.625% 4/1/40		2,000		2,513		
5.625% 4/15/41		4,600		5,813		
6.5% 8/15/37		8,275		11,313		
Walgreen Co.:				_		

FINANCIALS - 8.8%				
Capital Markets - 1.2%				
Bear Stearns Companies, Inc. 5 3% 10/30/15			1,159	1,284
BlackRock, Inc.:				
1.375% 6/1/15			3,000	3,052
4.25% 5/24/21			6,500	7,302
Franklin Resources, Inc. 1.375% 9/15/17			1,900	1,911
Goldman Sachs Group, Inc.:				
2.375% 1/22/18			9,950	10,081
3.3% 5/3/15			2,225	2,326
3.625% 2/7/16		\$ 5,000		\$ 5,317
3.625% 1/22/23		4,000		4,040
5.25% 7/27/21		4,500		5,123
5.625% 1/15/17		7,000		7,872
5.75% 1/24/22		4,300		5,046
5.95% 1/18/18		3,000		3,509
6% 6/15/20		1,650		1,969
6.15% 4/1/18		7,451		8,805
6.75% 10/1/37		14,860		16,853
JPMorgan Chase & Co. 1.875% 3/20/15		4,000		4,082
azard Group LLC:				

Morgan Stanley:		
2.875% 1/24/14	5,000	5,093
2.875% 7/28/14	1,000	1,025
4.2% 11/20/14	7,250	7,598

FBIDX and Fidelity funds held by *Leader v. Facebook* judges & Obama administration officials:

• **Kimberly A. Moore.**, Federal Circuit Court of Appeals (FBIDX)

101 Obama Cabinet Members & 11 Federal

4.75% 4/1/14	4,287	4,435
5.45% 1/9/17	236	264 264
5.5% 7/28/21	3,400	3,903
5.625% 9/23/19	2,000	2,314
5.75% 1/25/21	5,000	5,798
5.95% 12/28/17	5,745	6,653
6% 5/13/14	3,242	3,425
6% 4/28/15	5,666	6,185
6.375% 7/24/42	2,900	3,544
6.625% 4/1/18	5,055	6,016
7.25% 4/1/32	1,000	1,288
7.3% 5/13/19	3,000	3,722
Royal Bank of Scotland PLC 6.125% 1/11/21	3,700	4,479
State Street Corp. 2.875% 3/7/16	3,340	3,562
The Bank of New York Mellon Corp.:		

FINANCIALS - continued		
Capital Markets - continued		
UBS AG Stamford Branch:		
2.25% 1/28/14	\$ 756	\$ 767
3.875% 1/15/15	1,163	1,237
5.75% 4/25/18	830	987
5.875% 12/20/17	2,034	<u>2,436</u>
		200,475

International Bank for Reconstruction & Development:		
0.875% 4/17/17	8,050	8,118
1% 9/15/16	9,000	9,132
2.375% 5/26/15	12,300	12,852
JPMorgan Chase Bank 6% 10/1/17	7,075	8,377
KeyBank NA 5.8% 7/1/14	1,109	1,183
KeyCorp. 3.75% 8/13/15	7,000	7,482

JPMorgan Chase & Co.:		
1.8% 1/25/18	16,250	16,342
2% 8/15/17	7,000	7,147
3.15% 7/5/16	1,500	1,588
3.25% 9/23/22	4,000	4,038
3.4% 6/24/15	10,710	11,317
3.7% 1/20/15	5,000	5,266
4.35% 8/15/21	2,000	2,206
4.5% 1/24/22	13,000	14,474
4.625% 5/10/21	1,500	1,695

FBIDX and Fidelity funds held by *Leader v*. *Facebook* judges & Obama administration officials:

• **Kimberly A. Moore.**, Federal Circuit Court of Appeals (FBIDX)

101 Obama Cabinet Members & 11 Federal

5.5% 10/15/40	5,700	6,782
5.6% 7/15/41	1,500	1,810
6.3% 4/23/19	10,000	12,251
KfW:		
0 5% 4/19/16	8,000	7,994
1% 1/12/15	38,700	39,137
2 125% 1/17/23	12,000	11,896
4% 1/27/20	3,000	3,476

IT Services - 0.2%		
IBM Corp.:		
1.25% 2/6/17	11,250	11,363
1.95% 7/22/16	\$ 1,500	\$ 1,558
7.625% 10/15/18	13,000	<u>17,229</u>
-		30,15
Office Electronics - 0.1%		
Xerox Corp.:		
4.25% 2/15/15	1,000	1,05
4.5% 5/15/21	4,000	4,22
5.625% 12/15/19	1,000	1,13
8.25% 5/15/14	3,902	4,22
		10,64
Software - 0.1%		
Microsoft Corp.:		
2.5% 2/8/16	2,000	2,104
2.95% 6/1/14	2,000	2,066
4.2% 6/1/19	2,000	2,301
5.3% 2/8/41	1,500	1,842
Oracle Corp.:		

GS Mortgage Securities Trust sequential payer Series 2007-GG10 Class A2, 5.778% 8/10/45	275	<mark>279</mark>
JPMorgan Chase Commercial Mortgage Securities Trust:		
sequential payer:		
Series 2006-CB14 Class A3B, 5.4965% 12/12/44 (e)	1,977	2,013
Series 2006-LDP8 Class A4, 5.399% 5/15/45	808	916
Series 2006-LDP9:		
Class A2, 5.134% 5/15/47 (e)	354	371
Class A3, 5.336% 5/15/47	529	597
Series 2007-CB19 Class A4, 5.7259% 2/12/49 (e)	17,057	19,613
Series 2007-LD11 Class A2, 5.7974% 6/15/49 (e)	1,916	1,977
Series 2007-LDPX Class A3, 5.42% 1/15/49	5,440	6,210
Series 2007-CB18 Class A3, 5.447% 6/12/47 (e)	862	887
Series 2007-CB19:		

FBIDX and Fidelity funds held by *Leader v. Facebook* judges & Obama administration officials:

 Kimberly A. Moore., Federal Circuit Court of Appeals (FBIDX)

101 Obama Cabinet Members & 11 Federal

Judges involved with *Leader v. Facebook* hold one or more Fidelity Funds. 30+ Fidelity Funds invested in Facebook pre-IPO dark pools.

Class B, 5.7259% 2/12/49 (e)	108	39
Class C, 5.7259% 2/12/49 (e)	283	78
Class D, 5.7259% 2/12/49 (e)	298	50
Series 2007-LDP10 Class ES, 5.562% 1/15/49 (b)(e)	656	25
LB Commercial Conduit Mortgage Trust sequential payer Series 2007-C3 Class A4, 5.8939% 7/15/44 (e)		
LB-UBS Commercial Mortgage Trust:		
Morgan Stanley Capital I Trust:		
floater Series 2007-XLFA Class C, 0.362% 10/15/20 (b)(e)		
sequential payer:		

	1,099 665
	665
1	
	5,710
	220
	423
	671
	2,181
	65
	236
	4
80 47 02 79	18 80 47 02 79 52 71 72

Relationship to Facebook (Conflict of Interest):

i.	Blackrock	Now notoriously known to be a Facebook pre-IPO dark pools underwriter who forced Facebook staff to sell their shares in order to create the dark pool marketplace, according to Mark Zuckerberg's former speech writer, Katherine Losse.
		<u>http://www.scribd.com/doc/114662183/Morally-Bankrupt-American-and- Russian-Adults-and-Their-Hacker-Boy-Kings-Construct-a-Nouveau- Totalitarianism-Full-Of-Dark-Profiles-Group-think</u>

FBIDX and Fidelity funds held by *Leader v*. *Facebook* judges & Obama administration officials:

• **Kimberly A. Moore.**, Federal Circuit Court of Appeals (FBIDX)

101 Obama Cabinet Members & 11 Federal

ii.	Goldman Sachs	Facebook's underwriter and large investor, notoriously known. Goldman also received a \$13+ billion 2008 stimulus grant which was overseen by Facebook collaborator Lawrence "Larry" Summers, who had just recently received hundreds of thousands in speaking stipends from Goldman earlier that year, among other perks. Goldman is also notoriously known to be a Moscow, Russia business partner with Russian oligarchs Alisher Usmanov and Yuri Milner. Yuri Milner is a World Bank protégé of Summers and was teamed with Facebook COO Sheryl K. Sandberg. Briefing for Representative Jim Jordan (OH) - HOUSE OVERSIGHT COMMITTEE - American and Russian Opportunists Undermining U.S. Sovereignty and Corrupting U.S. Financial and Judicial Systems, Oct. 19, 2012 < <u>http://www.scribd.com/doc/110575673/Briefing-for-Representative-Jim- Jordan-OH-HOUSE-OVERSIGHT-COMMITTEE-American-and-Russian- Opportunists-Undermining-U-S-Sovereignty-and-Corruptin</u>
iii.	IBM	 IBM sold Facebook 750 patents during the pendency of Leader v. Facebook. The former Director of the U.S. Patent Office, David J. Kappos, systematically failed to disclose his bias toward Facebook's and IBM's interests regarding all matters related to Facebook's intellectual property claims; neither has USPTO staff. Additionally, Facebook's patent counsel in these IBM transactions is Fenwick & West LLP who has substantial conflicts of interest since the firm formerly represented Leader Technologies, Inc. in 2002-2003—the company whose social networking technology is being infringed by Facebook. Prior to leaving his post as Director of the Patent Office, David J. Kappos ordered an unprecedented third reexamination of Leader Technologies' U.S. Patent No. 7,139,761 using arguments identical to those that Facebook lost on at trial and in two previous reexaminations. Magically, the Examiner accepted ALL of Facebook's arguments the fourth time around and is attempting to invalidate the entire patent, even claims that were not asserted at trial. In addition, former IBMer David J. Kappos established a Patent Office Facebook case. Petition for Writ of Certiorari Leader Technologies, Inc., v. Facebook, Inc. No. 12-617, Nov. 16, 2012 < http://www.scribd.com/doc/113545399/Petition-for-

FBIDX and Fidelity funds held by *Leader v*. *Facebook* judges & Obama administration officials:

• **Kimberly A. Moore.**, Federal Circuit Court of Appeals (FBIDX)

101 Obama Cabinet Members & 11 Federal

		Writ-of-Certiorari-Leader-Technologies-Inc-v-Facebook-Inc-No-12-617-U-S- Supreme-Court-Nov-16-212-clickable-citations>; See also PATENT OFFICE REMOVES CRITICAL LEADER V. FACEBOOK DISCLOSURE ITEMS by Americans For Innovation, Aug. 15, 2013 <http: 08="" 2013="" americans4innovation.blogspot.com="" uspto-conduct-<br="">parallels-foia.html>. "Patent Office Removes Critical Leader v. Facebook Disclosure Items" by Americans For Innovation, Aug. 15, 2013 <http: 08="" 2013="" americans4innovation.blogspot.com="" uspto-conduct-<br="">parallels-foia.html>. "Patent Office Removes Critical Leader v. Facebook Disclosure Items" by Americans For Innovation, Aug. 15, 2013 <http: 08="" 2013="" americans4innovation.blogspot.com="" uspto-conduct-<br="">parallels-foia.html>; See also Kathryn W. Siehndel, FOIA Deputy Counsel, U.S. Patent Office FOIA Response re. Leader v. Facebook, F-13-00218, Aug. 7, 2013 <http: 160572991="" doc="" patent-office-foia-response-re-<br="" www.scribd.com="">Leader-v-Facebook-F-13-00218-Aug-7-2013>; also available at <http: 0b2sfg2nesmfqswq5sijkberjn0u="" d="" docs.google.com="" edit?usp="<br" file="">sharing> and <http: docs="" patent-office-foia-response-re-<br="" www.leader.com="">Leader-v-Facebook-F-13-00218-Aug-7-2013.pdf>. U.S. PATENT OFFICE PRESS RELEASE ANNOUNCING ITS FACEBOOK PAGE, MAY 20, 2010: "US Patent Office Page on Facebook." USPTO Press Release, May 20, 2010 <http: 161914552="" doc="" us-patent-office-page-on-<br="" www.scribd.com="">Facebook-USPTO-Press-Release-May-20-2010>; See also</http:></http:></http:></http:></http:></http:></http:>
		<u>https://docs.google.com/file/d/0B2SfG2nEsMfqa3A1YjR1OC1sM3c/edit?usp=sharing</u> >.
iv.	JPMorgan Chase	Notoriously known to be directing the investing activities of Morgan Stanley, T. Rowe Price, Goldman Sachs regarding all things Facebook via Chairman Jamie Dimon. Castlight Health and athenahealth Director Ann H. Lamont is married to Edward "Ned" Lamont , grandson of the founder of JPMorgan, Thomas W. Lamont . Castlight Health and athenahealth are embroiled in the Obamacare and HealthCare.gov scandal. U.S. CTO Todd Y. Park is founder of both athenahealth and Castlight Health. Park's brother, David Y. Park , is the current chief operating officer at athenahealth. Todd Y. Park has advised the Obama administration that they are clear to make the claim that HealthCare.gov technology is open source, despite the evident <i>Leader v. Facebook</i> frauds, among others. The Lamont's hold substantial amounts of Goldman Sachs , JPMorgan and Morgan Stanley holdings which benefited remarkably from Facebook transactions.

FBIDX and Fidelity funds held by *Leader v*. *Facebook* judges & Obama administration officials:

• **Kimberly A. Moore.**, Federal Circuit Court of Appeals (FBIDX)

101 Obama Cabinet Members & 11 Federal

-		
		Ann Huntress Lamont (a.k.a. Ann H. Lamont) and Edward M. ("Ned") investments in Facebook Club Funds, invested by 2006, prepared Nov. 26, 2013 < <u>http://www.scribd.com/doc/187452662/Ann-Huntress-Lamont-a-k-a-Ann-H-Lamont-and-Edward-M-Ned-investments-in-Facebook-Club-Funds- invested-by-2006-prepared-Nov-26-2013</u> >; <i>See</i> also < <u>https://docs.google.com/file/d/0B2SfG2nEsMfqckwwdGg2Yy10NWs/edit</u> >.
v.	Microsoft	Microsoft is one of Facebook's largest shareholders. This fact is notoriously known. In addition, Microsoft is a director in the "Leaders Circle" of the Federal Circuit Bar Association (FCBA) , which made an appearance in the <i>Leader v. Facebook</i> appeal. Microsoft's counsel in the <i>Microsoft v. i4i</i> case in 2011 was Facebook's appeals attorney in <i>Leader v. Facebook</i> —Thomas G. Hungar, Gibson Dunn LLP . Chief Justice John G. Roberts, Jr. recused himself from that matter due to his relationship to Hungar and Microsoft. In fact, Thomas G. Hungar, Gibson Dunn LLP, was "counsel of record" for Microsoft. Also representing Microsoft in i4i was Weil Gotshal LLP , who also made an appearance for the FCBA in <i>Leader v. Facebook</i> . Despite Justice Roberts' recusal in Microsoft v. i4i, he failed to recuse himself in this matter where his conflicts were markedly more obvious, including his holdings in such Facebook "dark pool" funds as Fidelity Contrafund K which held stock in Facebook and numerous notoriously known Facebook cartel members, including athenahealth, Microsoft, Goldman Sachs, Dropbox, IBM, JPMorgan, LinkedIn, Morgan Stanley, State Street Corp, Tesla Motors, Baidu (China), and Mail.ru (Russia).
		 Response to Request of Federal Circuit Bar Association's Request for Reissue Re. Leader v. Facebook, Case No. 2011-1366 (Fed. Cir.) by Lakshmi Arunachalam, Ph.D., Sep. 17, 2012 <a href="http://www.scribd.com/doc/106156081/Response-to-Request-of-Federal-
Circuit-Bar-Association-s-Request-for-Reissue-Re-Leader-v-Facebook-Case-No-
2011-1366-Fed-Cir-by-Lakshmi-Arunach">http://www.scribd.com/doc/106156081/Response-to-Request-of-Federal- Circuit-Bar-Association-s-Request-for-Reissue-Re-Leader-v-Facebook-Case-No- 2011-1366-Fed-Cir-by-Lakshmi-Arunach>. Federal Circuit Bar Online Community, Leaders Circle 2013, accessed Dec. 10, 2013 http://www.scribd.com/doc/190739193/Federal-Circuit-Bar-Online-Community-Leaders-Circle-2013-accessed-Dec-10-2013>. <i>Microsoft Corp. v. i4i Ltd. Partnership</i>, 131 S. Ct. 2238 - Supreme Court 2011.

Fidelity Spartan US Bond Index Investor 2-28-2013 FBIDX

FBIDX and Fidelity funds held by *Leader v*. *Facebook* judges & Obama administration officials:

• **Kimberly A. Moore.**, Federal Circuit Court of Appeals (FBIDX)

101 Obama Cabinet Members & 11 Federal

Judges involved with *Leader v. Facebook* hold one or more Fidelity Funds. 30+ Fidelity Funds invested in Facebook pre-IPO dark pools.

vi.	Morgan Stanley	Facebook's underwriter and large investor, notoriously known. Morgan Stanley also received a \$13+ billion 2008 stimulus grant which was overseen by Facebook collaborator Lawrence "Larry" Summers , who had just recently received hundreds of thousands in speaking stipends from Morgan Stanley compatriots at Goldman Sachs earlier that year, among other perks. Summers counts Facebook COO Sheryl K. Sandberg as his protégé and former employee at the World Bank and U.S. Treasury .
vii.	State Street Corporation	Fellow recipient with Goldman Sachs and Morgan Stanley of approximately \$33 billion (collectively) in 2008 stimulus funds overseen by Facebook collaborator Lawrence "Larry" Summers , who had just recently received hundreds of thousands in speaking stipends from Goldman earlier that year, among other perks.
viii.	UBS	A Facebook IPO underwriter along with Goldman Sachs and Morgan Stanley , notoriously known.
ix.	Wal-Mart	Faceboook's largest investor and director, James W. Breyer , Accel Partners LLP , was also a director at Wal-Mart and was responsible for a deep embedding of Facebook technology in the Wal-Mart site. Breyer resigned as a long time director of Wal-Mart after the Mexican bribery scandal was uncovered. "Vast Mexico Bribery Case Hushed Up by Wal-Mart After Top-Level Struggle - Confronted with evidence of widespread corruption in Mexico, top Wal-Mart executives focused more on damage control than on rooting out wrongdoing, an examination by The New York Times found" by David Barstow, <i>The New York Times</i> , Apr. 21, 2012 < <u>http://www.nytimes.com/2012/04/22/business/at-wal-mart-in-mexico-a-bribe-inquiry-silenced.html?pagewanted=all& r=0>.</u>

Fidelity Spartan US Bond Index Investor 2-28-2013 FBIDX

FBIDX and Fidelity funds held by *Leader v. Facebook* judges & Obama administration officials:

• **Kimberly A. Moore.**, Federal Circuit Court of Appeals (FBIDX)

101 Obama Cabinet Members & **11 Federal Judges** involved with *Leader v. Facebook* hold one or more Fidelity Funds. 30+ Fidelity Funds invested in Facebook pre-IPO dark pools.

Evidence Resources:

- 1. **Conflicts Analysis:** The most comprehensive archive of judicially recognizable source material and conflicts of interest analysis is accessible from the *Leader v. Facebook* investigative news reporting Google search tool at http://americans4innovation.blogspot.com.
- FBIDX Spartan[®] U.S. Bond Index Fund Investor Class, Fidelity, February 28, 2013, accessed Jan. 18, 2014 <<u>https://fundresearch.fidelity.com/mutual-funds/view-all/316071109#composition</u>> (Select "Prospectus & Reports," then select "Annual Report" tab).
- 3. FBIDX Spartan[®] U.S. Bond Index Fund Investor Class, Fidelity, February 28, 2013, accessed Jan. 18, 2014
 <<u>https://www.actionsxchangerepository.fidelity.com/ShowDocument/ComplianceEnvelope.htm</u>
 ? fax=-18%2342%23-61%23-110%23114%2378%23117%2320%23-1%2396%2339%23-62%23-21%2386%23-100%2337%2316%2335%23-68%2391%23-66%2354%23103%23-16%2369%23-30%2358%23-20%2376%23-84%23-11%23-87%230%23-50%23-20%23-92%23-98%23-116%23-28%2358%23-38%23-43%23-39%23-42%23-96%23-88%2388%23-45%2376%2393%23-8%2327%238%23-21%23-84%23-28%23-74%235%23-89%23-105%23-67%23126%2377%23-126%23100%2345%23-44%23-73%23-15%238%23-21%23-37%23-17%23-14%23-98%23123%23-18%2345%23-59%23-82%2367%2383%23112%2317%2370%23-78%2378%23-50%2336%23-86%23-90%2381%23-21%23-119%23-30%23120%2349%2328%23-98%2333%2351%23-78%23-119%23-16%2350%23-58%2350%23102%2348%23-17%2352%23-99%23>
- FBIDX Spartan[®] U.S. Bond Index Fund Investor Class, EDGAR, February 28, 2013, accessed Jan. 18, 2014 < http://www.sec.gov/Archives/edgar/data/35315/0000878467-12-000229-index.htm
 CIK 0000035315 | Series S000017676 | Spartan U.S. Bond Index Fund | Class/Contract C000048843 | Investor Class | FBIDX

FLPSX, FLPKX and Fidelity funds held by *Leader v*.

Facebook judges & Obama administration officials:

- John G. Roberts, Chief Justice, Supreme Court
- Kimberly A. Moore., Federal Circuit
- **Donald M. Remy,** Arrny
- **Cameron F. Kerry**, Commerce

101 Ohama Cabinet Members & **11 Federal Judges** involved with *Leader v. Facebook* hold one or more Fidelity Funds. 30+ Fidelity Funds invested in Facebook pre-IPO dark pools.

Yellow Highlight = Notorious Facebook collaborator

Summary of Facebook conflicts of interests. Code of Conduct for United States Judges:

"Avoid even the appearance of impropriety."

No.	Conflict	Notorious Facebook collaborators in whom T. Rowe Price also holds shares and other rights.	Shares	Value (000s)
1	Leader patent theft	Fidelity Cash Central Fund, 0.16% (b) (a)	2,902,217,213	\$ 2,902,217,000
2	Leader patent theft	Microsoft (b)	33,233,500	912,924,000
3	FB Dark Pools	State Street Corp (c)	460,000	25,599,000
3	FB Dark Pools Leader patent theft	State Street Corp (c) Xerox Corp (d)	460,000 10,000,000	25,599,000 80,100,000
		• • • •	-	
		Xerox Corp (d)	-	80,100,000
		• • • •	-	

"...<mark>the Fund, as a shareholder in the underlying Fidelity Central Funds</mark>, will indirectly bear its pro-rata share of the fees and expenses incurred by the underlying Fidelity Central Funds."

Money Market Funds - 9.6%				
	Shares	Value (000s)		
Fidelity Cash Central Fund, 0.16% (b)	2,902,217,213	\$ 2,902,217		
Fidelity Securities Lending Cash Central Fund, 0.15% (b)(c)	636,777			
TOTAL MONEY MARKET FUNDS				
(Cost \$3,538,994)		<u>3,538,994</u>		

FLPSX, FLPKX and Fidelity funds held by Leader v.

Facebook judges & Obama administration officials:

- John G. Roberts, Chief Justice, Supreme Court
- Kimberly A. Moore., Federal Circuit
- **Donald M. Remy,** Army
- **Cameron F. Kerry**, Commerce

101 Ohama Cabinet Members & **11 Federal Judges** involved with *Leader v. Facebook* hold one or more Fidelity Funds. 30+ Fidelity Funds invested in Facebook pre-IPO dark pools.

Top Ten Stocks as of January 31, 2013				
	% of fund's net assets	% of fund's net assets 6 months ago		
UnitedHealth Group, Inc.	3.5	3.6		
Next PLC	2.9	2.6		
Seagate Technology	2.8	2.9		
Microsoft Corp.	2.5	3.0		
Metro, Inc. Class A (sub. vtg.)	1.8	1.8		
Coventry Health Care, Inc.	1.7	1.4		
Ross Stores, Inc.	1.6	2.0		
ENI SpA	1.4	1.3		
Oracle Corp.	1.3	1.2		
Bed Bath & Beyond, Inc.	1.1	1.2		
	20.6			

FINANCIALS - 9.5%				
Capital Markets - 0.2%				
AllianceBernstein Holding LP	510,000	10,384		
Federated Investors, Inc. Class B (non-vtg.) (d)	610,000	14,433		
GFI Group, Inc.	500,000	1,700		
Kyokuto Securities Co. Ltd.	10,000	125		
State Street Corp.	460,000	25,599		

Office Electronics - 0.2%				
Xerox Corp.	10,000,000	<u>80,100</u>		

INFORMATION TECHNOLOGY - continued				
Software - continued				
MICROS Systems, Inc. (a)	25,000	\$ 1,151		
Microsoft Corp.	33,233,500	912,924		
Net 1 UEPS Technologies, Inc. (a)	725,000	4,154		

FLPSX, FLPKX and Fidelity funds held by Leader v. Facebook judges & Obama administration officials:

- John G. Roberts, Chief Justice, Supreme Court
- Kimberly A. Moore., Federal Circuit
- Donald M. Remy, Arrny
- **Dullalu M. Nelliy,** Army
- Gameron F. Kerry, Commerce

101 Ohama Cabinet Members & **11 Federal Judges** involved with *Leader v. Facebook* hold one or more Fidelity Funds. 30+ Fidelity Funds invested in Facebook pre-IPO dark pools.

Relationship to Facebook (Conflict of Interest):

а.	Fidelity	Annual Report, 1-31-2013: " <mark>the Fund, as a shareholder in the underlying Fidelity Central Funds</mark> , will indirectly bear its pro-rata share of the fees and expenses incurred by the underlying Fidelity Central Funds." Therefore, this fund benefits from the movement of Facebook stock held by Fidelity Central Funds that purchased pre-IPO Facebook private insider stock and distributed those shares to over 30 Fidelity Funds. When one fund benefits, all benefit, including FLPSX. "Fidelity's Danoff Bets on Facebook, Zynga" by Miles Weiss, <i>Bloomberg</i> , Jun. 1, 2011 < <u>http://www.bloomberg.com/news/2011-06-01/fidelity-s-danoff-bets-on-facebook-zynga.html</u> >.
b.	Microsoft	Microsoft is one of Facebook's largest shareholders. This fact is notoriously known. In addition, Microsoft is a director in the "Leaders Circle" of the Federal Circuit Bar Association (FCBA) , which made an appearance in the <i>Leader v. Facebook</i> appeal. Microsoft's counsel in the <i>Microsoft v. i4i</i> case in 2011 was Facebook's appeals attorney in <i>Leader v. Facebook</i> —Thomas G. Hungar, Gibson Dunn LLP. Chief Justice John G. Roberts, Jr. recused himself from that matter due to his relationship to Hungar and Microsoft. In fact, Thomas G. Hungar, Gibson Dunn LLP, was "counsel of record" for Microsoft. Also representing Microsoft in i4i was Weil Gotshal LLP , who also made an appearance for the FCBA in <i>Leader v. Facebook</i> . Despite Justice Roberts' recusal in Microsoft v. i4i, he failed to recuse himself in this matter where his conflicts were markedly more obvious, including his holdings in such Facebook "dark pool" funds as Fidelity Contrafund K which held stock in Facebook and numerous notoriously known Facebook cartel members, including athenahealth, Microsoft, Goldman Sachs, Dropbox, IBM, JPMorgan, LinkedIn, Morgan Stanley, State Street Corp, Tesla Motors, Baidu (China), and Mail.ru (Russia).

FLPSX, FLPKX and Fidelity funds held by *Leader v*.

Facebook judges & Obama administration officials:

- John G. Roberts, Chief Justice, Supreme Court
- Kimberly A. Moore., Federal Circuit
- **Donald M. Remy,** Arrny
- **Gameron F. Kerry**, Commerce

101 Ohama Cabinet Members & **11 Federal Judges** involved with *Leader v. Facebook* hold one or more Fidelity Funds. 30+ Fidelity Funds invested in Facebook pre-IPO dark pools.

		Response to Request of Federal Circuit Bar Association's Request for Reissue Re. Leader v. Facebook, Case No. 2011-1366 (Fed. Cir.) by Lakshmi Arunachalam, Ph.D., Sep. 17, 2012 < <a 190739193="" doc="" federal-circuit-bar-online-community-leaders-circle-2013-accessed-dec-10-2013"="" href="http://www.scribd.com/doc/106156081/Response-to-Request-of-Federal-

Circuit-Bar-Association-s-Request-for-Reissue-Re-Leader-v-Facebook-Case-No-
2011-1366-Fed-Cir-by-Lakshmi-Arunach>.Federal Circuit Bar Online Community, Leaders Circle 2013, accessed Dec. 10,
2013 <http://www.scribd.com/doc/190739193/Federal-Circuit-Bar-Online- Community-Leaders-Circle-2013-accessed-Dec-10-2013>.Microsoft Corp. v. i4i Ltd. Partnership, 131 S. Ct. 2238 - Supreme Court 2011.
с.	State Street Corporation	Fellow recipient with Goldman Sachs and Morgan Stanley of approximately \$33 billion (collectively) in 2008 stimulus funds overseen by Facebook collaborator Lawrence "Larry" Summers , who had just recently received hundreds of thousands in speaking stipends from Goldman earlier that year, among other perks.
d.	Xerox Corp.	Facebook's expert witness, Dr. Saul Greenberg, is closely associated and was formerly employed by Xerox Corp. and asserted a number of Xerox patents as alleged prior art at the <i>Leader v. Facebook</i> trial. Despite losing his arguments at trial, and in two patent reexaminations, Facebook continues to press these Xerox patents. Facebook somehow got Patent Office Director, David J. Kappos , to order an unprecedented third patent reexam of Leader's U.S. Patent No. 7,139,761. The patent examiner, Deandra Hughes has dramatically reversed her longstanding opinions on these Xerox assertions. As troubling, Kappos assigned judge Stephen C. Siu as chief patent judge in this matter, despite the fact that no one disclosed that Judge Siu was formerly employed by Microsoft. David J. Kappos holds substantial Facebook "dark pool" stock acquired within weeks after being appointed director of the Patent Office by President Obama. "Expert witness practiced 'dark arts'" by Origins of Facebook's Technology, Aug. 23, 2011 < <u>http://facebook-technology-</u> origins.blogspot.com/2011/08/lesson-in-expert-witness-dark-arts.html>. Testimony of Dr. Saul Greenberg, Expert Witness, Facebook, <i>Leader v.</i>

FLPSX, FLPKX and Fidelity funds held by *Leader v*.

Facebook judges & Obama administration officials:

- John G. Roberts, Chief Justice, Supreme Court
- Kimberly A. Moore., Federal Circuit
- **Donald M. Remy,** Army
- **Cameron F. Kerry**, Commerce

101 Ohama Cabinet Members & **11 Federal Judges** involved with *Leader v. Facebook* hold one or more Fidelity Funds. 30+ Fidelity Funds invested in Facebook pre-IPO dark pools.

<i>Facebook</i> - Trial Transcript, Fri. Jul. 23, 2010 < <u>http://www.scribd.com/doc/87481961/Leader-v-Facebook-Trial-Transcript-</u> <u>Fri-Jul-23-2010</u> >.
US Patent Office FOIA APPEAL, F-13-00218 in Leader v. Facebook, Aug. 21, 2013 < <u>http://www.scribd.com/doc/165490215/US-Patent-Office-FOIA-APPEAL-F-13-00218-in-Leader-v-Facebook-Aug-21-2013</u> >.
Kappos, David J. Executive Branch Personnel PUBLIC FINANCIAL DISCLOSURE REPORT, U.S. Office of Gov't Ethics, May 16, 2009 < <u>http://www.scribd.com/doc/182725282/Kappos-David-J-Executive-Branch-Personnel-PUBLIC-FINANCIAL-DISCLOSURE-REPORT-U-S-Office-of-Gov-t-Ethics-May-16-2009</u> >.

Evidence Resources:

- Conflicts Analysis: The most comprehensive archive of judicially recognizable source material and conflicts of interest analysis is accessible from the *Leader v. Facebook* investigative news reporting Google search tool at <u>http://americans4innovation.blogspot.com</u>.
- FLPSX Spartan[®] U.S. Bond Index Fund Investor Class, Fidelity, January 31, 2013, accessed Jan. 18, 2014 <<u>http://quote.morningstar.com/fund-filing/Semi-Annual-</u> <u>Report/2013/1/31/t.aspx?t=FLPSX&ft=N-CSRS&d=23c864ffdbfd8713c54f3104d203e0ad</u>>.
- 3. FLPSX Spartan[®] U.S. Bond Index Fund Investor Class, Fidelity, January 31, 2013, accessed Jan. 18, 2014

<<u>https://www.actionsxchangerepository.fidelity.com/ShowDocument/ComplianceEnvelope.htm? f</u> ax=-18%2342%23-61%23-110%23114%2378%23117%2320%23-1%2396%2339%23-62%23-21%2386%23-100%2337%2316%2335%23-68%2391%23-66%2354%23103%23-16%2369%23-30%2358%23-20%2376%23-84%23-11%23-87%230%23-50%23-20%23-92%23-98%23-116%23-28%2358%23-38%23-43%23-39%23-42%23-96%23-88%2388%23-45%23-28%23-82%2318%2398%23-55%23-36%23-18%23-102%23-74%235%23-89%23-105%23-67%23126%2377%23-126%23100%2345%23-44%23-73%23-15%238%23-21%23-37%23-17%23-14%23-98%23123%23-18%2345%23-59%23-82%2367%2383%23112%2317%2370%23-78%2378%23-50%2336%23-86%23-90%2381%23-21%23-119%23-30%23120%2349%2328%23-98%2333%2351%23-78%23-119%23-16%2350%23-58%2350%23102%2348%23-17%2352%23-99%23>

FLPSX, FLPKX and Fidelity funds held by *Leader v. Facebook* judges & Obama administration officials:

- John G. Roberts, Chief Justice, Supreme Court
- Kimberly A. Moore., Federal Circuit
- Donald M. Remy, Arrny
- **Cameron F. Kerry**, Commerce

101 Obama Cabinet Members & **11 Federal Judges** involved with *Leader v. Facebook* hold one or more Fidelity Funds. 30+ Fidelity Funds invested in Facebook pre-IPO dark pools.

4. FBIDX Spartan[®] U.S. Bond Index Fund - Investor Class, EDGAR, January 31, 2013, accessed Jan. 18, 2014 <<u>http://www.sec.gov/Archives/edgar/data/81205/0000081205-12-000066-index.htm</u>> | CIK 0000081205 | Series S000007152 | Fidelity Low-Priced Stock Fund | Class/Contract C000019556 | Fidelity Low-Priced Stock Fund FLPSX | Class/Contract C000064275 | Class K FLPKX

FLPSX, FLPKX and Fidelity funds held by *Leader v.* Facebook judges & Obama administration officials:

- Kimberly A. Moore., Sederal Circuit
- **Elena Kagan**, Assoc. Justice, Supreme Court
- Mary L. Schapiro, S.E.C.
- Priscilla E. Guthrie, National Intelligence
- Ivan K. Fong, Homeland Security
- Sean D. Kennedy, White House
- **Demetrios Marantis**, White House
- Susan S. Sher, White House

84 Obama Cabinet Members & **7 Federal Judges** involved with *Leader v. Facebook* hold one or more Vanguard Funds invested in Facebook pre-IPO dark pools.

Summary of Facebook conflicts of interests. Code of Conduct for United States Judges:

"Avoid even the appearance of impropriety."

No.	Conflict	Notorious Facebook collaborators in whom T. Rowe Price also holds shares and other rights.	Value (000s)
1	Leader* patent theft	Baidu Inc. (China) (a)	\$ 427,000
2	FB Dark Pools	Blackrock Inc. (b)	39,222,000
3	FB Dark Pools	Goldman Sachs Group Inc. (c)	553,046,000
4	FB Dark Pools	Goldman Sachs GS Mortgage Securities (c)	73,784,000
5	Leader* patent theft	IBM (d)	154,724,000
6	FB Dark Pools	JP Morgan Chase Commercial Mortgage Securities Corp. (e)	234,156,000
7	FB Dark Pools	JPMorgan / Bear Stearns Commercial Mortgage Securities (e)	208,017,000
8	FB Dark Pools	JPMorgan / Bear Stearns Cos. LLC (e)	102,164,000
9	FB Dark Pools	JPMorgan Chase & Co. (e)	536,916,000
10	Leader* patent theft	Microsoft Corp. (f)	82,600,000
11	FB Dark Pools	Morgan Stanley (g)	446,073,000
12	FB Dark Pools	Morgan Stanley Capital (g)	353,312,000
13	FB Dark Pools	State Street Corp. (h)	31,155,000
14	FB Dark Pools	UBS AG (i)	113,188,000
15	FB Dark Pools	UBS LB-UBS Commercial Mortgage Trust (i)	227,153,000
16	Leader* patent theft	Wal-Mart Stores Inc. (j)	287,886,000
17	Leader* patent theft	Xerox Corp. (k)	65,372,000

* Leader Technologies, Inc. U.S. Patent No. 7,139,761 for social networking.

FLPSX, FLPKX and Fidelity funds held by *Leader v.* Facebook judges & Obama administration officials:

- Kimberly A. Moore., Sederal Circuit
- **Elena Kagan**, Assoc. Justice, Supreme Court
- Mary L. Schapiro, S.E.C.
- Priscilla E. Guthrie, National Intelligence
- Ivan K. Fong, Homeland Security
- **Sean D. Kennedy**, White House
- Demetrios Marantis, White House
- Susan S. Sher, White House

			Face	Market
		Maturity	Amount	Value
	Coupon	Date	(\$000)	(\$000)
Asset-Backed/Commercial Mortgage-Backed Securities (2.4%)				
3 JPMorgan / Bear Stearns Commercial Mortgage Securities	5 663%	6/11/40	40.000	10 505
3 JPMorgan / Bear Stearns Commercial Mortgage	5.003%	0/11/40	10,368	10,595
Securities	5.613%	6/11/50	3,753	3,820
3 JPMorgan / Bear Stearns Commercial Mortgage Securities Trust				
2002-TOP8	4.830%	8/15/38	899	899
3 JPMorgan / Bear Stearns Commercial Mortgage Securities Trust				
2003-TOP10	4.740%	3/13/40	4,695	4,713
3 JPMorgan / Bear Stearns Commercial Mortgage Securities Trust				
2003-TOP12	4.680%	8/13/39	12,775	13,026
3 JPMorgan / Bear Stearns Commercial Mortgage Securities Trust				
2004-PWR6	4.825%	11/11/41	495	523
3 JPMorgan / Bear Stearns Commercial Mortgage Securities Trust				
2004-PWR6	4.868%	11/11/41	2,300	2,420
3 JPMorgan / Bear Stearns Commercial Mortgage Securities Trust				
2004-TOP14	5.200%	1/12/41	2,830	2,920
3 JPMorgan / Bear Stearns Commercial Mortgage Securities Trust				
2005-PWR10	5.405%	12/11/40	4,239	4,808
3 JPMorgan / Bear Stearns Commercial Mortgage Securities Trust				
2005-PWR8	4.750%	6/11/41	4,175	4,295
3 JPMorgan / Bear Stearns Commercial Mortgage Securities Trust				
2005-TOP18	4.933%	2/13/42	2,500	2,735
3 JPMorgan / Bear Stearns Commercial Mortgage Securities Trust	E 4400/	10/10/10	0.045	0.000
2005-TOP20	5.149%	10/12/42	3,215	3,623
3 JPMorgan / Bear Stearns Commercial Mortgage Securities Trust 2006-PWR11	5 452%	2/44/20	24 500	27.040
3 JPMorgan / Bear Stearns Commercial Mortgage	5.452%	3/11/39	24,500	27,949
Securities Trust 2006-PWR12	E 7100/	0/11/20	260	200
2006-PWR12 3 JPMorgan / Bear Stearns Commercial Mortgage Securities Trust	5.712%	9/11/38	260	299

FLPSX, FLPKX and Fidelity funds held by *Leader v.* Facebook judges & Obama administration officials:

- Kimberly A. Moore., Federal Circuit
- **Elena Kagan**, Assoc. Justice, Supreme Court
- Mary L. Schapiro, S.E.C.
- Priscilla E. Guthrie, National Intelligence
- Ivan K. Fong, Homeland Security
- **Sean D. Kennedy**, White House
- **Demetrios Marantis**, White House
- Susan S. Sher, White House

84 Obama Cabinet Members & <mark>7 Federal Judges</mark> involved

with *Leader v. Facebook* hold one or more Vanguard Funds invested in Facebook pre-IPO dark pools.

	5.751%	9/11/38	5,500	6,247
:	5.582%	9/11/41	1,625	1,842
:	5.573%	4/12/38	4,525	5,000
	F F70%	4/40/00	04.007	00.774
	0.073%	4/12/38	21,037	23,774
4	5.568%	10/12/41	8,375	9,422
:	5.715%	6/11/40	6,275	7,066
5.694%	6/11/50	21,9	900	26,001
5.890%	6/11/50	6,8	353	7,718
5.700%	6/11/50	10,4	400	12,552
5.513%	1/12/45	6,2	280	6,858
5.742%	9/11/42	15,9	900	18,912
	SUB TOTAL		\$208	,017,000
5.506% 5.396%	4/10/38 8/10/38			5,694 15,622
5.553%	4/10/38	-		15,437
				5,235
				1,265 3,600
3.482%	1/10/45			13,309
3.377%	5/10/45			8,039
2.773%	11/10/45	5,53	80	5,583
	5.694% 5.890% 5.700% 5.513% 5.742% 5.542% 5.742% 5.53% 5.622% 5.789% 3.707% 3.482% 3.377%	5.582% 5.573% 5.573% 5.573% 5.568% 5.715% 5.694% 6/11/50 5.890% 6/11/50 5.700% 6/11/50 5.713% 1/12/45 5.742% 9/11/42 SUB TOTAL SUB TOTAL 5.506% 4/10/38 5.53% 4/10/38 5.789% 8/10/45 3.707% 8/10/45 3.377% 5/10/45	5.582% 9/11/41 5.573% 4/12/38 5.573% 4/12/38 5.573% 4/12/38 5.573% 4/12/38 5.573% 4/12/38 5.573% 4/12/38 5.568% 10/12/41 5.715% 6/11/40 5.694% 6/11/50 21,3 5.890% 6/11/50 6,4 5.700% 6/11/50 10,4 5.700% 6/11/50 10,4 5.713% 1/12/45 6,5 5.742% 9/11/42 15,5 SUB TOTAL 5.506% 4/10/38 14,85 5.553% 4/10/38 14,85 5.553% 4/10/38 14,85 5.522% 4/10/38 14,85 5.789% 8/10/45 1,10 3.707% 8/10/45 1,10 3.77% 5/10/45 7,47	5.582% 9/11/41 1,625 5.573% 4/12/38 4,525 5.573% 4/12/38 21,037 5.568% 10/12/41 8,375 5.568% 10/12/41 8,375 5.694% 6/11/50 21,900 5.890% 6/11/50 6,853 5.700% 6/11/50 10,400 5.513% 1/12/45 6,280 5.742% 9/11/42 15,900 SUB TOTAL \$208 5.553% 4/10/38 5,514 5.396% 8/10/38 14,850 5.553% 4/10/38 4,750 5.789% 8/10/45 1,105 3.707% 8/10/45 1,2500 3.482% 1/10/45 12,500

FLPSX, FLPKX and Fidelity funds held by *Leader v.* Facebook judges & Obama administration officials:

- Kimberly A. Moore., Sederal Circuit
- **Elena Kagan**, Assoc. Justice, Supreme Court
- Mary L. Schapiro, S.E.C.
- Priscilla E. Guthrie, National Intelligence
- Ivan K. Fong, Homeland Security
- Sean D. Kennedy, White House
- **Demetrios Marantis**, White House
- Susan S. Sher, White House

SUB TOTAL

84 Obama Cabinet Members & 7 Federal Judges involved

with *Leader v. Facebook* hold one or more Vanguard Funds invested in Facebook pre-IPO dark pools.

\$73,784,000

6,675	6,820
3,750	3,831
1,416	1,421
1,276	1,291
20,922	21,445
2,621	2,629
540	571
11,465	11,795
19,325	20,468
301	307
2 000	2,131
_,	
1,750	1,822
940	1,023
2,375	2,627
420	461
	3,750 1,416 1,276 20,922 2,621 540 11,465 19,325 301 2,000 1,750 940 2,375

FLPSX, FLPKX and Fidelity funds held by *Leader v.* Facebook judges & Obama administration officials:

- Kimberly A. Moore., Sederal Circuit
- **Elena Kagan**, Assoc. Justice, Supreme Court
- Mary L. Schapiro, S.E.C.
- Priscilla E. Guthrie, National Intelligence
- Ivan K. Fong, Homeland Security
- Sean D. Kennedy, White House
- **Demetrios Marantis**, White House
- Susan S. Sher, White House

84 Obama Cabinet Members & 7 Federal Judges involved

with *Leader v. Facebook* hold one or more Vanguard Funds invested in Facebook pre-IPO dark pools.

Trust 2005-LDP5	5.200%	12/15/44	275	312
3 JP Morgan Chase Commercial Mortgage				
Securities Trust 2005-LDP5	5.242%	12/15/44	4,250	4,722
3 JP Morgan Chase Commercial Mortgage	5.24270	12/13/44	4,200	7,122
Securities				
Trust 2005-LDP5	5.321%	12/15/44	1,375	1,463
3 JP Morgan Chase Commercial Mortgage				
Securities	E 4500/	10/10/11	0.000	0.000
Trust 2006-CIBC14	5.452%	12/12/44	3,300	3,638
3 JP Morgan Chase Commercial Mortgage Securities				
Trust 2006-CIBC16	5,593%	5/12/45	7,121	7,929
3 JP Morgan Chase Commercial Mortgage				- ,
Securities				
Trust 2006-LDP6	5.475%	4/15/43	3,657	4,164
3 JP Morgan Chase Commercial Mortgage Securities				
Trust 2006-LDP7	5.871%	4/15/45	17,525	20,170
3 JP Morgan Chase Commercial Mortgage				
Securities Trust 2006-LDP7	5.871%	4/15/45	2 200	3,772
3 JP Morgan Chase Commercial Mortgage	5.07170	4/15/45	3,300	3,112
Securities				
Trust 2006-LDP7	5.871%	4/15/45	3,310	3,211
3 JP Morgan Chase Commercial Mortgage				
Securities	5 44004	FUEUE	4 505	5.4.4
Trust 2006-LDP8	5.440%	5/15/45	4,525	5,141
3 JP Morgan Chase Commercial Mortgage Securities				
Trust 2006-LDP8	5.447%	5/15/45	8,000	8,297
3 JP Morgan Chase Commercial Mortgage				
Securities				
Trust 2007-CIBC18	5.440%	6/12/47	10,650	12,230
3 JP Morgan Chase Commercial Mortgage Securities				
Trust 2007-CIBC20	5,794%	2/12/51	28,300	33,650
3 JP Morgan Chase Commercial Mortgage	0.10470	2/12/01	20,000	00,000
Securities				
Trust 2007-CIBC20	5.880%	2/12/51	3,350	3,872
3 JP Morgan Chase Commercial Mortgage				
Securities Trust 2007-LDP11	5.812%	6/15/49	7,970	9,380
3 JP Morgan Chase Commercial Mortgage	0.01270	0/15/49	7,970	9,300
Securities				
Trust 2007-LDP12	5.882%	2/15/51	13,170	15,473
3 JP Morgan Chase Commercial Mortgage				
Securities				
Trust 2012-C6	3.507%	5/15/45	9,250	10,046
3 JP Morgan Chase Commercial Mortgage Securities				
Trust 2012-CIBX	3.483%	6/15/45	7,490	8,044

FLPSX, FLPKX and Fidelity funds held by *Leader v.* Facebook judges & Obama administration officials:

- Kimberly A. Moore., Federal Circuit
- **Elena Kagan**, Assoc. Justice, Supreme Court
- Mary L. Schapiro, S.E.C.
- Priscilla E. Guthrie, National Intelligence
- Ivan K. Fong, Homeland Security
- Sean D. Kennedy, White House
- **Demetrios Marantis**, White House
- Susan S. Sher, White House

84 Obama Cabinet Members & <mark>7 Federal Judges</mark> involved

with *Leader v. Facebook* hold one or more Vanguard Funds invested in Facebook pre-IPO dark pools.

SUB TOTAL \$234,156,000

3 LB Commercial Mortgage Trust 2007-C3	5.886%	7/15/44	660	779
3 LB-UBS Commercial Mortgage Trust	5.347%	11/15/38	968	1,111
3 LB-UBS Commercial Mortgage Trust	6.157%	4/15/41	22,025	26,806
3 LB-UBS Commercial Mortgage Trust 2003-C3	4.166%	5/15/32	14,566	14,642
3 LB-UBS Commercial Mortgage Trust 2003-C7	4.931%	9/15/35	21,100	21,383
3 LB-UBS Commercial Mortgage Trust 2003-C8	5.124%	11/15/32	9,550	9,747
3 LB-UBS Commercial Mortgage Trust 2004-C7	4.786%	10/15/29	17,575	18,432
3 LB-UBS Commercial Mortgage Trust 2005-C1	4.742%	2/15/30	9,140	9,746
3 LB-UBS Commercial Mortgage Trust 2005-C2	5.150%	4/15/30	4,395	4,807
3 LB-UBS Commercial Mortgage Trust 2005-C5	5.057%	9/15/40	1,625	1,698
3 LB-UBS Commercial Mortgage Trust 2005-C7	5.197%	11/15/30	17,600	19,729
3 LB-UBS Commercial Mortgage Trust 2006-C1	5.217%	2/15/31	2,535	2,831
3 LB-UBS Commercial Mortgage Trust 2006-C3	5.661%	3/15/39	29,730	34,026
3 LB-UBS Commercial Mortgage Trust 2006-C4	5.865%	6/15/38	6,500	7,554
3 LB-UBS Commercial Mortgage Trust 2006-C6	5.372%	9/15/39	3,000	3,460
3 LB-UBS Commercial Mortgage Trust 2006-C6	5.413%	9/15/39	1,175	1,325
3 LB-UBS Commercial Mortgage Trust 2006-C7	5.378%	11/15/38	3,125	3,413
3 LB-UBS Commercial Mortgage Trust 2007-C1	5.424%	2/15/40	5,650	6,629
3 LB-UBS Commercial Mortgage Trust 2007-C2	5.430%	2/15/40	12,585	14,430
3 LB-UBS Commercial Mortgage Trust 2007-C7	5.866%	9/15/45	17,600	21,131
3 LB-UBS Commercial Mortgage Trust 2008-C1	6.157%	4/15/41	3,020	3,474
			SUB TOTAL \$22	7,153,000
3 Morgan Stanley Bank of America Merrill Lynch	0.4700/		0.005	0.400
Trust	3.176%	8/15/45	3,025	3,199
3 Morgan Stanley Bank of America Merrill Lynch Trust	2.858%	11/15/45	3,000	3,097
3 Morgan Stanley Capital I Trust 2003-IQ6	4.970%	12/15/41	9,585	9,827
3 Morgan Stanley Capital I Trust 2004-HQ3	4.800%	1/13/41	823	847
3 Morgan Stanley Capital I Trust 2004-HQ4	4.970%	4/14/40	5,675	5,921
3 Morgan Stanley Capital I Trust 2004-IQ8	5.110%	6/15/40	14,679	15,369
3 Morgan Stanley Capital I Trust 2004-TOP13	4.660%	9/13/45	3,985	4,080
3 Morgan Stanley Capital I Trust 2004-TOP15	5.030%	6/13/41	1,504	1,522
3 Morgan Stanley Capital I Trust 2004-TOP15	5.270%	6/13/41	4,525	4,711
3 Morgan Stanley Capital I Trust 2005-HQ5	5.168%	1/14/42	3,950	4,264
3 Morgan Stanley Capital I Trust 2005-HQ6	4.989%	8/13/42	26,760	29,784
3 Morgan Stanley Capital I Trust 2005-HQ6	5.073%	8/13/42	3,730	3,863
3 Morgan Stanley Capital I Trust 2005-HQ7	5.208%	11/14/42	14,450	16,045
3 Morgan Stanley Capital I Trust 2005-IQ10				
	5 230%	9/15/42	23 225	25 558
3 Morgan Stanley Capital I Trust 2005-IQ9	5.230% 4.770%	9/15/42 7/15/56	23,225 3,295	25,558 3,405
3 Morgan Stanley Capital I Trust 2005-IQ9 3 Morgan Stanley Capital I Trust 2005-TOP17			3,295	3,405
o	4.770%	7/15/56	'	
3 Morgan Stanley Capital I Trust 2005-TOP17	4.770% 4.780%	7/15/56 12/13/41	3,295 11,300	3,405 12,146
3 Morgan Stanley Capital I Trust 2005-TOP17 3 Morgan Stanley Capital I Trust 2005-TOP17	4.770% 4.780% 4.840%	7/15/56 12/13/41 12/13/41	3,295 11,300 1,350	3,405 12,146 1,402

FLPSX, FLPKX and Fidelity funds held by *Leader v.* Facebook judges & Obama administration officials:

- Kimberly A. Moore., Federal Circuit
- **Elena Kagan**, Assoc. Justice, Supreme Court
- Mary L. Schapiro, S.E.C.
- Priscilla E. Guthrie, National Intelligence
- Ivan K. Fong, Homeland Security
- **Sean D. Kennedy**, White House
- Demetrios Marantis, White House
- Susan S. Sher, White House

84 Obama Cabinet Members & 7 Federal Judges involved

with *Leader v. Facebook* hold one or more Vanguard Funds invested in Facebook pre-IPO dark pools.

3 Morgan Stanley Capital I Trust 2006-HQ10	5.360%	11/12/41	7,400	8,233
3 Morgan Stanley Capital I Trust 2006-HQ8	5.420%	3/12/44	20,466	23,230
3 Morgan Stanley Capital I Trust 2006-HQ8	5.469% 5.773%	3/12/44 7/12/44	4,875	5,452 5,166
3 Morgan Stanley Capital I Trust 2006-HQ9		7/12/44	4,596	
3 Morgan Stanley Capital I Trust 2006-HQ9 3 Morgan Stanley Capital I Trust 2006-IQ11	5.793% 5.691%	10/15/42	4,100	4,467
3 Morgan Stanley Capital Trust 2006-IQ11	5.695%	10/15/42	8,175 700	9,356 797
3 Morgan Stanley Capital I Trust 2000-IQ11	5.695%	10/15/42	4,325	4,641
3 Morgan Stanley Capital I Trust 2000-IQ11	5.332%	12/15/43	11,450	13,185
3 Morgan Stanley Capital I Trust 2000-1012	5.090%	10/12/52	149	149
3 Morgan Stanley Capital I Trust 2006-TOP21	5.204%	10/12/52	6,200	6,821
3 Morgan Stanley Capital I Trust 2006-TOP23	5.749%	8/12/41	100	101
3 Morgan Stanley Capital I Trust 2006-TOP23	5.818%	8/12/41	2,175	2,531
3 Morgan Stanley Capital I Trust 2007-IQ14	5.654%	4/15/49	1,665	1,793
3 Morgan Stanley Capital I Trust 2007-IQ14	5.692%	4/15/49	14,295	16,689
3 Morgan Stanley Capital I Trust 2007-IQ16	5.809%	12/12/49	12,950	15,327
3 Morgan Stanley Capital I Trust 2007-IQ16	6.103%	12/12/49	4,675	5,458
3 Morgan Stanley Capital I Trust 2007-TOP25	5.514%	11/12/49	1,295	1,500
3 Morgan Stanley Capital I Trust 2007-TOP25	5.544%	11/12/49	4,525	4,931
3 Morgan Stanley Capital I Trust 2007-TOP27	5.651%	6/11/42	20,780	24,564
3 Morgan Stanley Capital I Trust 2007-TOP27	5.651%	6/11/42	5,075	5,719
3 Morgan Stanley Capital I Trust 2008-TOP29	6.275%	1/11/43	24,385	29,997
3 Morgan Stanley Capital I Trust 2012-C4	3.244%	3/15/45	7,000	7,333
3 Morgan Stanley Dean Witter Capital I Trust				
2001-TOP3	6.390%	7/15/33	87	87
			SUB TOTAL \$35	3,312,000
JPMorgan / Bear Stearns Cos. LLC	5.700%	11/15/14	15,590	16,918
JPMorgan / Bear Stearns Cos. LLC	5.300%	10/30/15	, 6,415	7,126
JPMorgan / Bear Stearns Cos. LLC	5.550%	1/22/17	21,150	23,843
0				
JPMorgan / Bear Stearns Cos. LLC	6.400%	10/2/17	17,730	21,321
JPMorgan / Bear Stearns Cos. LLC	7.250%	2/1/18	24,788	31,089
JPMorgan / Bear Stearns Cos. LLC	4.650%	7/2/18	1,650	1,867
			SUB TOTAL \$10	2,164,000
Goldman Sachs Capital I	6.345%	2/15/34	16,825	17,603
Goldman Sachs Group Inc.	5.150%	1/15/14	17,395	18,120
Goldman Sachs Group Inc.	6.000%	5/1/14	19,725	
Goldman Sachs Group Inc.	5.000%	10/1/14	36,012	20,979 38,382
Goldman Sachs Group Inc.	5.125%	1/15/15	17,910	19,242
Goldman Sachs Group Inc.	3.700%	8/1/15	17,100	17,995
Goldman Sachs Group Inc.	5.350%	1/15/16	23,500	25,933
Goldman Sachs Group Inc.	3.625%	2/7/16	26,165	27,689
Goldman Sachs Group Inc.	5.750%	10/1/16	5,725	6,492
				-,

-7-

FLPSX, FLPKX and Fidelity funds held by *Leader v.* Facebook judges & Obama administration officials:

- Kimberly A. Moore., Federal Circuit
- **Elena Kagan**, Assoc. Justice, Supreme Court
- Mary L. Schapiro, S.E.C.
- **Priscilla E. Guthrie**, National Intelligence
- Ivan K. Fong, Homeland Security
- Sean D. Kennedy, White House
- Demetrios Marantis, White House
- Susan S. Sher, White House

84 Obama Cabinet Members & 7 Federal Judges involved

with *Leader v. Facebook* hold one or more Vanguard Funds invested in Facebook pre-IPO dark pools.

Goldman Sachs Group Inc.	5.625%	1/15/17	19,930	21,836
Goldman Sachs Group Inc.	6.250%	9/1/17	27,565	32,318
Goldman Sachs Group Inc.	5.950%	1/18/18	37,425	43,690
Goldman Sachs Group Inc.	6.150%	4/1/18	13,460	15,835
Goldman Sachs Group Inc.	7.500%	2/15/19	5,990	7,520
Goldman Sachs Group Inc.	5.375%	3/15/20	32,175	36,796
Goldman Sachs Group Inc.	6.000%	6/15/20	17,220	20,417
Goldman Sachs Group Inc.	5.250%	7/27/21	6,500	7,402
Goldman Sachs Group Inc.	5.750%	1/24/22	32,800	38,540
Goldman Sachs Group Inc.	5.950%	1/15/27	22,685	24,576
Goldman Sachs Group Inc.	6.125%	2/15/33	18,851	21,934
Goldman Sachs Group Inc.	6.450%	5/1/36	5,535	6,034
Goldman Sachs Group Inc.	6.750%	10/1/37	56,741	64,151
Goldman Sachs Group Inc.	6.250%	2/1/41	16,151	19,562
			SUB TOTAL \$553	3,046,000
JPMorgan Chase & Co.	2.050%	1/24/14	6,195	6,288
JPMorgan Chase & Co.	4.875%	3/15/14	18,100	18,888
JPMorgan Chase & Co.	4.650%	6/1/14	40,991	43,149
JPMorgan Chase & Co.	5.125%	9/15/14	22,423	23,826
JPMorgan Chase & Co.	3.700%	1/20/15	19,375	20,392
JPMorgan Chase & Co.	4.750%	3/1/15	18,150	19,560
JPMorgan Chase & Co.	1.875%	3/20/15	3,525	3,585
JPMorgan Chase & Co.	5.250%	5/1/15	5,575	6,049
JPMorgan Chase & Co.	3.400%	6/24/15	31,975	33,678
JPMorgan Chase & Co.	5.150%	10/1/15	5,190	5,705
JPMorgan Chase & Co.	1.100%	10/15/15	17,150	17,128
JPMorgan Chase & Co.	2.600%	1/15/16	15,375	15,957
JPMorgan Chase & Co.	3.450%	3/1/16	3,425	3,644
JPMorgan Chase & Co.	3.150%	7/5/16	42,950	45,416
JPMorgan Chase & Co.	6.125%	6/27/17	19,875	23,137
JPMorgan Chase & Co.	2.000%	8/15/17	22,500	22,926
JPMorgan Chase & Co.	6.000%	1/15/18	19,610	23,478
JPMorgan Chase & Co.	6.300%	4/23/19	21,025	25,877
JPMorgan Chase & Co.	4.400%	7/22/20	3,275	3,693
JPMorgan Chase & Co.	4.250%	10/15/20	2,640	2,923
JPMorgan Chase & Co.	4.625%	5/10/21	475	540
JPMorgan Chase & Co.	4.350%	8/15/21	7,575	8,462
JPMorgan Chase & Co.	4.500%	1/24/22	3,000	3,400
JPMorgan Chase & Co.	3.250%	9/23/22	6,350	6,532
JPMorgan Chase & Co.	6.400%	5/15/38	59,269	79,234
JPMorgan Chase & Co.	5.500%	10/15/40	32,200	39,248
JPMorgan Chase & Co.	5.600%	7/15/41	11,100	13,792
JPMorgan Chase & Co.	5.400%	1/6/42	7,550	9,071
JPMorgan Chase Bank NA	5.875%	6/13/16	4,346	4,923
JPMorgan Chase Bank NA	6.000%	7/5/17	825	967
JPMorgan Chase Bank NA	6.000%	10/1/17	4,615	5,448
			¢500	010 000

SUB TOTAL \$536,916,000

FLPSX, FLPKX and Fidelity funds held by *Leader v.* Facebook judges & Obama administration officials:

- Kimberly A. Moore., Federal Circuit
- **Elena Kagan**, Assoc. Justice, Supreme Court
- Mary L. Schapiro, S.E.C.
- Priscilla E. Guthrie, National Intelligence
- Ivan K. Fong, Homeland Security
- Sean D. Kennedy, White House
- Demetrios Marantis, White House
- Susan S. Sher, White House

84 Obama Cabinet Members & **7 Federal Judges** involved

with *Leader v. Facebook* hold one or more Vanguard Funds invested in Facebook pre-IPO dark pools.

Morgan Stanley	2.875%	1/24/14	11,925	12,126
Morgan Stanley	4.750%	4/1/14	26,117	27,009
Morgan Stanley	6.000%	5/13/14	21,485	22,744
Morgan Stanley	2.875%	7/28/14	3,825	3,913
Morgan Stanley	4.200%	11/20/14	15,675	16,366
Morgan Stanley	4.100%	1/26/15	13,425	13,995
Morgan Stanley	6.000%	4/28/15	24,360	26,464
Morgan Stanley	4.000%	7/24/15	3,750	3,924
Morgan Stanley	5.375%	10/15/15	6,400	6,951
Morgan Stanley	3.450%	11/2/15	9,325	9,714
Morgan Stanley	3.800%	4/29/16	875	917
Morgan Stanley	5.750%	10/18/16	17,175	19,047
Morgan Stanley	5.450%	1/9/17	14,785	16,362
Morgan Stanley	4.750%	3/22/17	19,048	20,726
Morgan Stanley	5.550%	4/27/17	10,000	11,074
Morgan Stanley	6.250%	8/28/17	2,010	2,310
Morgan Stanley	5.950%	12/28/17	17,475	19,756
Morgan Stanley	6.625%	4/1/18	35,085	41,241
Morgan Stanley	7.300%	5/13/19	12,510	15,151
Morgan Stanley	5.625%	9/23/19	47,150	53,131
Morgan Stanley	5.500%	7/24/20	745	836
Morgan Stanley	5.750%	1/25/21	14,375	16,241
Morgan Stanley	5.500%	7/28/21	10,600	11,965
Morgan Stanley	4.875%	11/1/22	14,850	15,287
Morgan Stanley	6.250%	8/9/26	15,625	18,209
Morgan Stanley	7.250%	4/1/32	17,527	21,879
Morgan Stanley	6.375%	7/24/42	16,025	18,735
			SUB TOTAL \$446	073 000
				,,
State Street Bank & Trust Co.	5.300%	1/15/16	2,800	3,122
State Street Corp.	4.300%	5/30/14	2,645	2,786
State Street Corp.	2.875%	3/7/16	19,100	20,400
State Street Corp.	4.956%	3/15/18	3,875	4,386
State Street Corp.	4.375%	3/7/21	400	461
			SUB TOTAL \$31	
			SUB TOTAL UU	,155,000
UBS AG	2.250%	1/28/14	150	152
UBS AG	3.875%	1/15/15	1,490	1,571
UBS AG	7.000%	10/15/15	2,500	2,796
UBS AG	5.875%	7/15/16	6,025	6,746
UBS AG	7.375%	6/15/17	12,924	14,991
UBS AG	5.875%	12/20/17	34,924	41,425
UBS AG	5.750%	4/25/18	11,042	13,067
UBS AG	4.875%	8/4/20	28,035	32,440
000710	1.01070	0/1/20		
			SUB TOTAL \$113	. 100.000

SUB TOTAL \$113,188,000

FLPSX, FLPKX and Fidelity funds held by *Leader v.* Facebook judges & Obama administration officials:

- Kimberly A. Moore., Federal Circuit
- **Elena Kagan**, Assoc. Justice, Supreme Court
- Mary L. Schapiro, S.E.C.
- Priscilla E. Guthrie, National Intelligence
- Ivan K. Fong, Homeland Security
- Sean D. Kennedy, White House
- **Demetrios Marantis**, White House
- Susan S. Sher, White House

84 Obama Cabinet Members & 7 Federal Judges involved

with *Leader v. Facebook* hold one or more Vanguard Funds invested in Facebook pre-IPO dark pools.

BlackRock Inc.	3.500%	12/10/14	4,275	4,515
BlackRock Inc.	1.375%	6/1/15	2,100	2,130
BlackRock Inc.	6.250%	9/15/17	3,375	4,126
BlackRock Inc.	5.000%	12/10/19	8,098	9,658
BlackRock Inc.	4.250%	5/24/21	6,515	7,336
BlackRock Inc.	3.375%	6/1/22	10,800	11,457
			SUB TOTAL	39,222,000
			000101127	,,
Wal-Mart Stores Inc.	1.625%	4/15/14	1,175	1,195
Wal-Mart Stores Inc.	3.200%	5/15/14	20,700	21,513
Wal-Mart Stores Inc.	4.500%	7/1/15	2,450	2,686
Wal-Mart Stores Inc.	2.250%	7/8/15	3,850	4,023
Wal-Mart Stores Inc.	1.500%	10/25/15	21,960	22,600
Wal-Mart Stores Inc.	2.800%	4/15/16	300	320
Wal-Mart Stores Inc.	5.375%	4/5/17	1,650	1,953
Wal-Mart Stores Inc.	5.800%	2/15/18	13,400	16,402
Wal-Mart Stores Inc.	3.625%	7/8/20	38,550	42,923
Wal-Mart Stores Inc.	3.250%	10/25/20	26,525	28,807
Wal-Mart Stores Inc.	4.250%	4/15/21	14,600	17,057
Wal-Mart Stores Inc.	5.875%	4/5/27	18,775	25,305
Wal-Mart Stores Inc.	7.550%	2/15/30	13,345	19,679
Wal-Mart Stores Inc.	5.250%	9/1/35	6,675	8,110
Wal-Mart Stores Inc.	6.500%	8/15/37	21,186	29,755
Wal-Mart Stores Inc.	6.200%	4/15/38	5,781	7,834
Wal-Mart Stores Inc.	5.625%	4/1/40	4,250	5,471
Wal-Mart Stores Inc.	4.875%	7/8/40	1,950	2,297
Wal-Mart Stores Inc.	5.000%	10/25/40	1,305	1,567
Wal-Mart Stores Inc.	5.625%	4/15/41	21,950	28,389
	0.02070		SUB TOTAL \$2	
			SUB TOTAL VZ	07,000,000
Baidu Inc. (China)	3.500%	11/28/22	425	427
· · ·			SUB TOTAL	\$427,000
			CODITOTAL	<i>••=•</i> ,••••
International Business Machines Corp.	6.500%	10/15/13	2,796	2,927
International Business Machines Corp.	1.250%	5/12/14	300	304
International Business Machines Corp.	0.875%	10/31/14	200	202
International Business Machines Corp.	0.550%	2/6/15	8,000	7,991
International Business Machines Corp.	2.000%	1/5/16	2,525	2,616
International Business Machines Corp.	1.950%	7/22/16	36,575	37,963
International Business Machines Corp.	1.250%	2/6/17	6,300	6,368
International Business Machines Corp.	5.700%	9/14/17	37,151	44,812
International Business Machines Corp.	7.625%	10/15/18	6,475	8,654
International Business Machines Corp.	1.875%	5/15/19	1,025	1,039
International Business Machines Corp.	1.875%	8/1/22	3,700	3,559
International Business Machines Corp.	7.000%	10/30/25	965	1,391
International Business Machines Corp.	6.220%	8/1/27	9,850	13,346
International Business Machines Corp.	6.500%	1/15/28	600	815

FLPSX, FLPKX and Fidelity funds held by *Leader v.* Facebook judges & Obama administration officials:

- Kimberly A. Moore., Federal Circuit
- **Elena Kagan**, Assoc. Justice, Supreme Court
- Mary L. Schapiro, S.E.C.
- Priscilla E. Guthrie, National Intelligence
- Ivan K. Fong, Homeland Security
- Sean D. Kennedy, White House
- **Demetrios Marantis**, White House
- Susan S. Sher, White House

84 Obama Cabinet Members & <mark>7 Federal Judges</mark> involved

with *Leader v. Facebook* hold one or more Vanguard Funds invested in Facebook pre-IPO dark pools.

International Business Machines Corp.	5.875%	11/29/32	875	1,162	
International Business Machines Corp.	5.600%	11/30/39	8,989	11,534	
International Business Machines Corp.	4.000%	6/20/42	9,502	10,041	
			SUB TOTAL \$154	,724,000	
Microsoft Corp.	2.950%	6/1/14	7,900	8,193	
Microsoft Corp.	1.625%	9/25/15	20,545	21,184	
Microsoft Corp.	4.200%	6/1/19	7,425	8,552	
Microsoft Corp.	3.000%	10/1/20	13,020	14,055	
Microsoft Corp.	2.125%	11/15/22	2,000	1,976	
Microsoft Corp.	5.200%	6/1/39	4,825	5,905	
Microsoft Corp.	4.500%	10/1/40	5,543	6,181	
Microsoft Corp.	5.300%	2/8/41	5,190	6,493	
Microsoft Corp.	3.500%	11/15/42	10,480	10,061	
			SUB TOTAL \$82	2.600.000	
			000101112 +	,,	
Xerox Corp.	8.250%	5/15/14	7,523	8,195	
Xerox Corp.	4.250%	2/15/15	19,875	20,898	
Xerox Corp.	6.400%	3/15/16	8,045	9,082	
Xerox Corp.	6.750%	2/1/17	3,050	3,550	
Xerox Corp.	2.950%	3/15/17	650	665	
Xerox Corp.	6.350%	5/15/18	11,850	13,713	
Xerox Corp.	5.625%	12/15/19	7,575	8,461	
Xerox Corp.	6.750%	12/15/39	675	808	
-			SUB TOTAL \$65	372 000	
			SUB TUTAL QUO	,,,,,,,,,,,,,,,,,,,,,,,,,,,,,,,,,,,,,,,	

FLPSX, FLPKX and Fidelity funds held by *Leader v.* Facebook judges & Obama administration officials:

- Kimberly A. Moore., Sederal Circuit
- **Elena Kagan**, Assoc. Justice, Supreme Court
- Mary L. Schapiro, S.E.C.
- Priscilla E. Guthrie, National Intelligence
- Ivan K. Fong, Homeland Security
- Sean D. Kennedy, White House
- **Demetrios Marantis**, White House
- Susan S. Sher, White House

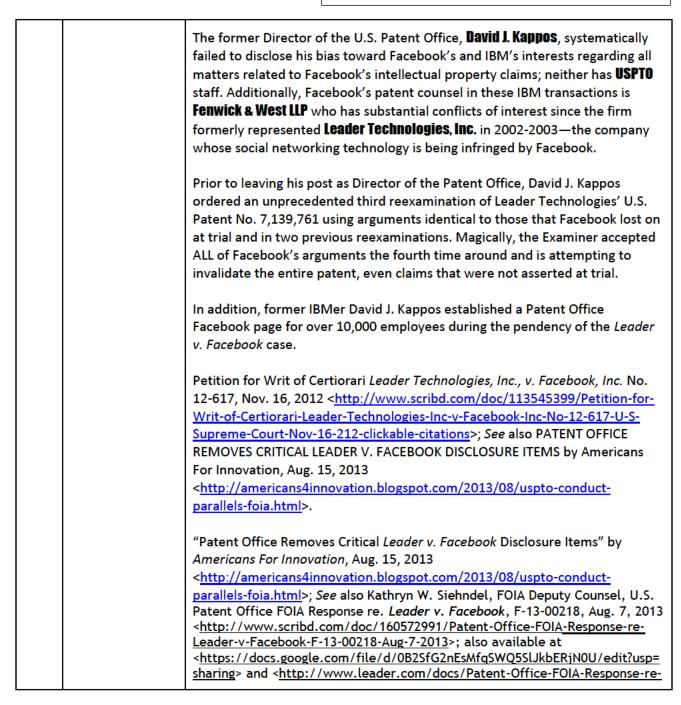
84 Obama Cabinet Members & **7 Federal Judges** involved with *Leader v. Facebook* hold one or more Vanguard Funds invested in Facebook pre-IPO dark pools.

Relationship to Facebook (Conflict of Interest):

a.	Baidu Inc.	Facebook is a business partner.
	(China)	ZUCKERBERG'S TAKING FACEBOOK INTO CHINA, BUT IT'LL BE A BAIDU BEAST by Kit Eaton, Fast Company, Apr. 11, 2011 < <u>http://www.fastcompany.com/1746392/zuckerbergs-taking-facebook-china- itll-be-baidu-beast</u> >.
b.	Blackrock	Now notoriously known to be a Facebook pre-IPO dark pools underwriter who forced Facebook staff to sell their shares in order to create the dark pool marketplace, according to Mark Zuckerberg's former speech writer, Katherine Losse.
		http://www.scribd.com/doc/114662183/Morally-Bankrupt-American-and- Russian-Adults-and-Their-Hacker-Boy-Kings-Construct-a-Nouveau- Totalitarianism-Full-Of-Dark-Profiles-Group-think
c.	Goldman Sachs	Facebook's underwriter and large investor, notoriously known. Goldman also received a \$13+ billion 2008 stimulus grant which was overseen by Facebook collaborator Lawrence "Larry" Summers , who had just recently received hundreds of thousands in speaking stipends from Goldman earlier that year, among other perks. Goldman is also notoriously known to be a Moscow, Russia business partner with Russian oligarchs Alisher Usmanov and Yuri Milner . Yuri Milner is a World Bank protégé of Summers and was teamed with Facebook COO Sheryl K. Sandberg .
		Briefing for Representative Jim Jordan (OH) - HOUSE OVERSIGHT COMMITTEE - American and Russian Opportunists Undermining U.S. Sovereignty and Corrupting U.S. Financial and Judicial Systems, Oct. 19, 2012 < <u>http://www.scribd.com/doc/110575673/Briefing-for-Representative-Jim-Jordan-OH-HOUSE-OVERSIGHT-COMMITTEE-American-and-Russian-Opportunists-Undermining-U-S-Sovereignty-and-Corruptin</u>
d.	IBM	IBM sold Facebook 750 patents during the pendency of Leader v. Facebook.

FLPSX, FLPKX and Fidelity funds held by *Leader v.* Facebook judges & Obama administration officials:

- Kimberly A. Moore., Sederal Circuit
- **Elena Kagan**, Assoc. Justice, Supreme Court
- Mary L. Schapiro, S.E.C.
- Priscilla E. Guthrie, National Intelligence
- Ivan K. Fong, Homeland Security
- Sean D. Kennedy, White House
- **Demetrios Marantis**, White House
- Susan S. Sher, White House



FLPSX, FLPKX and Fidelity funds held by *Leader v.* Facebook judges & Obama administration officials:

- Kimberly A. Moore., Sederal Circuit
- **Elena Kagan**, Assoc. Justice, Supreme Court
- Mary L. Schapiro, S.E.C.
- Priscilla E. Guthrie, National Intelligence
- Ivan K. Fong, Homeland Security
- Sean D. Kennedy, White House
- **Demetrios Marantis**, White House
- Susan S. Sher, White House

		Leader-v-Facebook-F-13-00218-Aug-7-2013.pdf>. U.S. PATENT OFFICE PRESS RELEASE ANNOUNCING ITS FACEBOOK PAGE, MAY 20, 2010: "US Patent Office Page on Facebook." USPTO Press Release, May 20, 2010 < <u>http://www.scribd.com/doc/161914552/US-Patent-Office-Page-on- Facebook-USPTO-Press-Release-May-20-2010</u> >; See also < <u>https://docs.google.com/file/d/0B2SfG2nEsMfqa3A1YiR10C1sM3c/edit?usp=</u> <u>sharing</u> >.
e.	JPMorgan Chase	Notoriously known to be directing the investing activities of Morgan Stanley, T. Rowe Price, Goldman Sachs regarding all things Facebook via Chairman Jamie Dimon. Gastlight Health and athenahealth Director Ann H. Lamont is married to Edward "Ned" Lamont , grandson of the founder of JPMorgan, Thomas W. Lamont . Castlight Health and athenahealth are embroiled in the Obamacare and HealthGare.gov scandal. U.S. CTO Todd Y. Park is founder of both athenahealth and Castlight Health. Park's brother, David Y. Park , is the current chief operating officer at athenahealth. Todd Y. Park has advised the Obama administration that they are clear to make the claim that HealthCare.gov technology is open source, despite the evident <i>Leader v. Facebook</i> frauds, among others. The Lamont's hold substantial amounts of Goldman Sachs , JPMorgan and Morgan Stanley holdings which benefited remarkably from Facebook transactions. Ann Huntress Lamont (a.k.a. Ann H. Lamont) and Edward M. ("Ned") investments in Facebook Club Funds, invested by 2006, prepared Nov. 26, 2013 < <u>http://www.scribd.com/doc/187452662/Ann-Huntress-Lamont-a-k-a-</u> Ann-H-Lamont-and-Edward-M-Ned-investments-in-Facebook-Club-Funds- invested-by-2006-prepared-Nov-26-2013>; <i>See</i> also < <u>https://docs.google.com/file/d/0B2SfG2nEsMfqckwwdGg2Yy10NWs/edit</u> >.

FLPSX, FLPKX and Fidelity funds held by *Leader v.* Facebook judges & Obama administration officials:

- Kimberly A. Moore., Sederal Circuit
- **Elena Kagan**, Assoc. Justice, Supreme Court
- Mary L. Schapiro, S.E.C.
- Priscilla E. Guthrie, National Intelligence
- Ivan K. Fong, Homeland Security
- Sean D. Kennedy, White House
- Demetrios Marantis, White House
- **Susan S. Sher**, White House

f.	Microsoft	Microsoft is one of Facebook's largest shareholders. This fact is notoriously known. In addition, Microsoft is a director in the "Leaders Circle" of the Federal Circuit Bar Association (FGBA) , which made an appearance in the <i>Leader v. Facebook</i> appeal. Microsoft's counsel in the <i>Microsoft v. iAi</i> case in 2011 was Facebook's appeals attorney in <i>Leader v. Facebook</i> —Thomas G. Hungar, Gibson Dunn LLP . Chief Justice John G. Roberts, Jr. recused himself from that matter due to his relationship to Hungar and Microsoft. In fact, Thomas G. Hungar, Gibson Dunn LLP, was "counsel of record" for Microsoft. Also representing Microsoft in i4i was Weil Gotshal LLP , who also made an appearance for the FCBA in <i>Leader v. Facebook</i> . Despite Justice Roberts' recusal in Microsoft v. i4i, he failed to recuse himself in this matter where his conflicts were markedly more obvious, including his holdings in such Facebook "dark pool" funds as Fidelity Contrafund K which held stock in Facebook and numerous notoriously known Facebook cartel members, including athenahealth, Microsoft, Goldman Sachs, Dropbox, IBM, JPMorgan, Linkedin, Morgan Stanley, State Street Gorp, Tesla Motors, Baidu (China), and Mail.ru (Russia).
		 Response to Request of Federal Circuit Bar Association's Request for Reissue Re. Leader v. Facebook, Case No. 2011-1366 (Fed. Cir.) by Lakshmi Arunachalam, Ph.D., Sep. 17, 2012 http://www.scribd.com/doc/106156081/Response-to-Request-of-Federal-Circuit-Bar-Association-s-Request-for-Reissue-Re-Leader-v-Facebook-Case-No-2011-1366-Fed-Cir-by-Lakshmi-Arunach Federal Circuit Bar Online Community, Leaders Circle 2013, accessed Dec. 10, 2013 http://www.scribd.com/doc/190739193/Federal-Circuit-Bar-Online-Community-Leaders-Circle-2013-accessed-Dec-10-2013. Microsoft Corp. v. i4i Ltd. Partnership, 131 S. Ct. 2238 - Supreme Court 2011.

FLPSX, FLPKX and Fidelity funds held by *Leader v.* Facebook judges & Obama administration officials:

- Kimberly A. Moore., Sederal Circuit
- **Elena Kagan**, Assoc. Justice, Supreme Court
- Mary L. Schapiro, S.E.C.
- Priscilla E. Guthrie, National Intelligence
- Ivan K. Fong, Homeland Security
- Sean D. Kennedy, White House
- Demetrios Marantis, White House
- **Susan S. Sher**, White House

g.	Morgan Stanley	Facebook's underwriter and large investor, notoriously known. Morgan Stanley also received a \$13+ billion 2008 stimulus grant which was overseen by Facebook collaborator Lawrence "Larry" Summers , who had just recently received hundreds of thousands in speaking stipends from Morgan Stanley compatriots at Goldman Sachs earlier that year, among other perks. Summers counts Facebook COO Sheryi K. Sandberg as his protégé and former employee at the World Bank and U.S. Treasury .
h.	State Street Corporation	Fellow recipient with Goldman Sachs and Morgan Stanley of approximately \$33 billion (collectively) in 2008 stimulus funds overseen by Facebook collaborator Lawrence "Larry" Summers , who had just recently received hundreds of thousands in speaking stipends from Goldman earlier that year, among other perks.
i.	UBS	A Facebook IPO underwriter along with Goldman Sachs and Morgan Stanley , notoriously known.
ix.	Wal-Mart	Faceboook's largest investor and director, James W. Breyer , Accel Partners LLP , was also a director at Wal-Mart and was responsible for a deep embedding of Facebook technology in the Wal-Mart site. Breyer resigned as a long time director of Wal-Mart after the Mexican bribery scandal was uncovered. "Vast Mexico Bribery Case Hushed Up by Wal-Mart After Top-Level Struggle - Confronted with evidence of widespread corruption in Mexico, top Wal-Mart executives focused more on damage control than on rooting out wrongdoing, an examination by The New York Times found" by David Barstow, <i>The New York Times</i> , Apr. 21, 2012 < <u>http://www.nytimes.com/2012/04/22/business/at-wal-mart-in-mexico-a-bribe-inquiry-silenced.html?pagewanted=all& r=0>.</u>

FLPSX, FLPKX and Fidelity funds held by *Leader v.* Facebook judges & Obama administration officials:

- Kimberly A. Moore., Sederal Circuit
- **Elena Kagan**, Assoc. Justice, Supreme Court
- Mary L. Schapiro, S.E.C.
- Priscilla E. Guthrie, National Intelligence
- Ivan K. Fong, Homeland Security
- Sean D. Kennedy, White House
- **Demetrios Marantis**, White House
- Susan S. Sher, White House

d.	Xerox Corp.	Facebook's expert witness, Dr. Saul Greenberg , is closely associated and was formerly employed by Xerox Corp. and asserted a number of Xerox patents as alleged prior art at the <i>Leader v. Facebook</i> trial. Despite losing his arguments at trial, and in two patent reexaminations, Facebook continues to press these Xerox patents. Facebook somehow got Patent Office Director, David J. Kappos , to order an unprecedented third patent reexam of Leader's U.S. Patent No. 7,139,761. The patent examiner, Deandra Hughes has dramatically reversed her longstanding opinions on these Xerox assertions. As troubling, Kappos assigned judge Stephen C. Siu as chief patent judge in this matter, despite the
		fact that no one disclosed that Judge Siu was formerly employed by Microsoft. David J. Kappos holds substantial Facebook "dark pool" stock acquired within weeks after being appointed director of the Patent Office by President Obama. "Expert witness practiced 'dark arts'" by Origins of Facebook's Technology, Aug. 23, 2011 < <u>http://facebook-technology-</u> <u>origins.blogspot.com/2011/08/lesson-in-expert-witness-dark-arts.html</u> >.
		Testimony of Dr. Saul Greenberg, Expert Witness, Facebook, <i>Leader v.</i> <i>Facebook</i> - Trial Transcript, Fri. Jul. 23, 2010 < <u>http://www.scribd.com/doc/87481961/Leader-v-Facebook-Trial-Transcript-Fri-Jul-23-2010</u> >. US Patent Office FOIA APPEAL, F-13-00218 in Leader v. Facebook, Aug. 21, 2013 < <u>http://www.scribd.com/doc/165490215/US-Patent-Office-FOIA-APPEAL-F-13-00218-in-Leader-v-Facebook-Aug-21-2013</u> >.
		Kappos, David J. Executive Branch Personnel PUBLIC FINANCIAL DISCLOSURE REPORT, U.S. Office of Gov't Ethics, May 16, 2009 < <u>http://www.scribd.com/doc/182725282/Kappos-David-J-Executive-Branch-Personnel-PUBLIC-FINANCIAL-DISCLOSURE-REPORT-U-S-Office-of-Gov-t-Ethics-May-16-2009</u> >.

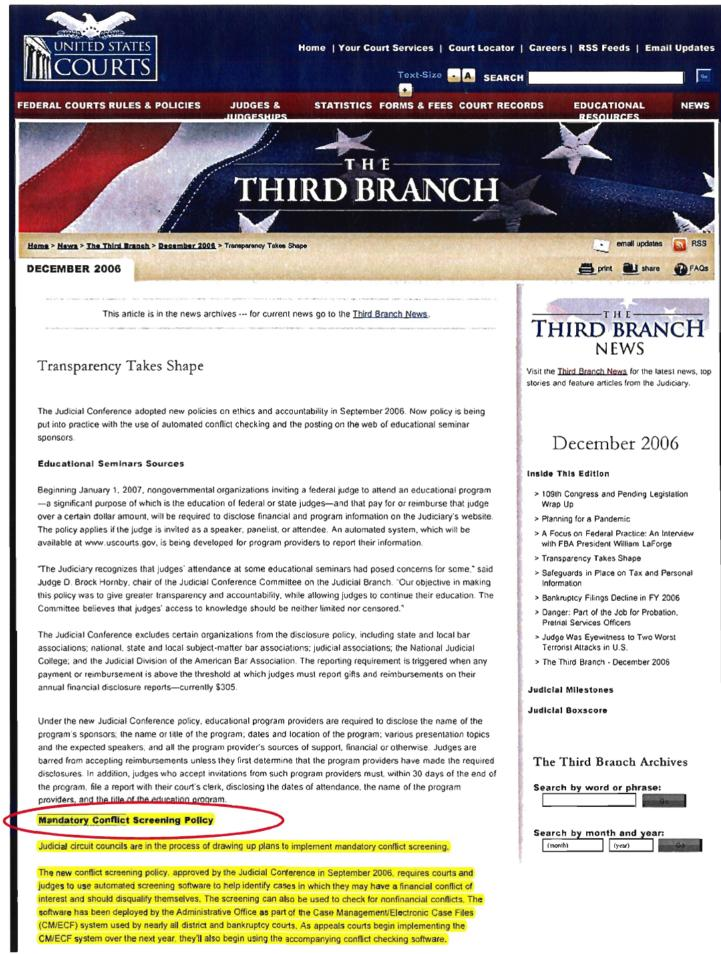
FLPSX, FLPKX and Fidelity funds held by *Leader v.* Facebook judges & Obama administration officials:

- Kimberly A. Moore., Sederal Circuit
- **Elena Kagan**, Assoc. Justice, Supreme Court
- Mary L. Schapiro, S.E.C.
- Priscilla E. Guthrie, National Intelligence
- Ivan K. Fong, Homeland Security
- Sean D. Kennedy, White House
- Demetrios Marantis, White House
- Susan S. Sher, White House

84 Obama Cabinet Members & **7 Federal Judges** involved with *Leader v. Facebook* hold one or more Vanguard Funds invested in Facebook pre-IPO dark pools.

Evidence Resources:

- Conflicts Analysis: The most comprehensive archive of judicially recognizable source material and conflicts of interest analysis is accessible from the *Leader v. Facebook* investigative news reporting Google search tool at <u>http://americans4innovation.blogspot.com</u>.
- 2. VBTIX, VBMFX Vanguard Total Bond Market Index I Annual Report, Vanguard/Morningstar, December 31, 2012, accessed Jan. 19, 2014 <<u>http://quote.morningstar.com/fund-filing/Annual-Report/2012/12/31/t.aspx?t=VBTIX&ft=N-CSR/A&d=861df3c7d55aae52a424cdd1e0f4aa82</u>>.
- 3. VBTIX, VBMFX Vanguard Total Bond Market Index I Annual Report, Vanguard/Morningstar, December 31, 2012, accessed Jan. 19, 2014
 <<u>https://www.actionsxchangerepository.fidelity.com/ShowDocument/ComplianceEnvelope.htm? f</u> ax=-18%2342%23-61%23-110%23114%2378%23117%2320%23-1%2396%2339%23-62%23-21%2386%23-100%2337%2316%2335%23-68%2391%23-66%2354%23103%23-16%2369%23-30%2358%23-20%2376%23-84%23-11%23-87%230%23-50%23-20%23-92%23-98%23-116%23-28%2358%23-38%23-43%23-39%23-42%23-96%23-88%2388%23-45%23-28%23-82%2318%2398%23-55%23-36%23-18%23-102%23-74%235%23-89%23-105%23-67%23126%2377%23-126%23100%2345%23-44%23-73%23-15%238%23-21%23-37%23-17%23-14%23-98%23123%23-18%2345%23-59%23-82%2367%2383%23112%2317%2370%23-78%2378%23-50%2336%23-86%23-90%2381%23-21%23-119%23-30%23120%2349%2328%23-98%2333%2351%23-78%23-119%23-16%2350%23-58%2350%23102%2348%23-17%2352%23-99%23>.
- 4. VBTIX, VBMFX Vanguard Total Bond Market Index, EDGAR, Dec. 31, 2012, accessed Jan. 19, 2014 <<u>http://www.sec.gov/Archives/edgar/data/794105/000093247113008064/0000932471-13-008064-index.htm</u>> | CIK <u>0000794105</u> | Series <u>S000002564</u> | Vanguard Total Bond Market Index Fund | Class/Contract <u>C000007064</u> | Institutional Shares VBTIX.



As new matters are docketed in CM/ECF, the conflict checking software compares names of parties and attorneys to the names on a judge's recusal list.

However, the software cannot catch every conflict. And that's due in part to the ever-changing nature of big business,

"Keeping track of conflicts can be extremely complicated," said Judge Gordon J. Quist, chair of the Judicial Conference Committee on Codes of Conduct, "Especially when mergers and acquisitions lead to continual changes in investment portfolios. The parties are responsible for providing notice of corporate changes, and the courts need to make sure this happens. And judges should always perform a manual check for conflicts, in addition to the automated screening."

The AO, with the Judicial Conference Committee on Codes of Conduct and with input from judges, circuit executives and clerks of court, has prepared a model plan for conflict screening that addresses key issues and offers sample language spelling out the obligations of courts and judges. The model plan also offers a number of options for possible adoption by circuit councils or courts. For example, one option is to determine how frequently screening software will run. Circuit councils will report to the Judicial Conference on their preliminary plans by January 31, 2007.

Contact Us | Careers | Privacy & Security Policy | Judicial Conduct & Disability | Glossary of Legal Terms Widgets | Translate | ⁴⁰ BrowseAloud | Operating Status

This site is maintained by the Administrative Office of the U.S. Courts on behalf of the Federal Judiciary.

The purpose of this site is to provide information from and about the Judicial Branch of the U.S. Government.

http://www.cadc.uscourts.gov/internet/home.nst/Content/VL%20-%20Rules%20Policies%20Procedures%20-%20Mandatory%20Conflict% 20Screening%20Plan/\$FILE/mandatoryconflictplanfinal2.pdf See also: http://www.scribd.com/doc/200015259/JUDICIAL-COUNCIL-OF-THE-DISTRICT-OF-COLUMBIA-CIRCUIT-MANDATORY-CONFLICT-SCREENING-PLAN-accessed-Jan-15-2013

JUDICIAL COUNCIL OF THE DISTRICT OF COLUMBIA CIRCUIT

MANDATORY CONFLICT SCREENING PLAN

Preface: On September 19, 2006, the Judicial Conference of the United States adopted a mandatory conflict screening policy requiring courts and judges to implement automated screening to identify financial conflicts of interest. Although automated screening (like manual screening) is not foolproof, it is a valuable tool for detecting possible financial and other conflicts of interest. The Judicial Conference policy is to be administered and directed by the circuit councils or by those individual courts not subject to the authority of a circuit council.

Authority: The Judicial Council of the District of Columbia Circuit adopts this plan under the authority set forth in 28 U.S.C. § 332(d)(1) and in accordance with the mandatory financial conflict screening policy adopted on September 19, 2006, by the Judicial Conference.

§ 1. Scope. This plan applies to the court of appeals, district court, and bankruptcy court within the District of Columbia Circuit as defined by law, and to each judge of those courts in regular active service, retired under 28 U.S.C. §§ 371(b) or 372(a) and performing duties pursuant to a designation under 28 U.S.C. §§ 291 to 294, or recalled to judicial service. This plan does not apply to judges retired under 28 U.S.C. §§ 371(b) or 372(a) but not performing duties or retired judges eligible for recall but not serving on recall.

§ 2. Definitions. For purposes of this plan:

(a) "Conflict of interest" refers to an interest that disqualifies a judge as provided in Canon 3C(1) of the Code of Conduct for United States Judges. See also 28 U.S.C. § 455(a), (b).

(b) "Financial conflict" or "financial conflict of interest" refers to a financial interest that disqualifies a judge as provided in Canon 3C(1)(c) of the Code of Conduct for United States Judges. See also 28 U.S.C. § 455(b)(4).

(c) "Financial interest" has the meaning set forth in Canon 3C(3)(c) of the Code of Conduct for United States Judges. See also 28 U.S.C. § 455(d)(4).

(d) "Judge" refers to circuit, district, bankruptcy, and magistrate judges and any other judicial officers subject to the Code of Conduct for United States Judges.

§ 3. Court Obligations. Each court shall implement automated screening to identify possible financial conflicts of interest for each judge appointed, designated and assigned, transferred, temporarily assigned, or recalled to serve the court. Each court shall use the screening component of the Case Management/Electronic Case Files (CM/ECF) system <u>or</u> the screening component of the Appellate Information Management System (AIMS). Additionally, pursuant to § 6 of this plan the circuit council approves the use by the court of appeals of its automated calendaring program ("CABS") to further aid in the implementation of this policy. In implementing the screening, each court shall:

(a) enter the following information into the database used for automated screening or (when feasible) arrange for the parties to do so: the parties, attorneys, law firms, and corporate parents disclosed by the parties;

(b) at the request of a judge, enter the judge's conflicts list into the database used for automated screening or assist the judge or chambers staff to do so;

(c) take reasonable steps to ensure that parties and/or attorneys provide information needed for conflict screening, including corporate parent statements as required by Fed. R. App. P. 26.1, Fed. R. Bankr. P. 1007(a)(1) and 7007.1, Fed R. Civ. P. 7.1, Fed. R. Crim. P. 12.4, and local court rules that supplement the relevant Federal Rules.

(d) conduct automated screening on a regular schedule, including screening new matters as they are assigned or to be assigned to a judge or panel and screening all existing matters periodically or after each new entry of relevant information into the database used for automated screening;

(e) notify the judge (or designee), when a possible conflict is identified;

(f) provide periodic notices to judges reminding them to review and update their conflicts lists and to review and update the designee who will receive notice when a possible conflict is identified; and

(g) provide information, training, and assistance to judges and staff to facilitate their participation in automated screening.

§ 4. Obligations of Judges. Each judge has the ultimate responsibility for identifying and avoiding conflicts of interest and should ensure that assigned matters are reviewed for conflicts before action is taken in the matter. To assist in discharging this obligation, each judge shall use automated screening to identify financial conflicts of interest by using the screening system implemented by each court to which the judge is appointed, designated and assigned, transferred, temporarily assigned, or recalled to serve. Each judge may also use the court's automated screening to identify conflicts of interest other than financial conflicts. While the United States Judicial Conference mandates the use of automated screening for conflicts, nothing in this policy precludes judges from supplementing automated screening resources by utilizing additional methods such as manual screening to identify conflicts. Each judge also shall:

(a) keep informed about personal and fiduciary financial interests, and make a reasonable effort to keep informed about the personal financial interests of the spouse and minor children residing in the household, as required by Canon 3C(2) of the Code of Conduct for United States Judges; see also 28 U.S.C. § 455(c);

(b) develop a "conflicts list," identifying financial conflicts, for use in automated screening;

(c) review the conflicts list at regular intervals and update the conflicts list as financial interests change;

(d) employ the conflicts list in the court's automated screening by entering the interests listed into the database used for automated screening; the information may be entered personally, by chambers staff, or with the assistance of court staff; and

(e) when notice is provided to the judge (or designee) that a possible conflict has been identified, determine or cause to be determined whether a conflict exists and then arrange for appropriate action to resolve the conflict (i.e., nonassignment, recusal, divestiture of the interest).

§ 5. Exceptions.

(a) Upon application, the circuit council shall except a court from § 3 of this plan, and shall except the judges of that court from § 4 of this plan, where automated screening through CM/ECF, AIMS, or any other automated screening system is not available. The circuit council shall limit the duration of the exception to the time period necessary to allow the court to implement automated screening as provided in this plan.

(b) Upon application, the circuit council may except a judge from § 4 of this plan where the circumstances indicate that the judge's participation in automated screening is unnecessary to identify financial conflicts of interest or is otherwise infeasible, including in the following circumstances:

(1) the judge has no case currently assigned and is not receiving new assignments (e.g., due to serious illness); or

(2) the judge files a written certification stating that he or she knows of no financial interest attributable to the judge requiring disqualification as a financial conflict of interest and does not expect to acquire such an interest in the foreseeable future.

The circuit council shall specify the duration of the exception (i.e., a specified time period or permanent), provided, however, that an exception under § 5(b)(2) of this plan shall not exceed <u>one year</u>.

§ 6. Approval of Alternative Screening. A court may request that the circuit council approve an alternative automated screening system other than CM/ECF or AIMS (such alternative system may not receive automation support from the Administrative Office). The circuit council shall approve an alternative system only if its functionality is comparable to the automated screening in CM/ECF or AIMS in all major respects, including the ability to:

(a) create and store electronically a judge's conflicts list;

(b) compare entries on a judge's conflicts list to parties, attorneys, law firms, and corporate parents in the court's docket;

(c) allow for screening on a regularly scheduled basis and on an ad hoc basis; and

(d) provide notice to a judge when a possible conflict is identified.

§ 7. Reporting Obligations.

(a) Each chief judge shall make such reports as are requested by the circuit council.

(b) The circuit council shall make such reports as are requested by the Judicial Conference.

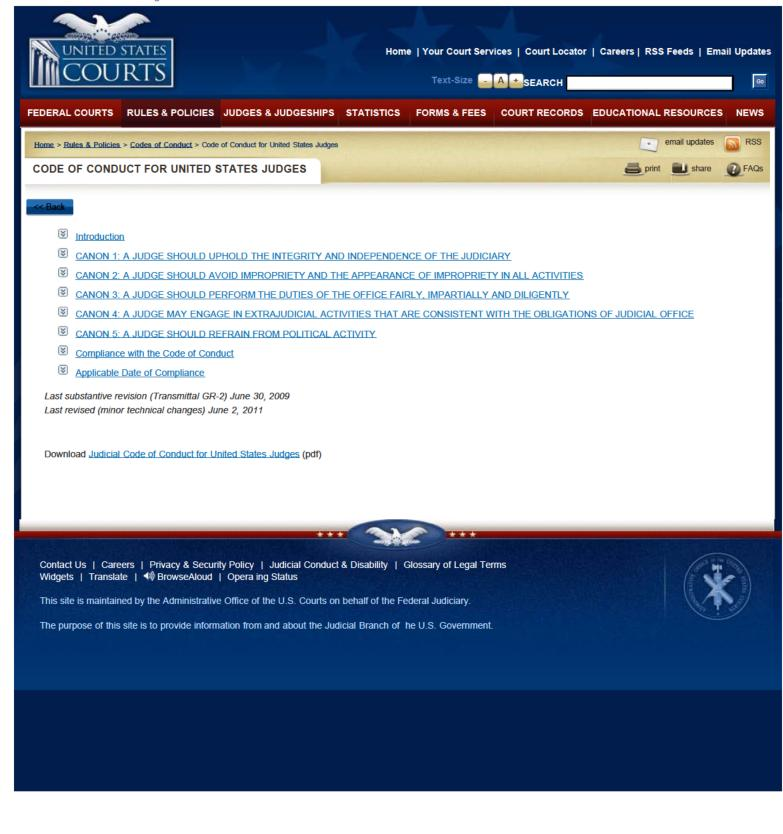
§ 8. Confidentiality of Conflicts Lists. Nothing in this plan requires a court or judge to disclose the interests listed on a conflicts list to anyone except to the limited extent necessary in the court's implementation of its automated screening.

§ 9. Enforcement. Under the authority of 28 U.S.C. § 332(d)(1), courts and judges subject to this plan must comply with its requirements. A judge who violates this plan may be subject to discipline in accordance with 28 U.S.C. §§ 332(d)(2) and 351-364. A judge appointed by a court who violates this plan may be subject to discipline by the appointing court in accordance with existing customary practices.

§ 10. Effective Date. This plan takes effect on January 1, 2008.

Adopted by the Judicial Council of the District of Columbia Circuit on December 20, 2007.

Code of Conduct for United States Judges



A	010
Rev.	1/2013

FINANCIAL DISCLOSURE REPORT FOR CALENDAR YEAR 2010

1. Person Reporting (last name, first, middle initial)	2. Court or Organization	3. Date of Report	
Maarc, Kimberly A.	Federal Circuit	05/12/2011	
4. Title (Article III Judges Indicate active or senior status; magistrate judges indicate full- or part-time) Circuit Judge	Sz. Report Type (check *ppropriate type) Nomination. Date Initial Image: Annual Sb. Amended Report	6. Reporting Period 01/01/2010 to 12/31/2010	
7. Chambers or Office Address U.S.C.A. Federal Circuit 717 Madison Place NW Washington, DC 20439	8. On the basis of the Information contained in this Report and a modifications pertaining thereto, it is, in my opinion, to comp with applicable laws and regulations. Reviewing Officer		
IMPORTANT NOTES: The instructions accompanying this form must be followed. Complete all parts, checking the NONE box for each part where you have no reportable information. Sign on last page.			

I. POSITIONS. (Reporting individual unly: see pp. 9-13 of filing instructions.)

NONE (No reportable positions.)

POSITION

NAME OF ORGANIZATION/ENTITY

1.	
2.	
3.	
4.	
5.	

II. AGREEMENTS. (Reporting Individual only; see pp. 14-16 of filing Instructions.)

Moore, Kimberly A.

III. NON-INVESTMENT INCOME. (Reporting Individual and spouse; see pp. 17-24 of filing instructions.)

A. Filer's Non-Investment Income

ι.

2.

3.

4,

NONE (No reportable non-investment income.)

DATE	SOURCE AND TYPE	<u>INCOME</u> (yours, noi spouse's)
. 2010	West-Thomson, Book Royalitics	\$5,603.76
		·····
l.		
l,		

B. Spouse's Non-Investment Income - If you were married during any parilon of the reporting year, complete this section.

NONE	NONE (No reportable non-investment income.)					
	DATE	SOURCE AND TYPE				
1. 2010		altorney, self-employed, parener				
2						
3.						
4.	·					

IV. REIMBURSEMENTS - transportation, ladging, food, criteriainment

(Includes those to spouse and dependent children; see pp. 25-27 of filing instructions.)

NONE (No reportable reimbursements.)

	SOURCE.	DATES	LOCATION	<u>PURPOSE</u>	ITEMS PAID OR PROVIDED
۲. 	Association of Corporate Patent Counsel	6/28/2010 ~ 6/30/2010	Philadelphia, Pennsylvania	Conference	Milcage, Meals, & Lodging
2. ~	Philadelphia Intellectual Property Law Assoc	I 1/1 8/2010	Philadelphia, Pennsylvania	PIPLA Dinner	Mileage, Meals, & Lodging
3.	University of San Diego School of Law	12/2/2010 - 12/5/2010	San Diego, California	Conference	Transportation, Meals, & Lodging
4.					
5.					

FINANCIAL DISCLOSURE REPORT	Name of Person Reporting	Date of Report
Page 3 of 9	Moore, Kimberly A.	05/12/2011
V. GIFTS. (Includes those to spouse and dependent children; see pp.	28-31 of filing instructions.)	

\checkmark	NONE (No reportable gifts.)	
	SOURCE	DESCRIPTION

).	
2.	
3.	
4,	
s	

VALUE

VI. LIABILITIES. (Includes those of spouse and dependent children; see pp. 32-33 of filing instructions.)

NONE (No reportable liabilities.)

CREDITOR	DESCRIPTION	VALUE CODE
I. National City Mortgage Co.	Mortgage on Rental Property	0
2. Citibank	Loan	. к
3.		
4.		
5.		

05/12/2011

VII. INVESTMENTS and TRUSTS - Income, volue, Iransocilons (Includes those of spouse and dependent children; see pp. 34-60 of filing instructions.)

NONE (No reportable income, assets, or transactions.)

			в.	,	2.			D.		
	A. Description of Astets	laco	ເວ. ກາະ during		luc at end	Transactions during reporting period				
	(including trust assets)		ning period		ing period			113 021113	, chor (1) P	period
	Flace "(X)" after each asses exempt from prior disclosure	(1) Arnouni Code 1 (A-H)	(2) Type (c.g., div., rent, or int.)	(1) Value Code 2 (J-P)	(2) Value Method Code J (Q-W)	(1) Type (e.g., buy, sei), redemption)	(2) Date mm/dd/yy	(3) Valuc Code 2 (J-P)	(4) Gain Code I (A+H)	(3) Identity of buyes/seller (if private transzetion)
1.	Rental Property (2008 \$2,211,554.00)	F	Rent	PI	S					
2.	Chevy Chase Bank Checking Account	A	Interest	м	r					
3.	Citibank	D	ไทโตกรร	ţ	Ŧ					
4.	Nonhwestern Murus) Life Insurance	B	Dividend	Ş	Ť					
S .	Nonhwestern Mutual Life Insurance	В	Dividend	1	т					
6.	Berkshire Life Insurance	^	Dividend	J	Ť					
7.										
8.	Fidelity Retirement Account									
9.	-Fidelity Capital & Income	В	Dividend			Buy	04/12/10	J		
10.						Sold	05/05/10	м	ε	
11.	-Fidelity Contra		None			Sold	01/08/10	к	D	
12.	-Fidelity Contra K	^	Dividend			Buy	01/08/10	к		
13.						Buy (add'l)	04/12/10	J		
14.						Sold	05/05/10	L	A	
15.	-Fidelity Low PR STK		None			Sold	01/08/10	к	E	
16.	-Fidelity Low PR STK K		None			Виу	01/08/10	к		
17.						Buy (sdd3)	04/12/10	J		

I. Income Gain Codes: {See Cohumns Fill and D4}

2. Value Codes

(See Columne C I and D3)

3 Value Medual Cades (See Column C2) F = (\$0,00) - \$100,000 J - \$15,000 or krss N - \$750,00) - \$500,600 P3 - \$25,000,001 - \$50,000,000 Q =Apertinal U =Reek Valoc

A =\$1,000 or less

B =\$1.001 - \$2.500 G =\$100,001 - \$1.00,000 K =\$15.001 - \$50.000 O =\$500,001 - \$1,000,000

R =Cost (Rest Estate Only) V =Other C =52,501 - 55,000 111 =51,000,001 - 55,000,000 L =550,001 - 5100,000 P1 =51,000,001 - 55,000,000 P4 =Marc than \$50,000,000 S = A tags uncert W =Etrim stud D = \$\$,600,601 - \$15,600 \$12 = More than \$\$,000,000 \$12 = \$1,00,001 - \$250,000 \$22 = \$\$,600,001 - \$250,000,000 E =\$15,001 - 550,000

.

T =Cash Market

VII. INVESTMENTS and TRUSTS - Income, value, transactions (Includes those of spouse and dependent children; see pp. 34-60 of filling instructions.)

NONE (No reportable income, assets, or transactions.)

A. Description of Assets (including crust assets)		B. Income during reporting period		C. Gross value at end of reporting period		D. Transactions during reporting period			
Place "(X)" after each asses exempt from prior disclosure	()) Amounu Code) (A-H)	(2) Type (e.g. div., rent or int)	(1) Value Code 1 (J·P)	(2) Value Method Code 3 (Q-W)	(1) Type (e.g., buy, sell, redcmptios)	(2) Daie mm/dd/yy	(3) Value Code 2 (J·P)	(4) Gzin Code I (A-H)	(5) Identity of buyer/seller (if private transaction)
18.				_	Sold	05/05/10	L	R	
19Fideliny US BD Index	٨	Dividend			Sold	01/08/10	м	с	
20Vang Toi Bd Mki Inst	A	Dividend			Buy	01/08/10	м		
21.					Sold	03/15/20	м	B	
22.					Buy	04/12/10	J		
23.					Buy (add'l)	05/05/10	ч	-	
24.					Sold	05/24/10	и	A	
25. Fideliny US Gov't Res	A	Dividend			Buy	03/15/10	м		
26.					Sold	05/05/10	м	A	
27.									
28. Smith Barney Retirement Account * (See Part VIII)		None			Closed	07/06/10	м		
29.									
30. Charles Schwab Accounts A									
3)Proshives Ulura Financial		None			ડબર	02/02/10	ĸ	D	
32Proshares Ultra Short		None	ĩ	т	Buy (add'l)	05/05/10	ĸ		
33Alitel Carp Notes	с	Interest	к	т					
34United Health Bonds	B	Interest	к	r					

 Ia come Сона Совет: (See Column B1 200 D4)

- 2 Value Codes
- (See Columne C1 and D3)

 Volue Method Codes (See Column C7) P=556,001 - 5100,000 J \ 515,000 or fess N \ 5150,001 - 5500,000 P3 - 515,000,001 - 550,000,000 Q = Appressiol U \ Bool, Value

A = \$1,000 or lea

8 = \$1,001 - \$2,500 G ~\$100,001 - \$1,000,000 K = \$13,001 - \$1,000,000 O = \$500,001 - \$1,000,000

R. -Cest (Real Estate Only) V -Other C'=\$2,501-\$5,000 111 >\$1,000,001 - \$5,000,000 L =\$50,001 - \$100,000 P1 =\$1,000,001 - \$5,000,000 P4 =More Uan \$50,000,000 S = A secismicn1 W'=Estimated D =55,00) - \$15,000 H2 =klare dua \$3,000,000 H4 =\$100,001 - \$250,000 P2 =\$5,000,001 - \$25,000,006 E=\$15,00) - \$50,000

T =Cash Marko

.

Name of Person Reporting Moore, Kimberly A.

05/12/2011

VII. INVESTMENTS and TRUSTS - Income, relue, transactions (Includes those of spouse and dependent children; see pp. 34-60 of filing instructions.)

NONE (No reportable income, assets, or transactions.)

A. Description of (including trust		B. Scome during parting period	Grass va	C. Nuc at end ing period		period			
Place "(X)" after eccrept from prior		ni Type (c.g., I div, reni,	(1) Valuc Code 2 (J·P)	(2) Value Method Code 3 (Q-W)	(1) Typc (c.g., buy, sell, redemption)	(2) Daie mm/dd/yy	(3) Value Code 2 (1-P)	(4) Gain Code I (A-H)	(S) Identity of buyer/setter (if private transaction)
35 Anheuser Busch Bon	ds B	Interest	L	7					,
36Ingersoll-RND	с	Interest	L	Ť					
37XTO Energy Inc	B	Interest	ĸ	т					_
38Profunds Ultra Latin	Απετίεα	None			Sold	05/05/10	J	с	
39. Vanguard GNMA	c	Dividend	L	т					
40Vanguard High Yield	с	Dividend	L	т	Buy (add'l)	05/06/10	J		
41.									
42. Charles Schwab Acco	צותש B								
43Schwab Stable Value	Scloci	None			Buy	04/05/10	1		
44.					Buy (add1)	05/04/10	ſ		
45.					Buy (ədd ^{r;})	06/03/10	ſ		
46.					Buy (zdd1)	05/09/10	א		
47.					Buy (add?)	07/06/10	м		
48.					Buy (add'!)	08/03/10	1		
49.					So)d	08/17/10	0	В	
50Schwab Stable Value	[nsi]]]]	None	0	т	Виу	08/17/10	0		
SI					Buy (add't)	09/02/10	1		

I, Income Gain Codes. (See Columns B I and D4) ? Value Codes

(See Columnas CI and O3)

). Value Method Cales

(See Column C7)

.

F = \$50,001 - \$100,000) = \$13,000 or kass N = \$13,000 or kass N = \$1350,000,001 - \$50,000,000 P3 = \$13,000,001 - \$50,000,000 Q = Argonisal U = Daok Maluc

A = \$1,000 or less

D =51.00) - \$2,500 G =5100,001 - \$1,000,000 K =515,001 - \$50,000 D =5560,001 - \$1,000,000

R =Con (Real Estate Only) V =Oulet $\label{eq:2.50} \begin{array}{l} < = $2,501 + $5,000 \\ H1 = $1,000,001 + $5,000,000 \\ L = $50,001 + $100,000 \\ P1 = $1,000,001 + $5,000,000 \\ P3 = $4,000,001 + $5,000,000 \\ P3 = $4,000,001 + $5,000,000 \\ S = $4,500,001 + $50,000,000 \\ S = $4,500,000 \\ S = $4,500,001 + $50,000,000 \\ S = $4,500,001 + $500,000 \\ S = $4,500,000 \\ S = $4,50$

D =55,001 - \$15,000 N2 - More dan \$5,000,000 M =\$100,001 - \$750,000 P2 =\$5,000,001 - \$25,000,000 E-\$15.001 · \$50,000

ις/πείλ δα:3= τ

.

Name of Person Reporting

Moore, Kimberly A.

VII. INVESTMENTS and TRUSTS - Income, value, transactions (Includes those of spouse and dependent children; see pp. 34-60 of filing instructions.)

NONE (No reportable income, assets, or transactions.)

	A. Description of Assets (including trust assets)		B. C. Income during Gross value at end reporting period of reporting period			D. Transactions during reporting period					
	Place "(X)" after each 23501 exempt from prior disclosure	(1) Amourni Code 1 (A-H)	(2) Type (e.g., div., רפתו, or int.)	(1) Value Code 2 (J-P)	(2) Value Method Code 3 (Q-W)	(1) Type (e.g., buy, sell, redemption)	(2) Daie mm/dd/yy	(3) Value Code 2 (J-P)	(4) Gain Code I (A-H)	(5) Identity of buyer/seller (if private transaction)	
52.						Buy (add'1)	10/04/10	1			
53.						Buy (add'l)	11/03/10	3			
54,						Buy (add'l)	12/02/10	١			
55.											

I. Income Gain Codes:

(See Columns B I and D4) 2. Value Codes

(See Columns C) and D))

J. Value Method Codes (See Column C2)

A =\$1,000 or less F -\$50,001 - \$100,000 1=\$15,000 or less N =\$250,001 · \$500,000 P3 =\$25,000,001 - \$50,000.000 Q = Appraisal U = Book Value

002,52 - 100. 12= C G =\$100,001 - \$1,000,000 K =\$15,001 - \$50,000 Ó = \$500,001 - \$1,00,000

R =Cost (Rea) Estate Only) V =Other

C =\$2,501 · \$5,000 000,000,22 - 100,000,12~ 111 L=\$50,001 - \$(00,000 PI=\$1,000,001 - \$5,000,000 P4=More Ilian \$50,000,000 S ~ A second W=Estimated

D =\$5,001 - \$15,000 H2 = More Iban \$5,000.000 A1 =\$100,001 - \$250,000 P2 = \$\$,000,001 - \$25,000,000 E =\$15,001 - \$50,000

T =Cash Market

Page 8 of 9

VIII. ADDITIONAL INFORMATION OR EXPLANATIONS. (Indicate part of report.)

Part VII.

Smith Barney Retirement Account:

This is a retirement account that doesn't allow individual control of investment selections. This account was rolled over into Charles Schwab Accounts B - Schwab Stable Value Select on 7/6/2010.

Page 9 of 9

,

IX. CERTIFICATION.

I certify that all information given above (including information pertaining to my spouse and minor or dependent children, if any) is accurate, true, and complete to the best of my knowledge and belief, and that any information not reported was withheld because it met applicable statutory provisions permitting non-disclosure.

I further certify that earned income from outside employment and honoraris and the acceptance of gifts which have been reported are in compliance with the provisions of 5 U.S.C. app. § 501 et. seq., 5 U.S.C. § 7353, and Judicial Conference regulations.

Signature: s/ Kimberly A. Moore

NOTE: ANY INDIVIDUAL WHO KNOWINGLY AND WILFULLY FALSIFIES OR FAILS TO FILE THIS REPORT MAY BE SUBJECT TO CIVIL AND CRIMINAL SANCTIONS (5 U.S.C. 2019). § 104)

Committee on Financial Disclosure Administrative Office of the United States Courts Suite 2-301 One Columbus Circle, N.E. Washington, D.C. 20544