Executive Branch Personnel PUBLIC FINANCIAL DISCLOSURE REPORT

Form Approved: OMB No. 3209-0001

ILS Office of Government Ethics

Date of Associations Condidacy Election	Reporting Status	T	Calendar Year		T T		Termination Date (If Appli -	Fee for Late Filing
Date of Appointment, Candidacy, Election or Nomination (Month, Day, Year)	(Check	Incumbent	Covered by Report	Nev	w Entrant, Nominee,	Termination	Termination Date (If Appli-cable) (Month, Day, Year)	Any individual who is required to
	appropriate boxes)			or C	Candidate	Filer		file this report and does so more than
01/20/2009		<u> </u>						30 days after the date the report is
	Last Name			Firs	st Name and Middle I	<u>Initial</u>		required to be filed, or, if an extension is granted, more than 30 days after the
Reporting Individual's Name	McDonough			De	enis R			last day of the filing extension period
	Title of Position			Der	partment or Agency (If Applicable \		shall be subject to a \$200 fee.
Position for Which Filing		ant to the Presid	lent	NS	SC			
			<u> </u>					Reporting Periods
	Address (Number	Street. City. State.	and ZIP Code			Telephone No. (Inc		the preceding calendar year except
Location of Present Office (or forwarding address)	11.00	<i>▶</i>	Lucano	A va	1	024561	971/	Part II of Schedule C and Part I of
(or forwarding address)	1000	1 cans	n/van/a ?	Tre	4	00/30/	<u>' / </u>	Schedule D where you must also
Position(s) Held with the Federal	Title of Position(s	s) and Date(s) Held/						include the filing year up to the date
Government During the Preceding								you file. Part II of Schedule D is not applicable.
12 Months (If Not Same as Above)								аррисавіе.
			-					Termination Filers: The reporting
Presidential Nominees Subject to	Name of Congres	sional Committee C	onsidering Nomination	Do	You Intend to Create	e a Qualified Diversit	ned Trust?	period begins at the end of the period
Senate Confirmation	lna				Yes	XX No		covered by your previous filing and ends
					1 63			at the date of termination. Part II
Certification	Signature of Repo	orting Individual				Date (Month, Day,	Year)	of Schedule D is not applicable.
I CERTIFY that the statements I have	Signature of Repr	orung maryaran				/		Nominees, New Entrants and
made on this form and all attached	1					2120/5	C :	Candidates for President and Vice President:
schedules are true, complete and correct to the best of my knowledge.	17 11	1 a x				7//0/0)	President:
to the best of my late weeks.		H Parriance (1	<u>'</u>	Schedule A—The reporting period for income (BLOCK C) is the preceding
	Signature of Othe	Reviewer			· · · · · · · · · · · · · · · · · · ·	Date (Month. Dav.	Year)	calendar year and the current calendar
Other Review		, ,	r / /			7/7,	/	year up to the date of filing. Value
(If desired by	1//1	1,100	14/20	IW	11/	3/3//	09	assets as of any date you choose that is
agency)	1 1/0/	WWW	1 / 1 0				0 /	within 31 days of the date of filing.
Agency Ethics Official's Opinion	Signature of Desi	ignated Agency Ethic	es Offi¢ial/Reviewing C	Official		Date (Month. Dav.	Year \	Schedule R-Not applicable
On the basis of information contained			^			. ,		Schedule C. Part I (Liabilities)-
in this report, I conclude that the filer is in compliance with applicable laws and	11/11	$-\Lambda$ G	 			3/31/09		The reporting period is the preceding
regulations (subject to any comments	101-		V			1 3/3/109		calendar year and the current calendar
in the box below).	Signature	·				Date (Month, Day	Vagu	year up to any date you choose that is within 31 days of the date of filing.
Office of Government Ethics	Signature	-				TAILE L MIDHIN TONY	Tear (within 31 days of the date of filing.
Use Only								Schadule C Part II (Agreements or
Comments of Reviewing Officials (If addit	ional space is recu	ired use the reverse	side of this sheet)					Arrangements)— Show any agreements or arrangements as of the date of
comments of Reviewing Officials in udding	TOTAL SPACE IS TELL	ireu. use me reverse						filing.
			(Check b	oox if filing	g extension granted &	k indicate number of	(days)	
								Schedule D—The reporting period is the preceding two calendar years and
								the current calendar year up to the
								date of filing.
								Agency Use Only
1								
								OGE Use Only
				((Check box if comme	ents are continued or	n the reverse side	

		ividual's Name		_	_	_	_	_	_	_		_	_	_	_	_	_		_	_	_	_		_		_	_	_	_	_	_		Page Number	
,	,			SCHEDULE A																														
L																																		
┞																																		
ł		Assets and Income	- 1	Valuation of Assets Income: type and amount. If "None (or less than \$201)" is checked, no																														
1			- [at close of other entry is needed in Block C for that item.																														
		Dr COV.	ſ	reporting period BLOCK B BLOCK C																														
_		BLOCK A	50000	1	80000		20000	BLO	CK B	-		_		_	88888		-	-	70		_		_	_	_									
		ir spouse, and dependent children, asset held for investment or the																	Ty	pe	200002	-	30000S	-	******	-	Am	our	ii	9 —	100000	<u>a</u>		
pro	duction of	of income which had a fair market																												10000			1	
(val	hue exceed	ting \$1.000 at the close of the report which generated more than \$200	rt-																														Other	Date
in i	income d	uring the reporting period, together	=										9		Fond		▒																Income	(Mo., Day,
	th such in		3								Œ	§.	ā .		SI 81						*	\$201)									2		(Specify	Yr.)
FA	r vourself	also report the source and actual	8 =			2	8	8	ē.	*		8	\$		nen				£			1 \$2						0			量		Type & Actual	Only if
Jam	ount of e	arned income exceeding \$200 (other	er 🔏	8	夏	ě	9	90,0	E	8	ď.	25	Y	8	7	1St	18		=			hai				2	8	8	8	į		∦ ଞ)	Honoraria
		te U.S. Government). For your spo curce but not the amount of earned	use. Wa	\$1,001 - \$15,000	S15,001 - \$50,000	\$50,001 - \$100,000	\$100,001 - \$250,000	\$250,001 - \$500,000	9500,014 - S1,040,008	Over \$1,000.000 *	\$1,000,001 - S 5,000,000	55,000,001 - \$25,000,000	\$25,000,001 - \$50,000,000	Over \$50,000,000	Excepted Investm	Excepted Trust	Qualified Frust		Rent and Royalties		Capital Gams	None (or less than	8	\$1,001 - \$2,500	\$2,501 - \$5,000	S5,001 - S15,000	S15,001 - \$50,000	550,001 - 5100,000	S100,001 - \$1,000,000	Over \$1,000,000*	\$1,000,001 - \$5,000,000	Over \$5,000,000		}
		tore than \$1,000 (except report the	12	15		-		Ë	=	0,1	ä	8	Ĕ.	50,	7	Pa	þ	pu	72	+		1 2	2	23	Š	SI	9	\$	***	8	. 🚆	3	}	1
		nt of any honoraria over \$200 of	ě	Į	8	8	5	0,0	9	S La	Î	8	8	S 13	d	epi		ide	*	eres) a		10		=	Ŧ	190	E	1.5		3	}	
you	ur spouse).	ž	S	8	SS	SE	\$25	8.5	ò	-	SS,	\$35	ó	Š	Exc	ā	Dividends	Ze.	Interest	E S	Non	\$261 - \$1,000	0.13	4	55,0	4	520	흪	Š		Š		
ł	None																					~		,		0,						Ĭ	1	
L				_	-	_		_		_		-					<u> </u>	_		_		.		-		-		_		<u> </u>		<u> </u>		
} _E ,		Central Airlines Common	· — #	-	-	-X-							. 4					<u>x</u>						-×	-				1		-	- -	Law Permerahap Income \$130,000	
Ex	xamples	Doe Jones & Smith, Hometown, State Kempstone Equity Fund		-	- -*-		+ .						• -					-			-	1							H		-		Law Partnership moone \$130,000	
		IRA: Heartland 500 Index Fund	· — 	} -	-		t 🔭		-	-	-		•										•••		-	- x					+		+- -	
1		Ind. Heartaine 500 many Cond		T		1						\neg								_						~		-		-		1-		
1	Congre	essional Federal Credit Union			×															X		X												l
							ğ																					_				_		
2	1																***													200				
	Center	For American Progress																															\$28,008.12	
_				_		_		_				_		Н		_		<u> </u>		_		-		\Box		Щ		<u> </u>		<u> </u>	-	_	-	
3	2	Cas America																															\$84,175.00	
1	Obama	For America																															\$84,175.00	1
H	+					_						$\overline{}$		-		-				<u> </u>		-		\neg		_		 -		-		<u> </u>		
1	Obama	Biden Transition												1																			\$14,615.43	
5	1			4																							5							
1	Democ	ratic National Committee																															\$24,916.58	İ
										_					8							_				ليا		_		8		_ _		
6						0000																												
	Vangu	ard European Stock Index		X											Х								Х											(
_	T	egory applies only if the asset/incor		3.	hot	16.	777	-	20112		dana	nda	a dia	ilde	27)	IF the	0.000	et/in		- in		pr th	21.0	the	File:	0.	Aint	y he	id b	y the	file	- 1/i+l	h the spanse or dense	dent children
- 1		egory applies only if the asset/incorn her higher categories of value, as a			រាមរ 0	ı ine	1116	ı s sp	ouse	J. Of	uçpe	uuci	at Cill	mar	C11.	11 UM	CMBE	CV []	CON	ze 18	CILII	CI 111	ai Ol	uic	LUCI	oi j	Jull	y ne	A D	y iiic	1680	. w jti	ii iiie apouse oi uepei	ident emidrelly
ma	ark ine ot	net ingliet categories of value, as a	hbiobings	•										_										_			_			_				

	porting Individual's Name	_	_		_	_	_	_			_			_		_	_				_	_				_		_							
I CC	porting indiviousi's retine										S	CF	E	DI	IJL	E	A	201	ıtir	u	ed											IP:	uge Number		
L		(Use only if needed)																																	
	Assets and Income	Valuation of Assets at close of other entry is needed in Block C for that item.																																	
1	BLOCK A	reporting period BLOCK B BLOCK C																																	
厂																	-	Ту	pė			_					оил	ıt		_	_	_			
		None (or less than \$1,001)	51,001 - 515,000	\$15,001 - \$50,000	550,001 - \$100,000	\$100,001 - \$250,000	5250,001 - 5500,000	SS00,001 - \$1,000,000	Over S1,000,000 *	\$1,000,001 - \$ 5,000,000	55,000,001 - 525,000,000	040,000,032 - 100,000,252	Over \$50,000,000	Excepted investment bund	Excepted Trust	Onalified Trust	Dividends	Rent and Royalties	Interest	Capital Gains	None (or less than \$201)	S281 - S1,600	\$1,001 - \$2,500	\$2.501 - \$5.000	55,001 - 515,000	\$15,001 - \$50,000	\$50,001 - \$100,000	\$100,001 - \$1,000,000	Over \$1,000,000*	S1,000,0001 - \$5,000,000	Over \$5,000,000	VEL 35,000,000	Other Income (Specify Type & Actual Amount)	(Mo	Date D. Dav. Yr.) only if moraria
	None		S	Sen.	S	×	S	5	٥	v	5		٥		3	٥	Q	¥	ī	Ç	Z	čS.	SI	S	35	S	33	S	٥	S	ć	3			
1	Vanguard Total Intl Stock Index		x											x							x											†			
2	Vanguard Emerging Mkts Stk Index		x											Š x								×													
3	Vanguard Mid Cap Index Fd	2	×											×							х														
4	Vanguard Small Cap Growth Index		x											×							x							ė.							
5	John Hancock Retirement Account cash value			×																	×														
δ	Accenture 401(k): Fidelity Freedeom 2030		x																		×														
7	Fidelity US Equity Index Pool Fd Fidelity Contra Fund		x	Х																	×														
8																																			
9																																			
	This category applies only if the asset/income is			that o) LB	e file	er's s	pous	e o.r	den	ende	ent c	hild	ren.	161	re z	ssel/	inco	me	is ci	ther	that	of t	he fi	er o	ir jo	ntly	held	by I	he f	iler v	with	n the spouse or de	pende	nt childr

SF 278 (Rev. 03/2000)	
5 C E P Part 2634	

Do not Complete Schedule B if you are a new entrant, nominee, Vice Presidential or Presidential Candidate

	S. Office of Government Ethics																		
Re	eporting Individual's Name		SCHEDULE	D										Page I	Numbe	r			
L			SCHEDULE	D															
P	Part I: Transactions							None	e		l								
	eport any purchase, sale, or exchang		report a transaction involving property used solely as your	1	ansac		T	T			Ar	nount o	f Tran	saction	(x)				
	dependent children during the report operty, stocks, bonds, commodity fi		personal residence, or a transaction solely between you, your spouse, or dependent child. Check the "Certificate of	-	Гуре (<u>x)</u> —	Date (Mo.						r	1					
se	curities when the amount of the trar 1,000. Include transactions that resul	nsaction exceeded	divestiture" block to indicate sales made pursuant to a certificate of divestiture from OGE.	Purchase	1	Exchange		000	\$15,001 -	- 100	,000	.000	.000,000	Over \$1,000,000*	\$1,000,001 -	\$5,000,001 -	\$25,000,001 \$50,000,000	000,000	Certificate of divestiture
۲		Identifi	cation of Assets	P _m	Sale	Exc		\$1,001	\$15,	\$50,	\$100	\$250	\$500	0ver \$1,0	\$1,0	\$5,0	\$25,0	Over \$50,0	Certi
L	Example: Central Airlines Common			х			2/1/99			х									
1				-													!	, /	
2	?																		
3	3			+-	-	-		+-		_			-	-		-			<u> </u>
4				+		-			 					ļ		 	├ ─-		
"	' }						1		{	1	1		1	1			!	, !	1
5	5						1	1						_		†			
L					_						<u> </u>								
			that of the filer's spouse or dependent children. If the underly	_		ther h	neld												
_			endent children, use the other higher categories of value, as a	ргорга	te.														
	Part II: Gifts, Reimbu		-												·				
	or you, your spouse and depende on, and the value of: (1) gifts (su						rnment; gi relatives;										et;		
fo	ood, or entertainment) received f	rom one source totalin	g more than \$260; and	inde	pend	ent o	f their rela	tionsh	ip to v	ou; o	r prov	/ided	as per	sonal	hosp	itality			
(2	 travel-related cash reimbursen ian \$260. For conflicts analysis, 	nents received from one	e source totaling more				sidence. Al												
	s personal friend, agency approv						m one sou isions.	rce, ex	ciuae	nems	woru	1 210	4 or i	ess. s	see in	struct	ions		
	uthority, etc. For travel-related g				,,,,,	0/10/0	2010110.									1	None		1
Чs	ates and the nature of expenses	nrovided Exclude an	vthing given to von hv																
Г	Source (Name and					scripti												Value)
ı	Examples: Nat'l Assn. of Rock Colle Frank Jones, San Francisco		Airline ticket, hotel room & meals incident to national conference of Leather briefcase (personal friend)	5/15/99 (p	erson	al activ	vity unrelated	to duty									 	\$500 \$300	
1			bearing protests (personal menu)														┼─		
L																			
2	2																		
3	3																		
4	1																		
5	5																		
L																			

Prior Editions Cannot Be Used.

SF 278 (Rev. 03/2000) 5 C.F.R Part 2634 U.S. Office of Government Ethics Reporting Individual's Name Page Number **SCHEDULE C** Part I: Liabilities None x Report liabilities over \$10,000 owed to any one creditor at personal residence unless it is rented out; loans secured Category of Amount or Value (x) by automobiles, household furniture or appliances; and anv time during the reporting period by you, your spouse, or dependent children. Check the highest amount owed liabilities owed to certain relatives listed in instructions. Over \$1,000,000* \$50,001 - \$50,000 - \$50,000 - \$100,000 - \$100,000 - \$250,000 - \$250,000 - \$250,000 - \$250,000 - \$250,000 - \$1,000,000 - \$1 See instructions for revolving charge accounts. during the reporting period. Exclude a mortgage on your Date Interest Term if \$10,001 Incurred Rate applicable Creditors (Name and Address) Type of Liability First District Bank, Washington, DC Mortgage on rental property, Delaware 1991 25 yrs. Examples: John Jones, 123 J St., Washington, DC 1999 10 % Promissory note on demand х * This category applies only if the liability is solely that of the filer's spouse or dependent children. If the liability is that of the filer or a joint liability of the filer with the spouse or dependent children, mark the other higher categories, as appropriate. Part II: Agreements or Arrangements Report your agreements or arrangements for: continuing participation in an of absence; and (4) future employment. See instructions regarding the reporting employee benefit plan (e.g. 401k, deferred compensation; (2) continuation of negotiations for any of these arrangements or benefits payment by a former employer (including severance payments); (3) leaves None Status and Terms of any Agreement or Arrangement Parties Date Pursuant to partnership agreement, will receive lump sum payment of capital account & partnership share Doe Jones & Smith, Hometown, State 7/85 Example: calculated on service performed through 1/00. John Hancock 4/06 John Hancock Retirement Account 9/94 Accenture 401(k) Accenture

Reporting Individual's Name	SCHEDULE D		Page Number	
Part I: Positions Held Outside U.S. Government Report any positions held during the applicable reporting period, whether compensated or not. Positions include but are not limited to those of an officer, director, trustee, general partner, proprietor, representative, employee, or	non-profit organization or educations	partnership, or other business enterprise or an all institution. Exclude positions with religious and those solely of an honorary nature.		
Organization (Name and Address)	Type of Organization	Position Held	From (Mo., Yr.)	To (Mo., Yr.)
Examples: Nat'l Assn. of Rock Collectors, NY, NY Doe Jones & Smith, Hometown, State	Non-profit education Law firm	President Partner	- <u>6/92</u>	Present1/00
Obama Biden Transition	Transition	Senior Foreign Policy Advisor	11/08	1/09
Center For American Progress	Poicy	Senior Fellow	11/05	6/08
3				
4				
5				
6				
Part II: Compensation In Excess Of \$5,000 Paid by One So Report sources of more than \$5,000 compensation received by you or your business affiliation for services provided directly by you during any one year of the reporting period. This includes the names of clients and customers of any	corporation, firm, partnership, or oth organization when you directly provi	er business enterprise, or any other non-profided the services generating a fee or payment report the U.S. Government as a source.	if you are an Termination Vice Presid	ential itia <u>l Ca</u> ndidate
Source (Name and Address)		Brief Description of Duties		
Examples: Doe Jones & Smith, Hometown, State Metro University (client of Doe Jones & Smith), Moneytown, State	Legal services in connection with universely	ersity construction		
Obama Biden Transition	Senior Foreign Policy advisor			
Obama For America	Senior Foreign Policy Advisor			
Democratic National Committee	Senior Foreign Policy Advisor			
Center for American Progress	Senior Fellow			
5				
6				
Delay Editions Course De Hard				

Prior Editions Cannot Be Used.

Fidelity Contrafund 12-31-2012

FCNTX

FCNKX FCNKY hold by Jordan Freshoot just

FCNTX and/or FCNKX held by **Leader v. Facebook** judges &

- Obama administration officials:
- 1. John G. Roberts, Jr., Supreme Court
- 2. Kimberly A. Moore, Federal Circuit
- 3. Evan J. Wallach, Federal Circuit
- 4. **Howard K. Koh**, Health & Human Services
- 5. **Eric H. Holder**, Attorney General
- 6. **John J. Sullivan**, Federal Election Commission
- 7. **Carmel M. Martin**, Education
- 8. **Ivan K. Fong**, Homeland Security
- 9. **Alison J. Nathan**. White House
- 10. **Denis R. McDonough**, White House

Other Fidelity "dark pool" funds held by judges and Obama cabinet:

- 1> Leonard P. Stark, Dist. Crt. Del.
- 2. **Stephen G. Breyer**, Sup. Crt.
- 3. **Clarence Thomas**, Sup. Crt.
- 4> Rebecca M. Blank, Com. Sec., USPTO
- 5> Cameron F. Kerry, Com. GC, USPTO
- 6. **Timothy Geitner**, Treas. Sec.
- 7. Steven Chu, Energ. Sec.
- 8. **David S. Kris**, Just.
- 9. **Donald M. Remy**, Army

101 Obama Cabinet Members & **11 Federal**

hold one or more Fidelity Funds. 30-Fidelity Funds invested (via Fid. Central Fund) in Facebook pre-IPO dark pools.

Summary of Facebook conflicts of interests.

Code of Conduct for United States Judges:

Yellow Highlight = Notorious Facebook collaborator

"Avoid even the appearance of impropriety."

No.	Conflict	Notorious Facebook collaborators in whom Fidelity Contrafund also holds shares and other rights	Shares	Value (000s)
1	Leader* patent theft	Accenture PLC Class A a	12,015,464	\$799,028
2	Leader patent theft	athenahealth, Inc. (a) ^b	1,371,392	100,729
3	Leader patent theft	Boston Scientific Corp. (a) ^c	956,300	5,480
4	FB Dark Pools	Charles Schwab ^d	997,500	14,324
5	Accel Partners	Dropbox, Inc. Series A (h) ^e	1,260,898	11,410
6	Accel Partners	Dropbox, Inc. (h) ^e	5,464,028	49,445
7	Microsoft	Expedia, Inc. (Microsoft) ^f	644,487	39,604
8	Patent Infringer	Facebook, Inc. Class A ^g	24,588,325	654,787
9	FB Dark Pools	Fidelity Cash Central Fund, 0.18% (b) h	1,072,093,617	1,072,094
10	FB Dark Pools	Fidelity National Information Services, Inc. h	4,527,299	157,595
11	FB Dark Pools	Fidelity Securities Lending Cash Central Fund, 0.18% (b)(c) h	218,692,235	218,692
12	FB Dark Pools	Goldman Sachs Group, Inc. i	347,800	44,365
13	Leader patent theft	IBM Corp. ^j	915,236	175,313
14	FB Dark Pools	JPMorgan Chase & Co. k	4,560,232	200,513
15	Leader patent theft	LinkedIn Corp. (a) 1	2,244,889	257,758
16	FB Dark Pools	Morgan Stanley ^m	2,406,700	46,016
17	FB Dark Pools	State Street Corp. n	2,594,400	121,963
18	FB Dark Pools	T. Rowe Price Group, Inc. °	275,000	17,911
19	Leader patent theft	Tesla Motors, Inc. (a) ^p	1,968,741	66,681
20	Accel Partners	Wal-Mart Stores, Inc. ^q	13,839,600	944,276
21	FB Dark Pools	Workday, Inc. ^r	1,037,800	56,560
22	FB Dark Pools	Workday, Inc. (h) r	1,223,783	60,027
		TOTAL		\$5,103,105

^{*} Leader Technologies, Inc., Columbus, Ohio, U.S. Patent No. 7,139,761.

Fidelity Contrafund 12-31-2012 **FCNTX** Fidelity Contrafund K 12-31-2012 **FCNKX**

FCNTX and/or FCNKX held by Leader v. Facebook judges &

Obama administration officials:

- John G. Roberts, Jr., Supreme Court
- Kimberly A. Moore, Federal Circuit
- Evan J. Wallach, Federal Circuit
- **Howard K. Koh**, Health & Human Services
- **Eric H. Holder**, Attorney General
- John J. Sullivan, Federal Election Commission
- **Carmel M. Martin**, Education
- Ivan K. Fong, Homeland Security
- **Alison J. Nathan**. White House
- 10. **Denis R. McDonough**, White House

Other Fidelity "dark pool" funds held by judges and Obama cabinet:

- 1> Leonard P. Stark, Dist. Crt. Del.
- **Stephen G. Breyer**, Sup. Crt.
- **Clarence Thomas**, Sup. Crt. 3.
- 4> Rebecca M. Blank, Com. Sec., USPTO
- 5> Cameron F. Kerry, Com. GC, USPTO
- **Timothy Geitner**. Treas. Sec.
- **Steven Chu**, Energ. Sec. 7.
- **David S. Kris**, Just. 8.
- **Donald M. Remy**, Army

101 Obama Cabinet Members & **11 Federal Judges** involved with *Leader v. Facebook* hold one or more Fidelity Funds. 30+

Fidelity Funds invested (via Fid. Central Fund) in Facebook pre-IPO dark pools.

Common Stocks - 98.7%

CONSUMER DISCRETIONARY - 20.0% Automobiles - 0.2% S. 23.88 Hyundai Motor Co. 397,072 S. 82.388 Tesla Motors, Inc. (a) 1.968,741 66.681 149.069 Internet & Catalog Retail - 2.8% Amazon.com, Inc. (a) 5.901,237 1.482.037 Expedia, Inc. 644.487 39.004 Expedia, Inc. 644.487 69.848 Market, Inc. 644.487 69.848 Market, Inc. 69.848 Market, Inc. 661.530 944.276 Mole Foods Market, Inc. 661.530 944.276 Mole Foods Market, Inc. 661.530 944.276 Mole Foods Market, Inc. 661.530 69.401 661.530 69.401 661.530 69.401 661.530 69.401 661.530 69.401 661.530 69.401 661.530 69.401 661.530 69.401 661.530 69.401 661.530 69.401 661.530 69.401 661.530 69.401 661.530 69.401 661.530 69.401 661.530 69.401 661.530 69.401 661.530 69.401 69.501		Shares	Value (000s)
Hyundai Motor Co. 397,072 \$82,88 Tesla Motors, Inc. (a) 1,968,741 66,681 Iternet & Catalog Retail - 2.8% Hamzon.com, Inc. (a) 5,901,237 1,482,037 Expedia, Inc. 644,487 39,604 Liberry Media Corp.: 10,048,000 485,821 Iteractive Series A (a) 2,547,100 \$0,127 CVS Caremark Corp. 10,048,000 485,821 Fresh Market, Inc. (a) 13,839,600 944,276 Wall-Mart Stores, Inc. 661,33 9,044 Whole Foods Market, Inc. 661,33 9,044 Wall-Mart Stores, Inc. 661,33 9,044 Baxter International, Inc. 2,948,000 196,514 Baxter International, Inc. 2,948,000 196,514 Boston Scientific Corp. (a) 95,530 5,809 CareFusion Corp. (a) 95,530 5,809 Carefusion Corp. (a) 997,501 \$14,324 Goldman Sachs Group, Inc. 997,501 \$14,324 Goldman Sachs Group, Inc. 2,903,501 4,902,702 1,911 </td <td>CONSUMER DISCRETIONARY - 20.0%</td> <td></td> <td></td>	CONSUMER DISCRETIONARY - 20.0%		
Tesla Motors, Inc. (a)	Automobiles - 0 2%		
Internet & Catalog Retail - 2.8% Amazon.com, Inc. (a) 5.901,237 1.482,037 1.482,	Hyundai Motor Co.	397,072	\$ 82,388
Part	Tesla Motors, Inc. (a)	1,968,741	<u>66,681</u>
Amazon.com, Inc. (a) 5,901,237 1,482,037 Expedia, Inc. 644,487 39,604 Liberry Media Corp: Interactive Scries A (a) 2,547,100 50,127 CVS Caremark Corp. 10,048,000 485,821 Fresh Market, Inc. (a) 1,452,437 69,848 Wal-Mart Stores, Inc. 13,839,600 944,276 Whole Foods Market, Inc. 661,350 60,401 Health Care Equipment & Supplies - 1.0% Baster International, Inc. 2,948,000 196,514 Boston Scientific Corp. (a) 556,300 5,480 CareFusion Corp. (a) 556,300 5,480 CareFusion Corp. (a) 50,300 17,74 FINANCIAL'S - continued Capital Markets - continued Chaptes Schwab Corp. 997,500 \$14,324 Goldman Sachs Group, Inc. 347,800 44,365 Morgan Stanley 2,594,400 12,196 State Street Corp. 2,594,400 12,196 T. Rowe Price Group, Inc. 4,962,702 196,324 Diversified Financial Servi	I		149,069
Expedia, Inc. 644,487 39,604 Liberty Media Corp.: Total Corp. 50,127 CVS Caremark Corp. 10,048,000 485,821 Fresh Market, Inc. (a) 1,452,437 69,848 Wal-Mart Stores, Inc. 13,839,600 944,276 Whole Foods Market, Inc. 661,350 60,401 Health Care Equipment & Supplies - 1.0% Baxter International, Inc. 2,948,000 196,514 Boston Scientific Corp. (a) 56,300 5,480 CareFusion Corp. (a) 56,300 5,480 CareFusion Corp. (a) 621,900 17,774 FINANCIALS - continued Charles Schwab Corp. 997,500 \$14,324 Goldman Sachs Group, Inc. 347,800 44,365 Morgan Stanley 2,946,700 46,016 Stac Street Corp. 2,594,400 121,963 T. Rowe Price Group, Inc. 4,962,702 196,324 JPMorgan Chase & Co. 4,560,323 200,513 Kotak Mahindra Bank Ltd. 1,183,309 14,141 410,078		5 001 227	1 402 027
Liberty Media Corp.: Interactive Series A (a) 2,547,100 50,127 CVS Caremark Corp. 10,048,000 485,821 Fresh Market, Inc. (a) 1,452,437 69,848 Wal-Mart Stores, Inc. 13,839,600 944,276 Whole Foods Market, Inc. 661,350 60,401 Health Care Equipment & Supplies - 1.0% Baxter International, Inc. 2,948,000 196,514 Boston Scientific Corp. (a) 956,300 5,480 CareFusion Corp. (a) 621,900 17,774 FINANCIALS - continued 975,000 17,774 Charles Schwab Corp. 997,500 \$14,324 Goldman Sachs Group, Inc. 347,800 44,365 Morgan Stanley 2,406,700 46,016 State Street Corp. 2,594,400 121,963 T. Rowe Price Group, Inc. 25,944,00 121,963 T. Rowe Price Group, Inc. 4,962,702 196,324 Diversified Financial Services - 0.5% 196,224 200,513 Kotak Mahindra Bank Ltd. 1,183,309 14,141 1,141			, . ,
CVS Caremark Corp. 10,048,000 485,821 Fresh Market, Inc. (a) 1,452,437 69,848 490,444 496,2702 496,2702 490,270 410,048 41	•	644,487	39,604
CVS Caremark Corp. 10,048,000 485.821 Fresh Market, Inc. (a) 1,452,437 69,848 Wal-Mart Stores, Inc. 13,839,600 944.276 Whole Foods Market, Inc. 661,350 60,401 Health Care Equipment & Supplies - 1.0% Baxter International, Inc. 2,948,000 196,514 Boston Scientific Corp. (a) 956,300 5,480 CareFusion Corp. (a) 621,900 17,774 FINANCIALS - continued Capital Markets - continued Charles Schwab Corp. 997,500 \$ 14,324 Goldman Sachs Group, Inc. 347,800 44,365 Morgan Stanley 2,946,700 46,016 State Street Corp. 2,594,400 121,963 T. Rowe Price Group, Inc. 275,000 17,911 Cal.849 Diversified Financial Services - 0.5% Citigroup, Inc. 4,962,702 196,324 JPMorgan Chase & Co. 4,560,232 200,513 Kotak Mahindra Bank Ltd. 1,183,309 14,141 <t< td=""><td>•</td><td>2.547.100</td><td>50.127</td></t<>	•	2.547.100	50.127
Fresh Market, Inc. (a) 1,452,437 69,848 Wal-Mart Stores, Inc. 13,839,600 944,276 Whole Foods Market, Inc. 661,350 60,401 Health Care Equipment & Supplies - 1.0% Baxter International, Inc. 2,948,000 196,514 Boston Scientific Corp. (a) 556,300 5,480 Carelsuion Corp. (a) 621,900 17,774 FINANCIALS - continued Charles Schwab Corp. 997,500 \$14,324 Goldman Sachs Group, Inc. 347,800 44,365 Morgan Stanley 2,406,700 46,016 State Street Corp. 2,594,400 121,963 T. Rowe Price Group, Inc. 2,594,400 121,963 Diversified Financial Services - 0.5% Citigroup, Inc. 4,962,702 196,324 JPMorgan Chase & Co. 4,560,232 200,513 Kotak Mahindra Bank Ltd. 1,183,309 14,141 Health Care Technology - 0.7% 410,078 Stheath Care Technology - 0.7% 10,0729	Interactive Series A (a)	2,547,100	50,127
Fresh Market, Inc. (a) 1,452,437 69,848 Wal-Mart Stores, Inc. 13,839,600 944,276 Whole Foods Market, Inc. 661,350 60,401 Health Care Equipment & Supplies - 1.0% Baxter International, Inc. 2,948,000 196,514 Boston Scientific Corp. (a) 556,300 5,480 Carelsuion Corp. (a) 621,900 17,774 FINANCIALS - continued Charles Schwab Corp. 997,500 \$14,324 Goldman Sachs Group, Inc. 347,800 44,365 Morgan Stanley 2,406,700 46,016 State Street Corp. 2,594,400 121,963 T. Rowe Price Group, Inc. 2,594,400 121,963 Diversified Financial Services - 0.5% Citigroup, Inc. 4,962,702 196,324 JPMorgan Chase & Co. 4,560,232 200,513 Kotak Mahindra Bank Ltd. 1,183,309 14,141 Health Care Technology - 0.7% 410,078 Stheath Care Technology - 0.7% 10,0729	CVS Caremark Corp.	10,048,000	485,821
Whole Foods Market, Inc. 661,350 60,401 Health Care Equipment & Supplies - 1.0% Baxter International, Inc. 2,948,000 196,514 Boston Scientific Corp. (a) 956,300 5,480 CareFusion Corp. (a) 621,900 17,774 FINANCIALS - continued Capital Markets - continued Charles Schwab Corp. 997,500 \$14,324 Goldman Sachs Group, Inc. 347,800 44,365 Morgan Stanley 2,406,700 46,016 State Street Corp. 2,594,400 121,963 T. Rowe Price Group, Inc. 275,000 17,911 Diversified Financial Services - 0.5% Citigroup, Inc. 4,962,702 196,324 JPMorgan Chase & Co. 4,560,232 200,513 Kotak Mahindra Bank Ltd. 1,183,309 14,141 40,078 40,078 40,078 Health Care Technology - 0,7% 34,079 10,0729	Fresh Market, Inc. (a)	1,452,437	69,848
Health Care Equipment & Supplies - 1.0%	Wal-Mart Stores, Inc.	13,839,600	944,276
Baxter International, Inc. 2,948,000 196,514 Boston Scientific Corp. (a) 956,300 5,480 CareFusion Corp. (a) 621,900 17,774 FINANCIALS - continued Capital Markets - continued Charles Schwab Corp. 997,500 \$14,324 Goldman Sachs Group, Inc. 347,800 44,365 Morgan Stanley 2,406,700 46,016 State Street Corp. 2,594,400 121,963 T. Rowe Price Group, Inc. 275,000 17,911 Diversified Financial Services - 0.5% Citigroup, Inc. 4,962,702 196,324 JPMorgan Chase & Co. 4,560,232 200,513 Kotak Mahindra Bank Ltd. 1,183,309 14,141 4-10,798 440,078 Health Care Technology - 0.7% 1,371,392 100,729	Whole Foods Market, Inc.	661,350	<u>60,401</u>
Baxter International, Inc. 2,948,000 196,514 Boston Scientific Corp. (a) 956,300 5,480 CareFusion Corp. (a) 621,900 17,774 FINANCIALS - continued Capital Markets - continued Charles Schwab Corp. 997,500 \$14,324 Goldman Sachs Group, Inc. 347,800 44,365 Morgan Stanley 2,406,700 46,016 State Street Corp. 2,594,400 121,963 T. Rowe Price Group, Inc. 275,000 17,911 Diversified Financial Services - 0.5% Citigroup, Inc. 4,962,702 196,324 JPMorgan Chase & Co. 4,560,232 200,513 Kotak Mahindra Bank Ltd. 1,183,309 14,141 Health Care Technology - 0.7% 400,729 400,729 Behalth Care Technology - 0.7% 1,371,392 100,729	Health Care Equipment & Supplies - 1 0%		
Boston Scientific Corp. (a) 956,300 5,480 CareFusion Corp. (a) 621,900 17,774 FINANCIALS - continued Capital Markets - continued Charles Schwab Corp. 997,500 \$ 14,324 Goldman Sachs Group, Inc. 347,800 44,365 Morgan Stanley 2,406,700 46,016 State Street Corp. 2,594,400 121,963 T. Rowe Price Group, Inc. 275,000 17,911 Diversified Financial Services - 0.5% Citigroup, Inc. 4,962,702 196,324 JPMorgan Chase & Co. 4,560,232 200,513 Kotak Mahindra Bank Ltd. 1,183,309 14,141 410,978 Health Care Technology - 0.7% athenahealth, Inc. (a) 1,371,392 100,729	• • • • •	2 948 000	196 514
CareFusion Corp. (a) 621,900 17,774 FINANCIALS - continued Capital Markets - continued Charles Schwab Corp. 997,500 \$ 14,324 Goldman Sachs Group, Inc. 347,800 44,365 Morgan Stanley 2,406,700 46,016 State Street Corp. 2,594,400 121,963 T. Rowe Price Group, Inc. 275,000 17,911 Diversified Financial Services - 0.5% Citigroup, Inc. 4,962,702 196,324 JPMorgan Chase & Co. 4,560,232 200,513 Kotak Mahindra Bank Ltd. 1,183,309 14,141 410,978 Health Care Technology - 0.7% 1,371,392 100,729	•		
FINANCIALS - continued Capital Markets - continued Popposition P	-		
Capital Markets - continued Charles Schwab Corp. 997,500 \$14,324 Goldman Sachs Group, Inc. 347,800 44,365 Morgan Stanley 2,406,700 46,016 State Street Corp. 2,594,400 121,963 T. Rowe Price Group, Inc. 275,000 17,911 261,849 Diversified Financial Services - 0.5% Citigroup, Inc. 4,962,702 196,324 JPMorgan Chase & Co. 4,560,232 200,513 Kotak Mahindra Bank Ltd. 1,183,309 14,141 410,978 Health Care Technology - 0.7% athenahealth, Inc. (a) 1,371,392 100,729	• 11		,
Charles Schwab Corp. 997,500 \$14,324 Goldman Sachs Group, Inc. 347,800 44,365 Morgan Stanley 2,406,700 46,016 State Street Corp. 2,594,400 121,963 T. Rowe Price Group, Inc. 275,000 17,911 261,849 Diversified Financial Services - 0.5% Citigroup, Inc. 4,962,702 196,324 JPMorgan Chase & Co. 4,560,232 200,513 Kotak Mahindra Bank Ltd. 1,183,309 14,141 410,978 Health Care Technology - 0.7% athenahealth, Inc. (a) 1,371,392 100,729			
Goldman Sachs Group, Inc. 347,800 44,365 Morgan Stanley 2,406,700 46,016 State Street Corp. 2,594,400 121,963 T. Rowe Price Group, Inc. 275,000 17,911 261,849 Diversified Financial Services - 0.5% Citigroup, Inc. 4,962,702 196,324 JPMorgan Chase & Co. 4,560,232 200,513 Kotak Mahindra Bank Ltd. 1,183,309 14,141 Health Care Technology - 0.7% 41,371,392 100,729		997,500	\$ 14,324
State Street Corp. 2,594,400 121,963 T. Rowe Price Group, Inc. 275,000 17,911 261,849 Diversified Financial Services - 0.5% Citigroup, Inc. 4,962,702 196,324 JPMorgan Chase & Co. 4,560,232 200,513 Kotak Mahindra Bank Ltd. 1,183,309 14,141 Health Care Technology - 0.7% 410,978 athenahealth, Inc. (a) 1,371,392 100,729		347,800	1
State Street Corp. 2,594,400 121,963 T. Rowe Price Group, Inc. 275,000 17,911 261,849 Diversified Financial Services - 0.5% Citigroup, Inc. 4,962,702 196,324 JPMorgan Chase & Co. 4,560,232 200,513 Kotak Mahindra Bank Ltd. 1,183,309 14,141 Health Care Technology - 0.7% 410,978 athenahealth, Inc. (a) 1,371,392 100,729	Morgan Stanley	2,406,700	46,016
261,849 Diversified Financial Services - 0.5% Citigroup, Inc. 4,962,702 196,324 JPMorgan Chase & Co. 4,560,232 200,513 Kotak Mahindra Bank Ltd. 1,183,309 14,141 410,978 Health Care Technology - 0.7% athenahealth, Inc. (a) 1,371,392 100,729		2,594,400	121,963
261,849 Diversified Financial Services - 0.5% Citigroup, Inc. 4,962,702 196,324 JPMorgan Chase & Co. 4,560,232 200,513 Kotak Mahindra Bank Ltd. 1,183,309 14,141 410,978 Health Care Technology - 0.7% athenahealth, Inc. (a) 1,371,392 100,729	•	275,000	<u>17,911</u>
Citigroup, Inc. 4,962,702 196,324 JPMorgan Chase & Co. 4,560,232 200,513 Kotak Mahindra Bank Ltd. 1,183,309 14,141 410,978 Health Care Technology - 0.7% athenahealth, Inc. (a) 1,371,392 100,729	•		<u>261,849</u>
JPMorgan Chase & Co. 4,560,232 200,513 Kotak Mahindra Bank Ltd. 1,183,309 14,141 410,978 Health Care Technology - 0.7% athenahealth, Inc. (a) 1,371,392 100,729	Diversified Financial Services - 0.5%		
Kotak Mahindra Bank Ltd. 1,183,309 14,141 410,978 Health Care Technology - 0.7% athenahealth, Inc. (a) 1,371,392 100,729	Citigroup, Inc.	4,962,702	196,324
Health Care Technology - 0.7% athenahealth, Inc. (a) 1,371,392 100,729	JPMorgan Chase & Co.	4,560,232	200,513
Health Care Technology - 0.7% athenahealth, Inc. (a) 1,371,392 100,729	Kotak Mahindra Bank Ltd.	1,183,309	14,141
athenahealth, Inc. (a) 1,371,392 100,729			410,978
	Health Care Technology - 0.7%		
Cerner Corp. (a) 6,251,149 <u>485,339</u>	athenahealth, Inc. (a)	1,371,392	100,729
	Cerner Corp. (a)	6,251,149	485,339

Fidelity Contrafund 12-31-2012

FCNTX Fideli

Fidelity Contrafund K $_{12-31-2012}$

FCNKX

FCNTX and/or FCNKX held by Leader v. Facebook judges & Obama administration officials:

Electronic Equipment & Components - 0.7%

Amphenol Corp. Class A (e)

- 1. John G. Roberts, Jr., Supreme Court
- 2. Kimberly A. Moore, Federal Circuit
- 3. **Evan J. Wallach**, Federal Circuit
- 4. **Howard K. Koh**, Health & Human Services
- 5. **Eric H. Holder**, Attorney General
- 6. John J. Sullivan, Federal Election Commission
- 7. **Carmel M. Martin**, Education
- 8. **Ivan K. Fong**, Homeland Security
- 9. **Alison J. Nathan**, White House
- 10. **Denis R. McDonough**, White House

Other Fidelity "dark pool" funds held by judges and Obama cabinet:

- 1> Leonard P. Stark, Dist. Crt. Del.
- 2. **Stephen G. Breyer**, Sup. Crt.
- 3. **Clarence Thomas**, Sup. Crt.
- 4> Rebecca M. Blank, Com. Sec., USPTO
- 5> Cameron F. Kerry, Com. GC, USPTO
- 6. **Timothy Geitner**, Treas. Sec.
- 7. **Steven Chu**, Energ. Sec.
- 8. **David S. Kris**, Just.

9,418,529

9. **Donald M. Remy**, Army

101 Obama Cabinet Members & **11 Federal**

609,379

Judges involved with Leader v. Facebook hold one or more Fidelity Funds. 30+ Fidelity Funds invested (via Fid. Central Fund) in Facebook pre-IPO dark pools.

* *		
Internet Software & Services - 8.3%		
Akamai Technologies, Inc. (a)	876,731	35,867
Constant Contact, Inc. (a)(d)	1,038,840	14,762
Cornerstone OnDemand, Inc. (a)	1,906,002	56,284
Dropbox, Inc. (h)	5,464,028	49,445
eBay, Inc. (a)	16,805,428	857,413
Equinix, Inc. (a)	690,600	142,402
ExactTarget, Inc.	1,732,500	34,650
Facebook, Inc. Class A	24,588,325	654,787
Google, Inc. Class A (a)	6,291,877	4,463,269
LinkedIn Corp. (a)	2,244,889	257,758
MercadoLibre, Inc. (d)	479,359	37,663
Rackspace Hosting, Inc. (a)	916,400	68,061
Web.com Group, Inc. (a)	193,103	2,858
Yahoo!, Inc. (a)	17,717,200	352,572
		<u>7,027,791</u>
IT Services - 5.7%		_
Accenture PLC Class A	12,015,464	799,028
Alliance Data Systems Corp. (a)(e)	2,731,011	395,341
Cognizant Technology Solutions Corp. Class A (a)	479,600	35,514
Fidelity National Information Services, Inc.	4,527,299	157,595
Fiserv, Inc. (a)	3,073,955	242,935
FleetCor Technologies, Inc. (a)	812,251	43,577
Gartner, Inc. Class A (a)	362,200	16,668
IBM Corp.	915,236	175,313
MasterCard, Inc. Class A	2,603,058	1,278,830
Paychex, Inc.	253,100	7,882
Syntel, Inc.	28,841	1,546
Vantiv, Inc.	132,971	2,715
Visa, Inc. Class A	10,661,179	1,616,022

4,772,966

Fidelity Contrafund 12-31-2012 **FCNTX**

FIGURE CONTRACTOR & 12-31-2012

FCNKX

FCNKX FCNKX hold by Leader & Freebook inde

FCNTX and/or FCNKX held by **Leader v. Facebook** judges &

Obama administration officials:

- 1. John G. Roberts, Jr., Supreme Court
- 2. Kimberly A. Moore, Federal Circuit
- 3. **Evan J. Wallach**, Federal Circuit
- 4. Howard K. Koh, Health & Human Services
- 5. **Eric H. Holder**, Attorney General
- 6. **John J. Sullivan**, Federal Election Commission
- 7. **Carmel M. Martin**, Education
- 8. **Ivan K. Fong**, Homeland Security
- 9. **Alison J. Nathan**. White House
- 10. **Denis R. McDonough**, White House

Other Fidelity "dark pool" funds held by judges and Obama cabinet:

- 1> Leonard P. Stark, Dist. Crt. Del.
- 2. **Stephen G. Breyer**, Sup. Crt.
- 3. **Clarence Thomas**, Sup. Crt.
- 4> Rebecca M. Blank, Com. Sec., USPTO
- 5> Cameron F. Kerry, Com. GC, USPTO
- 6. **Timothy Geitner**, Treas. Sec.
- 7. **Steven Chu**, Energ. Sec.
- 8. **David S. Kris**, Just.
- 9. **Donald M. Remy**, Army

101 Obama Cabinet Members & 11 Federal Judges involved with *Leader v. Facebook* hold one or more Fidelity Funds. 30+

X701--0

Fidelity Funds invested (via Fid. Central Fund) in Facebook pre-IPO dark pools.

Software -	3.0%
------------	------

Splunk, Inc.	1,301,088	37,758
Symantec Corp. (a)	8,309,100	156,294
Trion World Network, Inc. warrants 8/10/17 (a)(h)	124,282	0*
Ultimate Software Group, Inc. (a)	614,846	58,048
VMware, Inc. Class A (a)	1,141,600	107,470
Workday, Inc.	1,037,800	56,560
Workday, Inc. (h)	1,223,783	60,027

INFORMATION TECHNOLOGY - 0.0%

Internet Software & Services - 0.0%

_		_
Dropbox, Inc. Series A (h)	1,260,898	<u>11,410</u>

Other Affiliated Issuers

An affiliated company is a company in which the Fund has ownership of at least 5% of the voting securities. Fiscal year to date transactions with companies which are or were affiliates are as follows:

Affiliate

(Amounts in thousands)	Value, beginning of period	Purchases	Sales Proceeds	Dividend Income	Value, end of period
Alliance Data Systems Corp.	\$ 156,000	\$ 152,954	\$ -	\$ -	\$ 395,341
Allot Communications Ltd.	-	53,271	-	-	37,894
Amphenol Corp.					
Class A	506,556	70,663	159,917	4,031	609,379
athenahealth, Inc.	45,749	131,579	81,322	-	-
Avion Gold Corp.	59,448	-	3,525	-	_
B2Gold Corp.	83,805	15,738	-	-	112,214
B2Gold Corp. (144A)	17,807	-	-	-	20,937

Fidelity Contrafund 12-31-2012 **FCNTX** Fidelity Contrafund K 12-31-2012 **FCNKX** FCNTX and/or FCNKX held by Leader v. Facebook judges & Obama administration officials:

Other Fidelity "dark pool" funds held by judges and Obama cabinet:

- 1> Leonard P. Stark, Dist. Crt. Del.
- **Stephen G. Breyer**, Sup. Crt.
- **Clarence Thomas**, Sup. Crt.
- 4> Rebecca M. Blank, Com. Sec., USPTO
- 5> Cameron F. Kerry, Com. GC, USPTO
- **Timothy Geitner**. Treas. Sec.
- Steven Chu, Energ. Sec. 7.
- **David S. Kris**, Just.
- **Donald M. Remy**, Army

101 Obama Cabinet Members & **11 Federal Judges** involved with *Leader v. Facebook* hold one or more Fidelity Funds. 30+ Fidelity Funds invested (via Fid. Central Fund) in Facebook pre-IPO dark pools.

- John G. Roberts, Jr., Supreme Court
- Kimberly A. Moore, Federal Circuit
- Evan J. Wallach, Federal Circuit
- **Howard K. Koh**, Health & Human Services
- **Eric H. Holder**, Attorney General
- John J. Sullivan, Federal Election Commission
- **Carmel M. Martin**, Education
- Ivan K. Fong, Homeland Security
- Alison J. Nathan. White House
- 10. **Denis R. McDonough**, White House

Relationship to Facebook (Conflict of Interest):

No.	Entity/Person	Description of the relationship to Facebook principals				
a.	Accenture	Appointed to replace CGI Federal as contractor responsible for HealthCare.gov . This appointment appears to be out of one Facebook cartel pocket (Michelle Obama (CGI Federal) , Todd Y. Park , Robert Kocher , Ann H. Lamont) and into another cartel participant. The site continues to make intimate use of Facebook and Leader Technologies' social networking invention , including the false claims that the technology is " Open source ." "Accenture to Take Over Fixing HealthCare.gov Website" by Stephanie Armour, <i>The Wall Street Journal</i> , Jan. 12, 2014 http://online.wsj.com/news/articles/SB10001424052702303819704579316944287311118 .				
b.	athenahealth Inc.	Founded by Todd Y. Park, Barack Obama's current U.S. Chief Technology Officer, former chief technology officer at U.S. Health & Human Services, chief architect of HealthCare.gov. athenahealth [sic] makes claims that social networking technology is "open source" without justification. Robert Kocher MD, Pres. Obamacare architect and member of the National Economic Council led by Lawrence "Larry" Summers is a director of U.S. CTO Todd Y. Park's Castlight Health. Park's bother David Y.Park is chief operating officer of athenahealth. Ann H. Lamont, Meritech Management, a large Facebook investor, is also a Castlight Health director. Obama's Chief Tech Officer Todd Y. Park Mired in Conflicts of Interest - Park misled the House Oversight Committee about his knowledge and role in HealthCare.gov" by Americans For Innovation, Nov. 15, 2013 http://americans4innovation.blogspot.com/2013/11/obamas-chief-tech-				

FIGURE CONTRACTOR 12-31-2012 FCNTX Fidelity Contrafund K 12-31-2012 FCNKX FCNKX FCNKX FCNTX and/or FCNKY hold by London Frenhost judges 8

FCNTX and/or FCNKX held by **Leader v. Facebook** judges & Obama administration officials:

- 1. John G. Roberts, Jr., Supreme Court
- 2. Kimberly A. Moore, Federal Circuit
- 3. **Evan J. Wallach**, Federal Circuit
- 4. **Howard K. Koh**, Health & Human Services
- 5. **Eric H. Holder**, Attorney General
- 6. **John J. Sullivan**, Federal Election Commission
- 7. **Carmel M. Martin**, Education
- 8. **Ivan K. Fong**, Homeland Security
- 9. **Alison J. Nathan**. White House
- 10. **Denis R. McDonough**, White House

Other Fidelity "dark pool" funds held by judges and Obama cabinet:

- 1> Leonard P. Stark, Dist. Crt. Del.
- 2. **Stephen G. Breyer**, Sup. Crt.
- 3. **Clarence Thomas**, Sup. Crt.
- 4> Rebecca M. Blank, Com. Sec., USPTO
- 5> Cameron F. Kerry, Com. GC, USPTO
- 6. **Timothy Geitner**, Treas. Sec.
- 7. Steven Chu, Energ. Sec.
- 8. **David S. Kris**, Just.
- 9. **Donald M. Remy**, Army

101 Obama Cabinet Members & **11 Federal Judges** involved with *Leader v. Facebook* hold one or more Fidelity Funds. 30+ Fidelity Funds invested (via Fid. Central Fund) in Facebook pre-IPO dark pools.

	1	T
		officer-todd-y-park.html>.
c.	Boston Scientific	Site of a Leader Technologies beta testing site in the fall of 2003 for its invention, now called "social networking," where companies owned by Accel Partners LLP elicited trade secrets information just a month before Mark Zuckerberg hacked into the Harvard House sites on Oct. 28, 2003. Several months later, Facebook was on the market, supported by Facebook's largest shareholder and director, Accel Partners, James W. Breyer , Managing Partner, along with Facebook director Reid Hoffman , also CEO of LinkedIn , and along with one of Facebook's largest shareholders and director, Peter Thiel .
		See Leader Technologies, Inc. v. Facebook, Inc., 08-cv-862-JJF-LPS (D.Del. 2008) Trial Transcripts; See also Leader v. Facebook FULL DOCKET Case 08-cv-862 JJF/LPS (D.Del. 2008) http://www.scribd.com/doc/61256189/Leader-v-Facebook-FULL-DOCKET-Case-08-cv-862-JJF-LPS-D-Del-2008 >.
d.	Charles Schwab	Given the number of funds (Fidelity, T.RowePrice, Blackrock, Goldman Sachs, Morgan Stanley, JPMorgan, etc.) in which Schwab invests co-terminously with various members of the Facebook cartel, a reasonable person will assume by inference that Schwab has inside knowledge of which funds would benefit disproportionately by the Facebook IPO et al.
e.	Dropbox, Inc.	This company is funded by Facebook's former director and largest shareholder James W. Breyer, Accel Partners LLP , and Goldman Sachs , among others.
		http://www.crunchbase.com/company/dropbox
f.	Expedia	Notoriously known to be owned by Microsoft , one of Facebook's largest shareholders. Microsoft is a "Leader" in the "Leaders Circle" at the Federal Circuit Bar Association . Microsoft was formerly represented by Thomas G. Hungar of Gibson Dunn LLP during the <i>Microsoft v. i4i</i> proceedings. Hungar also represented the Federal Circuit judges and the Federal Circuit Bar Association in a 2010 conflicts of interest matter, yet failed to disclose these conflicts of interest when the <i>Leader v. Facebook</i> matter came before the Federal Circuit.

Fidelity Contrafund 12-31-2012

FCNTX

FIGURE CONTRACTOR & 12-31-2012

FCNTX and/or FCNKX held by Leader v. Facebook judges &

Obama administration officials:

- 1. John G. Roberts, Jr., Supreme Court
- 2. Kimberly A. Moore, Federal Circuit
- 3. **Evan J. Wallach**, Federal Circuit
- 4. **Howard K. Koh**, Health & Human Services
- 5. **Eric H. Holder**, Attorney General
- 6. **John J. Sullivan**, Federal Election Commission
- 7. **Carmel M. Martin**, Education
- 8. **Ivan K. Fong**, Homeland Security
- 9. **Alison J. Nathan**, White House
- 10. **Denis R. McDonough**, White House

Other Fidelity "dark pool" funds held by judges and Obama cabinet:

- 1> Leonard P. Stark, Dist. Crt. Del.
- 2. **Stephen G. Breyer**, Sup. Crt.
- 3. **Clarence Thomas**, Sup. Crt.
- 4> Rebecca M. Blank, Com. Sec., USPTO
- 5> Cameron F. Kerry, Com. GC, USPTO
- 6. **Timothy Geitner**, Treas. Sec.
- 7. **Steven Chu**, Energ. Sec.
- 8. **David S. Kris**, Just.
- 9. **Donald M. Remy**, Army

101 Obama Cabinet Members & 11 Federal Judges involved with Leader v. Facebook hold one or more Fidelity Funds. 30+ Fidelity Funds invested (via Fid. Central Fund) in Facebook pre-IPO dark pools.

Microsoft. The Federal Circuit Bar Association, "Leaders Circle" Webpage, Accessed Sep. 30, 2012 http://www.scribd.com/doc/108466240/The-Federal-Circuit-Bar-Association-Leaders-Circle-Webpage-Accessed-Sep-30-2012>.

g. Facebook

No. 7,139,761 on 11 of 11 claims. The verdict was split with a ruling of on-sale bar. However, Facebook presented no hard evidence and failed to perform any of the well-settled tests, e.g. *Pfaff Electronics* and *Group One v. Hallmark Cards*. The Federal Circuit affirmed the lower court after rejecting the lower court's arguments for on-sale bar and fabricating new evidence on argument for Facebook in the secrecy of chambers, without a hearing. Chief Justice **John G. Roberts** refused to take Leader Technologies' Petition for Writ of Certiorari.

Tellingly, the judges in this case hold this Fidelity Contrafund stock, namely Chief Justice John G. Roberts, Federal Circuit Judge **Kimberly A. Moore** and Federal Circuit Judge **Evan J. Wallach**.

It is notoriously known that during the pendency of the *Leader v. Facebook* trial, President Obama's political organization via **Obama for America** and **Organizing for America** exploited over 47 million "likes" on Facebook, an infringed technology, to raise money and influence voters in the 2008 and 2012 elections.

Petition for Writ of Certiorari *Leader Technologies, Inc., v. Facebook, Inc.* No. 12-617, Nov. 16, 2012 http://www.scribd.com/doc/113545399/Petition-for-Writ-of-Certiorari-Leader-Technologies-Inc-v-Facebook-Inc-No-12-617-U-S-Supreme-Court-Nov-16-212-clickable-citations>.

Organizing for Action: Our Founding Members. ORGANIZING for ACTION. Apr. 12, 2013. Accessed by May 25, 2013 < http://www.barackobama.com/founding-members.

Barack Obama. Facebook Fan Page. Accessed May 25, 2013 < https://www.facebook.com/barackobama/>; See also Apr. 16, 2013 capture onlinehttp://www.scribd.com/doc/144490626/Barack-Obama-Facebook-

Fidelity Contrafund 12-31-2012 **FCNTX**

Fidelity Contrafund K 12-31-2012 **FCNKX**

FCNTX and/or FCNKX held by Leader v. Facebook judges &

Obama administration officials:

- John G. Roberts, Jr., Supreme Court
- Kimberly A. Moore, Federal Circuit 2.
- 3. Evan J. Wallach, Federal Circuit
- Howard K. Koh, Health & Human Services
- **Eric H. Holder**, Attorney General
- John J. Sullivan, Federal Election Commission
- **Carmel M. Martin**, Education
- **Ivan K. Fong**, Homeland Security
- **Alison J. Nathan**. White House
- 10. **Denis R. McDonough**, White House

Other Fidelity "dark pool" funds held by judges and Obama cabinet:

- 1> Leonard P. Stark, Dist. Crt. Del.
- **Stephen G. Breyer**, Sup. Crt.
- **Clarence Thomas**, Sup. Crt. 3.
- 4> Rebecca M. Blank, Com. Sec., USPTO
- 5> Cameron F. Kerry, Com. GC, USPTO
- **Timothy Geitner**. Treas. Sec.
- 7. Steven Chu, Energ. Sec.
- **David S. Kris**, Just. 8.
- **Donald M. Remy**, Army

101 Obama Cabinet Members & 11 Federal Judges involved with *Leader v. Facebook* hold one or more Fidelity Funds. 30+ Fidelity Funds invested (via Fid. Central Fund) in Facebook pre-IPO dark pools.

Screen-Capture-Apr-16-2013-11-36am-AM-EDT>.

Barack Obama Contributors, 2012 Federal Election Cycle, Cooley Godward Kronish LLP (Facebook attorneys; adviser to Barack Obama on the judicial appointments of Leonard P. Stark and Evan J. Wallach) donors through 12/31/2012 < http://www.fec.gov/disclosurep/pnational.do >.

Fidelity h.

Fund manager **Robert C. Ketterson** is a business and investing partner with **Facebook's** largest shareholder and former chairman, **James W. Breyer**, **Accel Partners LLC**. Breyer and Ketterson served for years as director of the **National Venture Capital Association** which also included **Vangaurd's Anne Rockhold** (now CFO of Accel Partners LLP) and **Ann H. Lamont**, director of U.S. CTO **Todd Y.** Park's companies athenahealth and Castlight Health which are embroiled in current **Obamacare** and **HealthCare.gov** scandals. Lamont serves as a director of athenahealth and Castlight Health with Robert Kocher, Obamacare architect and member of the **National Economic Council** with **Lawrence "Larry" Summers**, former director of the Council where he oversaw the bailout of Facebook underwriters and large shareholders, **Goldman Sachs** and **Morgan Stanley** under the direction of JPMorgan Chase and Jamie Dimon.

i. Goldman Sachs

Facebook's underwriter and large investor, notoriously known. Goldman also received a \$13+ billion 2008 stimulus grant which was overseen by Facebook collaborator Lawrence "Larry" Summers, who had just recently received hundreds of thousands in speaking stipends from Goldman earlier that year, among other perks. Goldman is also notoriously known to be a Moscow, Russia business partner with Russian oligarchs **Alisher Usmanov** and **Yuri Milner**. Yuri Milner is a World Bank protégé of Summers and was teamed with Facebook COO **Shervi K. Sandberg.**

Briefing for Representative Jim Jordan (OH) - HOUSE OVERSIGHT COMMITTEE -American and Russian Opportunists Undermining U.S. Sovereignty and Corrupting U.S. Financial and Judicial Systems, Oct. 19, 2012 <a href="http://www.scribd.com/doc/110575673/Briefing-for-Representative-Jim-thttp://www.scribd.com/doc/110575673/Briefing-for-Representative-Jim-thttp://www.scribd.com/doc/110575673/Briefing-for-Representative-Jim-thttp://www.scribd.com/doc/110575673/Briefing-for-Representative-Jim-thttp://www.scribd.com/doc/110575673/Briefing-for-Representative-Jim-thttp://www.scribd.com/doc/110575673/Briefing-for-Representative-Jim-thttp://www.scribd.com/doc/110575673/Briefing-for-Representative-Jim-thttp://www.scribd.com/doc/110575673/Briefing-for-Representative-Jim-thttp://www.scribd.com/doc/110575673/Briefing-for-Representative-Jim-thttp://www.scribd.com/doc/110575673/Briefing-for-Representative-Jim-thttp://www.scribd.com/doc/110575673/Briefing-for-Representative-Jim-thttp://www.scribd.com/doc/110575673/Briefing-for-Representative-Jim-thttp://www.scribd.com/doc/110575673/Briefing-for-Representative-Jim-thttp://www.scribd.com/doc/110575673/Briefing-for-Representative-Jim-thttp://www.scribd.com/doc/110575673/Briefing-for-Representative-Jim-thttp://www.scribd.com/doc/110575673/Briefing-for-Representative-Jim-thttp://www.scribd.com/doc/110575673/Briefing-for-Representative-Jim-thttp://www.scribd.com/doc/110575673/Briefing-for-Representative-Jim-thttp://www.scribd.com/doc/110575673/Briefing-for-Representative-Jim-thttp://www.scribd.com/doc/110575673/Briefing-for-Representative-Jim-thttp://www.scribd.com/doc/110575673/Briefing-for-Representative-Jim-thttp://www.scribd.com/doc/110575673/Briefing-for-Representative-Jim-thttp://www.scribd.com/doc/110575673/Briefing-for-Representative-Jim-thttp://www.scribd.com/doc/110575673/Briefing-for-Representative-Jim-thttp://www.scribd.com/doc/110575673/Briefing-for-Representative-Jim-thttp://www.scribd.com/doc/110575673/Briefing-for-Representative-Jim-thttp://www.scribd.com/doc/110575673/Briefing-for-Representative-Jim-thttp://www.scribd.com/doc/110575673/Briefing-For-Representative-Jim-thttp://www.scribd.com/doc/110575673/Briefing-For-Representative-Jim-thttp://www.scribd.com/doc/110575673/ Jordan-OH-HOUSE-OVERSIGHT-COMMITTEE-American-and-Russian-

Fidelity Contrafund 12-31-2012 **FCNTX**

FCNKX

Fidelity Contrafund K 12-31-2012

FCNTX and/or FCNKX held by Leader v. Facebook judges & Obama administration officials:

- John G. Roberts, Jr., Supreme Court
- 2. Kimberly A. Moore, Federal Circuit
- 3. Evan J. Wallach, Federal Circuit
- Howard K. Koh, Health & Human Services
- **Eric H. Holder**, Attorney General
- John J. Sullivan, Federal Election Commission
- **Carmel M. Martin**, Education
- **Ivan K. Fong**, Homeland Security
- **Alison J. Nathan.** White House
- 10. **Denis R. McDonough**, White House

Other Fidelity "dark pool" funds held by judges and Obama cabinet:

- 1> Leonard P. Stark, Dist. Crt. Del.
- **Stephen G. Breyer**, Sup. Crt.
- **Clarence Thomas**, Sup. Crt. 3.
- 4> Rebecca M. Blank, Com. Sec., USPTO
- 5> Cameron F. Kerry, Com. GC, USPTO
- **Timothy Geitner**. Treas. Sec.
- 7. Steven Chu, Energ. Sec.
- **David S. Kris**, Just. 8.
- **Donald M. Remy**, Army

101 Obama Cabinet Members & 11 Federal Judges involved with *Leader v. Facebook* hold one or more Fidelity Funds. 30+ Fidelity Funds invested (via Fid. Central Fund) in Facebook pre-IPO dark pools.

Opportunists-Undermining-U-S-Sovereignty-and-Corruptin>.

IBM

IBM sold **Facebook** 750 patents during the pendency of Leader v. Facebook. The former Director of the U.S. Patent Office, **David J. Kappos**, systematically failed to disclose his bias toward Facebook's and IBM's interests regarding all matters related to Facebook's intellectual property claims; neither has **USPTO** staff. Additionally, Facebook's patent counsel in these IBM transactions is **Fenwick & West LLP** who has substantial conflicts of interest since the firm formerly represented **Leader Technologies, Inc.** in 2002-2003—the company whose social networking technology is being infringed by Facebook.

Prior to leaving his post as Director of the Patent Office, David J. Kappos ordered an unprecedented third reexamination of Leader Technologies' U.S. Patent No. 7,139,761 using arguments identical to those that Facebook lost on at trial and in two previous reexaminations. Magically, the Examiner accepted ALL of Facebook's arguments the fourth time around and is attempting to invalidate the entire patent, even claims that were not asserted at trial.

In addition, former IBMer David J. Kappos established a Patent Office Facebook page for over 10,000 employees during the pendency of the Leader v. Facebook case.

Petition for Writ of Certiorari Leader Technologies, Inc., v. Facebook, Inc. No. 12-617, Nov. 16, 2012 http://www.scribd.com/doc/113545399/Petition-for-Writ- of-Certiorari-Leader-Technologies-Inc-v-Facebook-Inc-No-12-617-U-S-Supreme-Court-Nov-16-212-clickable-citations>; See also PATENT OFFICE REMOVES CRITICAL LEADER V. FACEBOOK DISCLOSURE ITEMS by Americans For Innovation, Aug. 15, 2013 < http://americans4innovation.blogspot.com/2013/08/usptoconduct-parallels-foia.html>.

"Patent Office Removes Critical Leader v. Facebook Disclosure Items" by Americans For Innovation, Aug. 15, 2013

http://americans4innovation.blogspot.com/2013/08/uspto-conduct-parallels- foia.html>; See also Kathryn W. Siehndel, FOIA Deputy Counsel, U.S. Patent

Fidelity Contrafund 12-31-2012

FCNTX

FIGURE CONTRACTOR & 12-31-2012 FCNKX FCNKX FCNKX hold by Leader & Freebook inde

FCNTX and/or FCNKX held by Leader v. Facebook judges &

Obama administration officials:

- 1. John G. Roberts, Jr., Supreme Court
- 2. Kimberly A. Moore, Federal Circuit
- 3. **Evan J. Wallach**, Federal Circuit
- 4. Howard K. Koh, Health & Human Services
- 5. **Eric H. Holder**, Attorney General
- 6. **John J. Sullivan**, Federal Election Commission
- 7. Carmel M. Martin, Education
- 8. **Ivan K. Fong**, Homeland Security
- 9. **Alison J. Nathan**. White House
- 10. **Denis R. McDonough**, White House

Other Fidelity "dark pool" funds held by judges and Obama cabinet:

- 1> Leonard P. Stark, Dist. Crt. Del.
- 2. **Stephen G. Breyer**, Sup. Crt.
- 3. **Clarence Thomas**, Sup. Crt.
- 4> Rebecca M. Blank, Com. Sec., USPTO
- 5> Cameron F. Kerry, Com. GC, USPTO
- Timothy Geitner, Treas. Sec.
- 7. **Steven Chu**, Energ. Sec.
- 8. **David S. Kris**, Just.
- 9. **Donald M. Remy**, Army

101 Obama Cabinet Members & **11 Federal Judges** involved with *Leader v. Facebook* hold one or more Fidelity Funds. 30+ Fidelity Funds invested (via Fid. Central Fund) in Facebook pre-IPO dark pools.

Office FOIA Response re. *Leader v. Facebook*, F-13-00218, Aug. 7, 2013 http://www.scribd.com/doc/160572991/Patent-Office-FOIA-Response-re-Leader-v-Facebook-F-13-00218-Aug-7-2013; also available at https://docs.google.com/file/d/0825fG2nEsMfqSWQ5SIJkbERjN0U/edit?usp=sharing and https://www.leader.com/file/d/0825fG2nEsMfqSWQ5SIJkbERjN0U/edit?usp=sharing and https://www.leader.com/docs/Patent-Office-FOIA-Response-re-Leader-v-Facebook-F-13-00218-Aug-7-2013.pdf.

U.S. PATENT OFFICE PRESS RELEASE ANNOUNCING ITS FACEBOOK PAGE, MAY 20, 2010: "US Patent Office Page on Facebook." USPTO Press Release, May 20, 2010 < https://www.scribd.com/doc/161914552/US-Patent-Office-Page-on-Facebook-USPTO-Press-Release-May-20-2010; See also < https://docs.google.com/file/d/0B2SfG2nEsMfqa3A1YjR1OC1sM3c/edit?usp=sharing.

k. JPMorgan Chase

Notoriously known to be directing the investing activities of Morgan Stanley, T. Rowe Price, Goldman Sachs regarding all things Facebook via Chairman Jamie Dimon. Castlight Health and athenahealth Director Ann H. Lamont is married to Edward "Ned" Lamont, grandson of the founder of JPMorgan, Thomas W. Lamont. Castlight Health and athenahealth are embroiled in the Obamacare and HealthCare.gov scandal. U.S. CTO Todd Y. Park is founder of both athenahealth and Castlight Health. Park's brother, David Y. Park, is the current chief operating officer at athenahealth. Todd Y. Park has advised the Obama administration that they are clear to make the claim that HealthCare.gov technology is open source, despite the evident Leader v. Facebook frauds, among others. The Lamont's hold substantial amounts of Goldman Sachs, JPMorgan and Morgan Stanley holdings which benefited remarkably from Facebook transactions.

Ann Huntress Lamont (a.k.a. Ann H. Lamont) and Edward M. ("Ned") investments in Facebook Club Funds, invested by 2006, prepared Nov. 26, 2013 https://docs.google.com/file/d/082SfG2nEsMfqckwwdGg2Yy10NWs/edit>.

Fidelity Contrafund 12-31-2012 FCNTX Fidelity Contrafund K 12-31-2012

FCNKX

FCNTX and/or FCNKX held by Leader v. Facebook judges &

Obama administration officials:

- 1. John G. Roberts, Jr., Supreme Court
- 2. Kimberly A. Moore, Federal Circuit
- 3. **Evan J. Wallach**, Federal Circuit
- 4. **Howard K. Koh**, Health & Human Services
- 5. **Eric H. Holder**, Attorney General
- 6. John J. Sullivan, Federal Election Commission
- 7. **Carmel M. Martin**, Education
- 8. **Ivan K. Fong**, Homeland Security
- 9. **Alison J. Nathan**. White House
- 10. **Denis R. McDonough**, White House

Other Fidelity "dark pool" funds held by judges and Obama cabinet:

- 1> Leonard P. Stark, Dist. Crt. Del.
- 2. **Stephen G. Breyer**, Sup. Crt.
- 3. **Clarence Thomas**, Sup. Crt.
- 4> Rebecca M. Blank, Com. Sec., USPTO
- 5> Cameron F. Kerry, Com. GC, USPTO
- 6. **Timothy Geitner**, Treas. Sec.
- 7. Steven Chu, Energ. Sec.
- 8. **David S. Kris**, Just.
- 9. **Donald M. Remy**, Army

101 Obama Cabinet Members & 11 Federal Judges involved with Leader v. Facebook hold one or more Fidelity Funds. 30+ Fidelity Funds invested (via Fid. Central Fund) in Facebook pre-IPO dark pools.

I.	LinkedIn Corp.	Facebook director Reid Hoffman is the founder and CEO of LinkedIn. It now notoriously known that Hoffman provided business coaching and early financing to Mark Zuckerberg while he was still a student at Harvard in 2003. LinkedIn software mimics Facebook's functionality, perhaps this is no coincidence.
m.	Morgan Stanley	Facebook's underwriter and large investor, notoriously known. Morgan Stanley also received a \$13+ billion 2008 stimulus grant which was overseen by Facebook collaborator Lawrence "Larry" Summers , who had just recently received hundreds of thousands in speaking stipends from Morgan Stanley compatriots at Goldman Sachs earlier that year, among other perks. Summers counts Facebook COO Sheryl K. Sandberg as his protégé and former employee at the World Bank and U.S. Treasury .
n.	State Street Corporation	Fellow recipient with Goldman Sachs and Morgan Stanley of approximately \$33 billion (collectively) in 2008 stimulus funds overseen by Facebook collaborator Lawrence "Larry" Summers , who had just recently received hundreds of thousands in speaking stipends from Goldman earlier that year, among other perks.
0.	T. Rowe Price	Purchased a 5.2% stake in Facebook's private, pre-IPO "dark pools" stock, as notoriously disclosed in the Facebook S-1 Registration. Also heavily invested in U.S. CTO Todd Y. Park's companies athenahealth and Castlight Health , two companies closely associated with Obamacare and the current administration.
p.	Tesla Motors, Inc.	Michael G. Rhodes, Cooley Godward LLP, Facebook's litigator in Leader Technologies, Inc. v. Facebook, Inc., cv-08-862-JJF-LPS (D. Del. 2008), was appointed Chief Counsel to Tesla Motors, five months before the trial. Tesla Motors received \$465 million in energy stimulus funds at the recommendation of McBee Strategic LLC and Michael Sheehy, former National Security Adviser for House Speaker Nancy Pelosi. Zusha Elinson. "Michael Rhodes (Cooley Godward LLP, Tesla Motors)." The Recorder, www.callaw.com, Feb. 22, 2010 http://www.cooley.com/files/Rhodes.The%20Recorder.2.22.10.pdf >. See also http://www.scribd.com/doc/144432049/Zusha-Elinson-%E2%80%9CMichael-

Fidelity Contrafund 12-31-2012 Other Fidelity "dark pool" funds held by judges and Obama cabinet: **FCNTX** 1> Leonard P. Stark, Dist. Crt. Del. Fidelity Contrafund K 12-31-2012 **Stephen G. Breyer**, Sup. Crt. **Clarence Thomas**, Sup. Crt. 3. **FCNKX** 4> Rebecca M. Blank, Com. Sec., USPTO FCNTX and/or FCNKX held by Leader v. Facebook judges & 5> Cameron F. Kerry, Com. GC, USPTO Obama administration officials: John G. Roberts, Jr., Supreme Court **Timothy Geitner**. Treas. Sec. Kimberly A. Moore, Federal Circuit 2. 7. Steven Chu, Energ. Sec. 3. Evan J. Wallach, Federal Circuit **David S. Kris**, Just. Howard K. Koh, Health & Human Services **Donald M. Remy**, Army **Eric H. Holder**, Attorney General **101 Obama Cabinet Members & 11 Federal** John J. Sullivan, Federal Election Commission **Carmel M. Martin**, Education **Judges** involved with *Leader v. Facebook* **Ivan K. Fong**, Homeland Security hold one or more Fidelity Funds. 30+ **Alison J. Nathan.** White House Fidelity Funds invested (via Fid. Central 10. **Denis R. McDonough**, White House Fund) in Facebook pre-IPO dark pools. Rhodes-THE-RECORDER-Feb-22-2010-Accessed-May-29-2013>. Petition for Writ of Certiorari Leader Technologies, Inc., v. Facebook, Inc. No. 12-617, Nov. 16, 2012 http://www.scribd.com/doc/113545399/Petition-for-Writ- of-Certiorari-Leader-Technologies-Inc-v-Facebook-Inc-No-12-617-U-S-Supreme-Court-Nov-16-212-clickable-citations> Faceboook's largest investor and director, James W. Breyer, Accel Partners LLP, Wal-Mart q. was also a director at Wal-Mart and was responsible for a deep embedding of Facebook technology in the Wal-Mart site. Breyer resigned as a long time director of Wal-Mart after the **Mexican bribery scandal** was uncovered. "Vast Mexico Bribery Case Hushed Up by Wal-Mart After Top-Level Struggle -Confronted with evidence of widespread corruption in Mexico, top Wal-Mart executives focused more on damage control than on rooting out wrongdoing, an examination by The New York Times found" by David Barstow, The New York

Times, Apr. 21, 2012 http://www.nytimes.com/2012/04/22/business/at-wal-

This company is financed by principal Facebook investors and underwriters,

mart-in-mexico-a-bribe-inquiry-silenced.html?pagewanted=all& r=0>.

including T. Rowe Price and Morgan Stanley.

http://www.crunchbase.com/company/workday

Workday Inc.

r.

FIGURE CONTRACTOR 12-31-2012 FCNTX Fidelity Contrafund K 12-31-2012 FCNKX FCNKX FCNKX FCNKX FCNKX FCNKX FCNKY hold by Lordon Freshoot judger 8

FCNTX and/or FCNKX held by **Leader v. Facebook** judges & Obama administration officials:

- 1. John G. Roberts, Jr., Supreme Court
- 2. Kimberly A. Moore, Federal Circuit
- 3. **Evan J. Wallach**, Federal Circuit
- 4. **Howard K. Koh**, Health & Human Services
- 5. **Eric H. Holder**, Attorney General
- 6. **John J. Sullivan**, Federal Election Commission
- 7. **Carmel M. Martin**, Education
- 8. **Ivan K. Fong**, Homeland Security
- 9. **Alison J. Nathan**, White House
- 10. **Denis R. McDonough**, White House

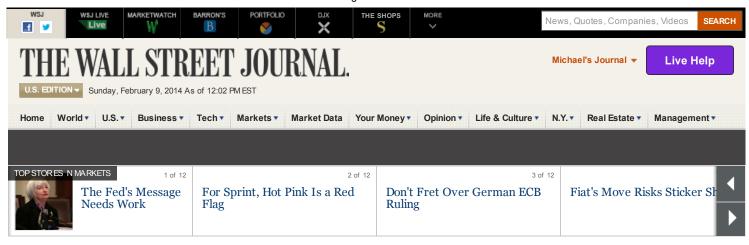
Other Fidelity "dark pool" funds held by judges and Obama cabinet:

- 1> Leonard P. Stark, Dist. Crt. Del.
- 2. **Stephen G. Breyer**, Sup. Crt.
- 3. **Clarence Thomas**, Sup. Crt.
- 4> Rebecca M. Blank, Com. Sec., USPTO
- 5> Cameron F. Kerry, Com. GC, USPTO
- 6. **Timothy Geitner**, Treas. Sec.
- 7. **Steven Chu**, Energ. Sec.
- 8. **David S. Kris**, Just.
- 9. **Donald M. Remy**, Army

101 Obama Cabinet Members & **11 Federal Judges** involved with *Leader v. Facebook* hold one or more Fidelity Funds. 30+ Fidelity Funds invested (via Fid. Central Fund) in Facebook pre-IPO dark pools.

Evidence Resources:

- 1. **Conflicts Analysis:** The most comprehensive archive of judicially recognizable source material and conflicts of interest analysis is accessible from the *Leader v. Facebook* investigative news reporting Google search tool at http://americans4innovation.blogspot.com.
- 2. **FCNTX Fidelity® Contrafund® Annual Report, December 31, 2012**, Posted March 01, 2013, Fidelity, accessed Jan. 17, 2014 < https://fundresearch.fidelity.com/mutual-funds/view-all/316071109#composition (Select "Prospectus & Reports," then select "Annual Report" tab).
- 3. FCNKX Fidelity Contrafund Class K Annual Report, December 31, 2012, Posted March 01, 2013 https://www.actionsxchangerepository.fidelity.com/ShowDocument/ComplianceEnvelope.htm
 https://example.com/showDocument/ComplianceEnvelope.htm
 https://example.com/showDocument/ComplianceEnvelope.htm
 https://example.com/showDocument/ComplianceEnvelope.htm
 https://example.com/showDocument/ComplianceEnvelope.httm
 https://example.com/showDocument/ComplianceEnvelope.httm
 https://example.com/showDocument/Compliance
- 4. FCNTX Fidelity Contrafund, FCNKX Fidelity Contrafund Class K, U.S. Securities & Exchange Commission, EDGAR, accessed Jan. 17, 2014
 http://www.sec.gov/Archives/edgar/data/24238/000079542212000136/0000795422-12-000136-index.htm CIK 0000006037 Fidelity Contrafund | Class/Contract C000016601 FCNTX | Class K Class/Contract C000064233 FCNKX.



WSJ BLOGS

Deal Journal

An up-to-the-minute take on deals and deal makers.

August 24 2012 2:18 PM

Who Else Has a Big Bet on Facebook



By TELIS DEMOS CONNECT

We <u>reported this morning about the concentration</u> of Facebook stock in the portfolio of one group of investors, several mutual funds operated by Morgan Stanley Asset Management. But that is not where the concentration of Facebook stock ends.

According to fresh data from Ipreo, which has tallied up the public filings by all investors, a relatively large chunk of Facebook stock just three months after its \$16 billion IPO in May is held by the company's 10 largest institutional investors (that excludes insiders, like CEO Mark Zuckerberg, and the early VC investors, like Accel Partners).



AFP/Getty Images

The top 10 "accounts," in banker-speak,

represent about 50% of Facebook's institutional ownership, according to Ipreo, the capital markets data firm. That tops the 42% concentration for the top 10 institutions for all second quarter tech IPOs three months after they went public. Across more comparable \$1 billion-plus IPOs since 2010, the concentration is even lighter: The top 10 institutional accounts held 32% of those companies' shares.

This data, keep in mind, does not tell us who bought the IPO. That's a closely guarded secret held by the lead underwriters. These figures are based on public disclosures as of June 30. They are at best a proxy for how the IPO was actually distributed.

So who are the biggest betters — by total number of shares, not necessarily by weighting within the fund – on Facebook? Morgan Stanley Asset Management is only the fifth largest holder by that measure, according to lpreo. Above them are Goldman Sachs Asset Management, Baillie Gifford & Company, Fidelity Investments, and T. Rowe Price Group Inc. Rounding out the top 10 are BlackRock Inc., Sands Capital

Dear Reader,

Search Deal Journal

Thanks for reading Deal Journal. We would like to direct you to MoneyBeat, he Wall Street Journal's brand new global blog. MoneyBeat unites MarketBeat, The Source, Overheard and all he Deal Journal blogs, bringing together all the market, M&A, IPO and hedge-fund news from those blogs into a 24-hour hub for finance news. Check it out and let us know what you hink at moneyblog@wsj.com.

SEARCH

Management LLC, Jennison Associates LLC, The Vanguard Group Inc. and Capital Research Global Advisors Inc.

Some of those investors were big pre-IPO holders. Goldman Sachs famously marketed a fund with pre-IPO Facebook stock to international investors, which accounts for a big chunk of its holdings. T. Rowe Price and Fidelity also bought in before the IPO. The point here is that they all may still be sitting on Facebook stock gains, depending on when exactly they got into the stock.

Others, however, appear to have gotten in primarily via the IPO, or after it began trading. That includes Baillie Gifford, an Edinburgh-based fund management giant that manages assets of £76.0 billion (\$120 billion). They are a sub-advisor to some large fund management families, like Vanguard, but also manage money on behalf of giant pension funds such as the California Public Employees' Retirement System (CALPERS), the New York City Police Pension Fund and the Korea National Pension Service, according to their website. The firm did not return requests for an interview.

Some of the big investors are also there just because they have to be. BlackRock and Vanguard operate many index funds that may have bought Facebook stock solely because it likely will be a member someday of indexes such as the S&P 500 and Nasdaq 100, and is already in indexes such as the Russell 1000.

What speaks loudly are the absences of firms that are typically very big holders of recently IPO'd companies. Citadel Advisors, which bought 17 other second-quarter IPOs according to Ipreo, owned just 167,164 Facebook shares at the end of June. Wellington Management Company LLP and Lord Abbett & Company LLC, which bought 11 second quarter IPOs, both held fewer than 1m shares. For context, Baillie Gifford reported holding 19 million shares.

RANK	NAME	AUM	JUNE 30
1	Goldman Sachs Asset Management, L.P. (U.S.)	82,329.1	36,634,486.0
2	Baillie Gifford & Company	60,809.1	19,380,440.0
3	Fidelity Management & Research Company	544,656.5	18,774,915.0
4	T. Rowe Price Associates, Inc.	338,744.6	18,663,997.0
5	Morgan Stanley Investment Management, Inc. (U.S.) 54,113.2	54,113.2	16,362,788.0
6	BlackRock Fund Advisors	768,143.8	11,690,656.0
7	Sands Capital Management, LLC	22,157.4	11,649,292.0
8	Jennison Associates, LLC	80,316.4	9,691,825.0
9	The Vanguard Group, Inc.	908,526.5	9,582,480.0
10	Capital Research Global Investors (U.S.)	366,059.2	8,273,200.0

Next » « Previous Private Equity, Others, Eye Cytec Industries's Morgan Stanley Really Likes Facebook Coating Resins Business

DEAL JOURNAL HOME PAGE *









ED SHADES AS OF

About Deal Journal



Deal Journal is an up-to- he-minute take on the deals and deal makers that shape the landscape of Wall Street, including mergers and acquisitions, capital-raising, private equity and bankruptcy. In short, wherever money changes hands. Deal Journal is updated throughout each trading day

with exclusive commentary, analysis, data, news flashes and profiles. The Wall Street Journal's David Benoit is the lead writer, with contribu ions from other Journal reporters and editors. Send news items, comments and questions to deals@wsj.com.



Deal Journal on Twitter

Deal Journal on Facebook



APRIL 15, 2011, 12:34 PM

T. Rowe Price Discloses \$190 Million Stake in Facebook

By EVELYN M. RUSLI

T. Rowe Price has made several recent investments in social media companies, including Facebook and Zynga, according to recent filings.

The value of its Facebook investments, made through various funds, totals \$190.5 million (as of the end of March), according to calculations made by DealBook from data on T. Rowe's Web site. T. Rowe Price confirmed the value to DealBook.

Although the firm did not disclose exactly how much it paid for its shares, the current value is close to the initial investment since the stakes were purchased in March. T. Rowe Price's funds also had investments in Zynga worth \$71.8 million and in Groupon worth \$86.8 million.

Although the holdings represent a small fraction of T.Rowe's investments — the firm has some \$482 billion in assets under management — T.Rowe has become increasingly aggressive in the social media and larger technology sectors. In 2009, T. Rowe participated in a \$100 million round for Twitter, with Insight Venture Partners, Benchmark Capital and Morgan Stanley. Since then, the firm has courted several fast-growing social-centric start-ups.

According to data on its site, T. Rowe's investments in social Internet companies are worth more than half a billion dollars, spread across more than a dozen funds. Still, no individual holdings represents more than 1 percent of any fund.

The firm's investment in Ning is worth about \$10 million, its stake in Angie's List is valued at \$35 million, its stake in YouKu.com is valued at \$114 million, and the 2009 investment in Twitter is now worth nearly \$67 million, according to data on its site.



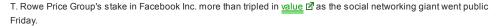
RAVENS BUSINESS **ENTERTAINMENT** HEALTH OPINION MARKETPLACE **SERVICES** HOME **NEWS** LOCAL **SPORTS** LIFE

Home → Collections → Investment



T. Rowe Price sees Facebook investment more than triple in a year

May 18, 2012 | By Gus G. Sentementes, The Baltimore Sun



At the close of the market Friday, T. Rowe's investment 🗹 in Facebook was valued at \$695.8 million. The Baltimorebased mutual fund company invested \$190.5 million in Facebook last spring.

Top 10 Stocks for 2014

www.streetauthority.com

These 10 stocks are set to crush the S&P 500 in the coming year.

Now

www.topstockanalysts.com

This tiny firm could skyrocket if Apple unveils iCash. Details here.

Alert: Buy This Stock | 3 Credit Scores (Free)



g+1

freescore360.com

View your latest Credit Scores from All 3 bureaus in 60 seconds for \$0!

Recommend

0

7Tweet

Shares of Facebook of finished trading at \$38.23 — just 23 cents above the initial public offering price set by the company and its underwriters.

T. Rowe holds 18.2 million Facebook shares, which are spread across 80 mutual funds and accounts of controlled by the investment company, according to Facebook's IPO registration statement filed earlier this year.

Last year, T. Rowe made broad investments in Internet and social media media social media <a href="mailto:socia millions to buy stakes in Facebook, Twitter, Groupon, Zynga, Ning and Angie's List.

Facebook raised \$16 billion in its sale of more than 421 million shares.

gus.sentementes@baltsun.com

twitter.com/gussent

• Text BUSINESS to 70701 to get Baltimore Sun Business text alerts

How Does an Annuity Work



Get A Clear Explanation Download Annuity Insights Now

Related Articles

Facebook files to go public

February 1, 2012

T. Rowe Price managers met with Facebook execs Tuesday

May 9, 2012

Investing in social media companies can offer high reward...

January 16, 2011

Egg on Face(book)

May 29, 2012

Investor distrust likely to rise after Facebook IPO debacle

June 4, 2012

Find More Stories About

Investment

Featured Articles



An inside look at Baltimore party boat culture

Source: The Wall Street Journal Online

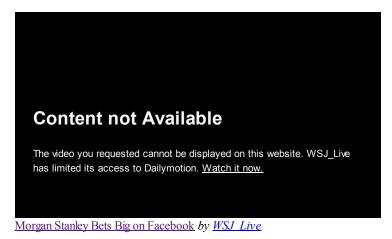
THE WALL STREET JOURNAL. ■ MARKETS

MARKETS

Morgan Stanley Funds in Big Facebook Bet

By Aaron Lucchetti and Telis Demos Updated Aug. 24, 2012 11:57 a.m. ET

U.S. mutual funds run by Morgan Stanley, MS -0.12% the lead underwriter in Facebook Inc. FB \$16 billion initial public offering, have disproportionately high investments in the social-media company, leaving fund shareholders exposed to the stock's big drop since its May 18 IPO.



New data show that eight of the top nine U.S. mutual funds with Facebook shares as a percentage of total assets are run by Morgan Stanley's asset-management arm, according to fund tracker Morningstar Inc.

Morgan Stanley had a crucial role in lining up orders for Facebook as the social-media company prepared to go public. It helped advise Facebook executives to increase the size and price of the IPO, despite warnings the company was making about its profit outlook. The New York securities firm, which declined to comment, took in \$200 million in underwriting fees and trading profits,

according to regulatory filings and people involved in the deal.

The Morgan Stanley funds that have Facebook shares got many of them before the IPO at prices well below the \$38 offering price.

That means that fund shareholders may still have paper gains on their Facebook purchases, depending on when the fund bought their original stake. It also means the funds have been unable to sell any of their pre-IPO holdings.

The company's mutual funds have made large bets on other big-name technology companies in recent years, including bets on Apple Inc., AAPL +1.48% Amazon.com Inc.AMZN -1.06% and LinkedIn Corp. LNKD +0.14% whose values have all surged this year.

The Funds That Own Facebook

Hundreds of mutual funds have stakes in the social media company. See a list and sort by percentage of fund assets devoted to Facebook, and by absolute and relative performance.

Click here for an Excel file containing all four sections of the table below: GoogleDocs | XLS file

August 24, 2012

The Funds That Own Facebook

Hundreds of mutual funds have stakes in the social media company. Click column headers to sort by percentage of fund assets devoted to Facebook and by absolute relative performance.

<< first < prev 1 2 (#) 3 (#) 4 (#) next > (#) last >> (#)

2014		Morgan Stanl	ey Funds in Big Fa	cebook Bet - `	THE WALL STRE	ET JOURNA	.L, Aug. 24, 2012 11	:57 a.m. ET	
Fund Name (yui- dt0-href-col 0)	Ticker (yui- dt0- href- col 1)	Total Facebook Weight (yui-dt0- href- col 2)	Total Investment as of portfolio date (yui-dt0- href-col 3)	July 2012 Return (yui-dt0- href- col 4)	July % rank against similar funds (yui-dt0-href- col 5)	Year-to- date Return (yui-dt0- href- col 6)	Year-to-date % rank against like funds (yui- dt0-href- col 7)	One- year return (yui-dt0- href- col 8)	One-year % rank against like funds (yui dt0-href- col 9)
Morgan Stanley Inst Focus Growth I	MSAGX	7.77%	\$28,777,414	-2.98%	98%	9.64%	90%	8 33%	99%
Morgan Stanley Focus Growth B	AMOBX	7.72%	\$1,586,239,713	-3.08%	98%	8.63%	94%	7 06%	99%
Morgan Stanley Inst Opportunity H	MEGHX	7.39%	\$244,919,024	-3.91%	99%	6.71%	98%	10.10%	98%
Morgan Stanley Inst Advantage H	MAPHX	6.71%	\$12,159,351	-1.57%	96%	11 96%	71%	21.88%	77%
Morgan Stanley Institutional Growth	MSEQX	6.63%	\$847,917,689	-2.33%	97%	11 34%	78%	12.88%	97%
Transamerica Capital Growth A	IALAX	6.58%	\$746,167,025	-2.39%	98%	10 35%	85%	11.62%	97%
Morgan Stanley Multi Cap Grow th B	CPOBX	6.42%	\$313,515,817	-2.33%	97%	7.93%	96%	8 32%	99%
Morgan Stanley Inst Global Opportunity I	MGGIX	6.42%	\$15,221,935	-3.96%	98%	4.98%	93%	3.77%	93%
Morgan Stanley Inst Glbl Advantage I	MIGIX	5.19%	\$2,513,921	-0.36%	86%	13 94%	10%	19.13%	9%
Turner Concentrated Gr	TTOPX	5.00%	\$35,255,772	-4.20%	99%	9.28%	92%	14.60%	96%
Morgan Stanley Inst Glbl Discovery I	MLDIX	4.79%	\$5,032,255	-1.53%	93%	11 60%	29%	15.92%	31%
Goldman Sachs Technology Tollkeeper A	GITAX	2.85%	\$358,167,660	-2.66%	92%	17 63%	26%	28.63%	29%
Turner Global Opportunities Instl	TGLBX	2.32%	\$1,420,185	-1.11%	91%	9.89%	52%	16.77%	23%
Chesapeake Core Grow th	CHCGX	2.23%	\$31,550,392	0.20%	66%	16 83%	12%	28.85%	19%
Chesapeake Growth Instl	CHESX	2.15%	\$10,660,814	-1.39%	70%	15 84%	2%	23.82%	46%
Saratoga Large Capitalization Growth I	SLCGX	1.73%	\$20,539,302	0.63%	46%	12.43%	65%	26.38%	40%
Lord Abbett Grow th Leaders A	LGLAX	1.67%	\$23,284,142	-0.78%	90%	10 58%	84%	22.02%	76%
Tocqueville Opportunity	TOPPX	1.61%	\$68,606,152	-2.15%	77%	12.18%	25%	25.75%	45%
Goldman Sachs Concentrated Grow th A	GCGAX	1.60%	\$176,037,973	1.77%	7%	17 33%	9%	28.74%	20%
American Independence Large Cap Growth I	A FLX	1.59%	\$5,723,812	-3.24%	99%	1.67%	99%	10.15%	98%
Eagle Capital Appreciation A	HRCPX	1.58%	\$312,936,069	1.75%	8%	17 64%	7%	27.76%	26%
Loomis Sayles Growth Y	LSGRX	1.58%	\$137,102,956	1.09%	27%	13 02%	59%	26.08%	42%
Sands Capital Global Growth Inst	SCMGX	1.55%	\$26,411,222	-0.16%	84%	12 51%	18%	18.99%	10%
Firsthand Technology Opportunities	TEFQX	1.52%	\$83,809,180	2.91%	1%	17.78%	24%	15.43%	93%
Touchstone Sands Capital Select Grow th Z	PTSGX	1.51%	\$2,650,677,414	0.34%	61%	20 80%	3%	34.98%	2%
Touchstone Sands Capital Inst Gr	CISGX	1.50%	\$1,879,329,652	0.36%	60%	21.45%	2%	35.72%	2%
Turner Large Growth Institutional	TTMEX	1.36%	\$254,252,990	-0.57%	86%	11.79%	73%	21.25%	80%
Columbia Global Extended Alpha A	RTAAX	1.36%	\$18,990,332	1.43%	34%	8.50%	73%	13.66%	59%
Invesco Leisure Investor	FLISX	1.25%	\$362,284,050	-2.50%	83%	18 34%	12%	29.20%	79%
Invesco Technology Sector B	FOBX	1.19%	\$103,441,217	-1.45%	81%	12 59%	67%	28.04%	34%
AllianceBern Global Thematic Gr A	ALTFX	1.17%	\$830,246,855	-3.98%	99%	5.56%	91%	-0.55%	95%
Invesco Technology	FTCHX	1.17%	\$709 896 602	-1.29%	71%	12 27%	69%	25.97%	44%

/2014		worgan Star	liey runus in big ra	cebook bet -	I II E WALL S	IKEET JOOKINA	AL, Aug. 24, 201	2 11.5/ a.III. ⊑1	
Investor	. 5.5.	~	Ψ 00,000,00=	,	,,,		55,0		, ,
Artisan Global Opportunities Inv	ARTRX	1.15%	\$238,682,629	2.30%	12%	22.11%	1%	26.59%	1%
Baron Global Advantage Institutional	BGAIX	1.11%	\$2,313,424	-1.64%	94%	N/A	N/A	N/A	N/A
PL Large-Cap Grow th P	N/A	1.08%	\$125,638,896	-0.21%	80%	16.11%	19%	27.24%	31%
Invesco Van Kampen American Franchise A	VAFAX	1.04%	\$5,607,536,462	-0.25%	81%	12 63%	62%	19.20%	89%
Invesco Constellation A	CSTGX	1.04%	\$2,462,252,859	-0.22%	80%	11 61%	75%	17.55%	93%
Invesco Van Kampen Mid Cap Gr A	VGRAX	1.04%	\$1,891,989,133	-1.72%	78%	8.66%	75%	19.77%	74%
Invesco Dynamics Inv	FIDYX	1.02%	\$821,481,822	-1.76%	80%	9.18%	70%	21.21%	68%
T. Row e Price Global Stock	PRGSX	1.00%	\$513,696,057	0.12%	78%	9.77%	54%	11.82%	68%
JHancock US Global Leaders Gr A	USGLX	0.99%	\$570,665,220	0.38%	59%	16 58%	14%	33.99%	3%
T. Row e Price Media & Telecommunications	PRMTX	0.97%	\$2,176,042,473	1.34%	75%	20 59%	12%	28.47%	12%
Hodges Pure Contrarian Retl	HDPCX	0.95%	\$6,538,442	-0.27%	28%	19 01%	2%	20.88%	77%
T. Row e Price Science & Tech	PRSCX	0.93%	\$2,691,539,999	-3.08%	96%	7.42%	93%	15.44%	92%
VALIC Company I Science & Technology	VCSTX	0.93%	\$239,494,861	-0.85%	51%	13 67%	58%	21.83%	64%
Hartford Growth Opportunities B	HGOBX	0.91%	\$1,878,737,839	0.00%	74%	20 86%	3%	25.27%	48%
Oppenheimer Main Street A	MSIGX	0.90%	\$5,199,383,488	2.20%	7%	14.49%	16%	30.19%	6%
Hartford Growth Opportunities HLS A	HAGOX	0.89%	\$1,068,479,670	0.14%	69%	21 83%	2%	26.91%	35%
MassMutual Premier	MSSAX	0.87%	\$150 288 656	2 21%	7%	14 20%	18%	20 78%	7%

Still, the Morgan Stanley funds' large stakes raise questions about whether the firm's role as lead underwriter influenced decisions.

A large investment bank that simultaneously buys and sells shares in any company "is in this conflicted position," said Frank Partnoy, a law professor at the University of San Diego who worked for Morgan Stanley in the 1990s. "This time it didn't work out."

The funds span the \$1.6 billion Focus Growth fund to the \$2.5 million Institutional Global Advantage fund.

Morgan Stanley's funds don't appear to have violated Securities and Exchange Commission rules limiting investments in offerings underwritten by an affiliate. SEC rules allow bank-affiliated mutual funds to participate in offerings in which the bank's investment bankers are advising the company, as long as the fund managers don't buy more than 25% of the deal and they buy the shares from a different bank.

The concentration of Morgan Stanley's funds stands out when compared with funds operated by other large institutional holders of Facebook stock.

Morgan Stanley Focus Growth Portfolio had 5.7% of its assets in Facebook shares as of July 31, according to Morgan Stanley's website, while Morgan Stanley Institutional Opportunity Portfolio had 5.5% and Morgan Stanley Institutional Growth Portfolio had 4.8%. Others among the eight Morgan Stanley mutual funds range between 3.6% and 4.6%. Those proportions ranged between 5% and 7.8% on June 30, according to the most recent Morningstar data that included other fund families.

"It's surprising that so many Morgan Stanley affiliated funds out of the thousands of mutual funds show up as having

extremely big weights," said Jay Ritter, a professor of finance at the University Florida.

Morgan Stanley isn't the largest institutional holder of Facebook.

Larger holders by dollar value include Fidelity Investments, <u>T. Rowe Price Group</u>Inc. TROW -0.79% and Goldman Sachs Asset Management, a unit of underwriter <u>Goldman Sachs Group</u> Inc. GS -0.24% Goldman also owned Facebook shares before its IPO

Goldman's most concentrated mutual fund position in Facebook was the Technology Tollkeeper fund, with Facebook making up 2.85% of its portfolio as of the end of June.

No mutual funds operated by Fidelity or T. Rowe Price, two other large institutional holders, publicly reported holding more than 1% of their portfolios in Facebook through June.

Many of the Morgan Stanley funds are sold to institutions only, and require a \$5 million minimum investment.

Morgan Stanley Multicap Growth Fund—one fund open to retail investors, including Morgan Stanley Smith Barney brokers—had a stake in Facebook as early as November 2010, when Facebook shares were valued at about \$13. They closed Thursday at \$19.44, down 49% since the IPO.

In June, a commentary on Morgan Stanley's fund website noted that Facebook and other technology stocks were "the leading detractor in the portfolio this quarter," attributing the decline in Facebook shares "to post-IPO volatility."

Under SEC rules, mutual fund managers also are bound by fiduciary duties to look out for their investors' interests over their own.

Read More

- Deal Journal: Who Else Has a Big Bet on Facebook?
- Nasdaq's Facebook Plan Under Fire

There's no sign that fund managers at Morgan Stanley bought Facebook shares because of the firm's underwriting relationship with Facebook, or to help curry favor with Facebook executives who chose Morgan Stanley for a key underwriting assignment in the spring IPO.

Mr. Ritter cited "psychological factors" as a possible explanation for the large investments, driven by the fact that many of the funds owned a big chunk of Facebook shares before the company sold shares to the public.

"There's a tendency to fall in love with what you've got rather than stepping back," said Mr. Ritter. Many Morgan Stanley funds added to their pre-public stakes during the month of the IPO—a sign, he said, that "they were drinking the Kool-Aid and became true believers."

Morgan Stanley has streamlined its mutual fund business under Gregory Fleming, who runs both the firm's asset management and wealth management units. Morgan Stanley's asset management at the end of June managed \$311 billion and produced \$456 million in revenues.

Morgan Stanley funds with the strongest liking for Facebook are overseen by Dennis Lynch, the firm's head of growth investing. A Morgan Stanley spokesman declined to comment on behalf of Mr. Lynch.

Write to Aaron Lucchetti at aaron.lucchetti@wsj.com and Telis Demos at Telis.Demos@wsj.com

Source: The Wall Street Journal Online



Business

Fidelity Invests \$74 Million in Facebook & \$82 Million in Zynga

<u>Gregory Gomer</u> Jun 2nd 2011 at 2:31 pm <u>Facebook</u>, <u>Zynga</u>, <u>Fidelity</u>



According to the <u>Boston Globe this morning</u>, Fidelity Investments made a few large investments in social media during the first quarter of this year. It is reported that William Danoff, the manager of Fidelity's Contrafund - it's biggest and very popular fund - has invested \$74 million in Facebook Class B common shares and \$82 million in Zynga

+1

convertible preferred stock. Danoff has managed the \$80 billion Fidelity Contrafund since September 1990.

In the <u>article</u>, "Vincent Loporchio, a spokesman for Fidelity, said more than 30 of its funds held Facebook shares as of April 30. No fund had more than 0.15 percent of its assets invested in Facebook, said Loporchio, who declined to comment further."

This is certainly no surprise as large funds have been dying to get their hands on the red hot shares of these social media companies, but it does mark a scary trend.

These secondary markets are not regulated at all by the SEC, and most funds have avoided these privately traded stocks for years. These markets can be extremely volatile and guess what is going to the be first to crash, once this said "bubble" we are in either pops or deflates?

I certainly like this move, historically these markets have proven to be extremely valuable leading up to the company's IPO's but again can be very risky. The fund also has a \$5.3 billion stake in Apple Inc. and \$3.8 billion in Google Inc.

Having that said, being a Fidelity alum I have money in the Contrafund and dig the investment.

Related Posts



Fidelity Demands Resolution to Nasdaq Trading Glitch

Sam Dwyer

Cloudant Raises \$12 Million Series B for Database-as-a-Service

Walter Frick

Bloomberg

Fidelity's Danoff Bets on Facebook, Zynga

By Miles Weiss - Jun 1, 2011

William Danoff, the manager of Fidelity Investment's largest stock fund, established a toehold in the social-networking industry during the first quarter by acquiring shares of <u>Facebook</u> Inc. and Zynga Inc.

Danoff's Fidelity Contrafund invested \$74 million in Facebook Class B common shares and \$82 million in Zynga convertible preferred stock, according to a quarterly report the fund filed yesterday with the U.S. Securities and Exchange Commission. Danoff, 50, has managed the \$80 billion Fidelity Contrafund since September 1990.

Fidelity and rivals T. Rowe Price Group Inc. and Capital Group Cos. are snapping up stakes in social-networking companies before they go public, after the mutual-fund industry avoided privately traded stocks for years. Boston-based Fidelity and Baltimore's T. Rowe Price may recognize an opportunity as a growing percentage of clients access their fund holdings through Facebook, said <u>Geoff Bobroff</u>, a fund consultant in <u>East Greenwich</u>, <u>Rhode Island</u>.

"We are seeing more of these fund companies embrace and adopt social media as something they are providing to their shareholders," Bobroff said today in an interview. "It's somewhat logical they would think there is value."

<u>Vincent Loporchio</u>, a spokesman for Fidelity, said more than 30 of its funds held Facebook shares as of April 30. No fund had more than 0.15 percent of its assets invested in Facebook, according to Loporchio, who declined to comment further.

T. Rowe, American

T. Rowe Price reported in April that 19 of its mutual funds invested at least \$191 million during the first quarter in Facebook, the <u>Palo Alto</u>, California-based owner of the world's most popular social-networking website. American Funds Growth Fund of America, a \$168 billion stock fund overseen by Los Angeles-based Capital Group, invested \$66.5 million on Feb. 18 in Zynga, the largest maker of games on Facebook, according to an April 29 filing.

Fidelity Contrafund (FCNTX) averaged annual gains of 7 percent over the past 10 years to beat 99

percent of its large-capitalization growth stock peers, according to Chicago-based research firm Morningstar Inc.

Danoff's fund aims to invest in stocks whose value hasn't been fully recognized by the public. At the end of last year, it had about 33 percent of net assets in information technology shares, including a \$5.3 billion stake in Apple Inc. (AAPL) and \$3.8 billion in Google Inc.

The fund acquired 2.97 million Facebook shares during the first quarter for about \$25 each, the same price T. Rowe Price reported paying, according to yesterday's filing. Facebook in January said it had raised \$1.5 billion from investors led by <u>Goldman Sachs Group Inc. (GS)</u>, placing a \$50 billion valuation on the closely held business at the time.

Convertible Preferred Shares

Fidelity Contrafund also bought its Zynga convertible preferred stock on Feb. 18, according to yesterday's filing. Zynga held talks in February with T. Rowe Price and Fidelity about selling shares at a price that implied the company's market value was close to \$10 billion, two people familiar with the situation said at the time.

Facebook and Zynga last year laid the groundwork for initial public offerings by imposing fees on employees who sell their shares. Zynga may file for an IPO by the end of June, a person familiar with the plans said last week.

To contact the reporter on this story: Miles Weiss in Washington at mweiss@bloomberg.net

To contact the editor responsible for this story: Christian Baumgaertel at cbaumgaertel@bloomberg.net

®2014 BLOOMBERG L.P. ALL RIGHTS RESERVED.